MCS 30

Metal Switch Short Stroke Ring Illuminated



Description

- Momentary switch available in version ring Illumination and Lettering
- Assembly by mounting with nut
- Flexible wire connection

Unique Selling Proposition

- Flat front design metal made
- Switching voltage 48 VDC, switching current 125 mA
- With multicolor ring illumination

Technical Data

Electrical Data	
Supply Voltage	LED operating data are listed in sepa- rate table
Supply Voltage Ring Illumina- tion	24 VDC, Multicolor: 5 - 28 VDC
Switching Voltage	min. 4 VDC , max. 48 VDC
Switching Current	max. 125 mA
Rated Switching Capacity	1.2 W
Lifetime	1 million actuations at Rated Switching
	Capacity
Contact Resistance	< 50 mΩ, < 150 mΩ
Insulation Resistance	> 100 MΩ
Duration of Bounce	< 5 ms
Insulation Resistance	> 100 MΩ

See below: Approvals and Compliances

Characteristics

- Housing material: aluminum or stainless steel, actuator material types: zinc die-cast or stainless steel
- for use in harsh environments (see technical data)

Weblinks

html-datasheet, General Product Information, CAD-Drawings, Product News, Detailed request for product, Microsite

Mechanical Data	
Actuating Force	3.7 N
Actuating Travel	0.4 mm,
Lifetime	1 million actuations
Shock Protection	IK 05 ,
Climatical Data	
Operating Temperature	-20 to +60°C
Storage Temperature	-20 to +60 °C
IP-Protection	IP 65 Front Side Contact Area, IP 40 Front Side mechanical, IP 67 Illumi- nation
Salt Spray Test (acc. to DIN 50021-SS)	24 h / 48 h / 96 h Residence Time
Material	
Contact Material	Ag
Housings	Aluminium anodized
Finger Guide	Zinc Die Casting Nickel Plated
Actuator unlettered	Zinc Die Casting Nickel Plated
Actuator lettered	Stainless Steel

Approvals and Compliances

Detailed information on product approvals, code requirements, usage instructions and detailed test conditions can be looked up in Details about Approvals

Application standards

Application standards where the product can be used

Organization	Design	Standard	Description
IEC.	Designed for applications acc.	IEC/UL 60950	IEC 60950-1 includes the basic requirements for the safety of information technologyequipment.

MCS 30

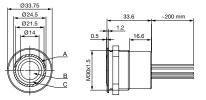
Compliances

The product complies with following Guide Lines

	0		
Identification	Details	Initiator	Description
ROHS	RoHS	SCHURTER AG	EU Directive RoHS 2011/65/EU
REACH	REACH	SCHURTER AG	On 1 June 2007, Regulation (EC) No 1907/2006 on the Registration, Evaluation, Authorization and Restriction of Chemicals 1 (abbreviated as "REACH") entered into force.

Dimension [mm]

MCS 30 RI



Legend:

A = Illumination Area

B = Actuating Area

C = Finger Guide

Lettering:

- optional with/without lettering
- location of the wires to the location of the lettering is not defined

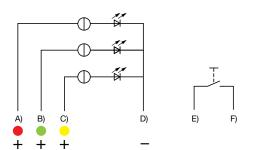
Dimension

Front Panel Drilling MCS 30 RI



Diagrams

MCS 30 RI RGY



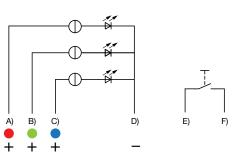
A) Cable (color of the LED), Supply voltage B) Cable (color of the LED), Supply voltage

C) Cable (color of the LED), Supply voltage

D) Cable (black), Common mass

E) Cable (white), Input and output MCS switch F) Cable (white), Input and output MCS switch

MCS 30 RI Multicolor



A) Cable (color of the LED), Supply voltage B) Cable (color of the LED), Supply voltage

C) Cable (color of the LED), Supply voltage

D) Cable (black), Common mass

E) Cable (white), Input and output MCS switch

F) Cable (white), Input and output MCS switch

Lettering

The last three digits in the order number define the lettering:	
000	No Lettering
001-074	Standard Lettering
101-	Customized Lettering

Lettering Colour of Laser Lettering

Material	Lettering Colour	
Stainless Steel	black	Filled letters

Illumination options for RGY

Lighting type	Active terminal A)	Active terminal B)	Active terminal C)	Resulting Color
Multicolor Singlecolor	А			Red 🔴
Multicolor Singlecolor		В		Green 🔴
Multicolor Singlecolor			С	Yellow 😑

Illumination options for Multicolor

Lighting type	Active terminal A)	Active terminal B)	Active terminal C)	Resulting Color
Multicolor Singlecolor	А			Red 🔴
Multicolor Singlecolor		В		Green 🔴
Multicolor Singlecolor			С	Blue 🔵
Multicolor RGB Additive 2	А	В		Yellow 😑
Multicolor RGB Additive 2	А		С	Magenta 🔴
Multicolor RGB Additive 2		В	С	Cyan 🔵
Multicolor RGB Additive 3	А	В	С	White 🔿

MCS 30

Order Index Lettering

Laser Marking			
001 = A	021 = U	041 = ÷	061 = EIN
002 = B	022 = V	042 = *	062 = AUS
003 = C	023 = W	043 = =	063 = AUF
004 = D	024 = X	044 = #	064 = AB
005 = E	025 = Y	045 = ↔	065 = ON
006 = F	026 = Z	046 = ≎	066 = OFF
007 = G	027 = 0	047 = →	067 = UP
008 = H	028 = 1	048 = ←	068 = DOWN
009 = I	029 = 2	049 = ↓	069 = HIGH
010 = J	030 = 3	050 = ↑	070 = LOW
011 = K	031 = 4	051 = %	071 = ON/OFF
012 = L	032 = 5	052 = √	072 = START
013 = M	033 = 6	053 = CTRL	073 = RESET
014 = N	034 = 7	054 = RETURN	074 = 🕛
015 = O	035 = 8	055 = SHIFT	075 = 🔆
016 = P	036 = 9	056 = LOCK	076 = 🗘
017 = Q	037 = +	057 = STOP	077 = ①
018 = R	038 = -	058 = ENTER	
019 = S	039 = .	059 = BACK	
020 = T	040 = x	060 = LINE	

All Variants

Housing Material	Finger guide Material	Actuator Material	Lettering	Illumination, LED	Config. Code	Bestellnummer	
Aluminum	Zinc Dieca- sting	Zinc Diecasting	lettering not possible	Ring Illumination, red, 24 VDC	MCS 30 RI	1241.6400	
Aluminum	Zinc Dieca- sting	Zinc Diecasting	lettering not possible	Ring Illumination, green, 24 VDC	MCS 30 RI	1241.6401	
Aluminum	Zinc Dieca- sting	Zinc Diecasting	lettering not possible	Ring Illumination, yellow, 24 VDC	MCS 30 RI	1241.6402	
Aluminum	Zinc Dieca- sting	Zinc Diecasting	lettering not possible	Ring Illumination, red / green, 24 VDC	MCS 30 RI	1241.6403	
Aluminum	Zinc Dieca- sting	Zinc Diecasting	lettering not possible	Ring Illumination, blue, 24 VDC	MCS 30 RI	1241.6404	
Aluminum	Zinc Dieca- sting	Stainless Steel	lettering possible	Ring Illumination, red, 24 VDC	MCS 30 RI	1241.6405	
Aluminum	Zinc Dieca- sting	Stainless Steel	lettering possible	Ring Illumination, green, 24 VDC	MCS 30 RI	1241.6406	
Aluminum	Zinc Dieca- sting	Stainless Steel	lettering possible	Ring Illumination, yellow, 24 VDC	MCS 30 RI	1241.6407	
Aluminum	Zinc Dieca- sting	Stainless Steel	lettering possible	Ring Illumination, red / green, 24 VDC	MCS 30 RI	1241.6408	
Aluminum	Zinc Dieca- sting	Zinc Diecasting	lettering not possible	Ring Illumination, white, 24 VDC	MCS 30 RI	1241.6437	
Aluminum	Zinc Dieca- sting	Zinc Diecasting	lettering not possible	Ring Illumination, multicolor, 5 - 28 VDC	MCS 30 RI	1241.6454	
Aluminum	Zinc Dieca- sting	Zinc Diecasting	lettering not possible	Ring Illumination, RGY, 5 - 28 VDC	MCS 30 RI	1241.6455	
Stainless Steel	Stainless Steel	Stainless Steel	lettering possible	Ring Illumination, multicolor, 5 - 28 VDC	MCS 30 RI	1241.6456	

The MCS 30 switch versions "Lettering possible" can be lettered according to the lettering indices.

The contact material is silver

Terminal: wire 200 mm

Nut with gasket are enclosed in the box.

Most Popular.

Availability for all products can be searched real-time:https://www.schurter.com/en/Stock-Check/Stock-Check-SCHURTER

Packaging unit 20 in cardboard box packed in air cushion bag



Actuating elements in ESD safe packaging
Screw nuts and sealing rings in a bag (enclosed in the box)