# DC COMPONENTS CO., LTD.

## **RECTIFIER SPECIALISTS**

1N5391 THRU 1N5399

## TECHNICAL SPECIFICATIONS OF GENERAL PURPOSE SILICON RECTIFIER

VOLTAGE RANGE - 50 to 1000 Volts

#### **FEATURES**

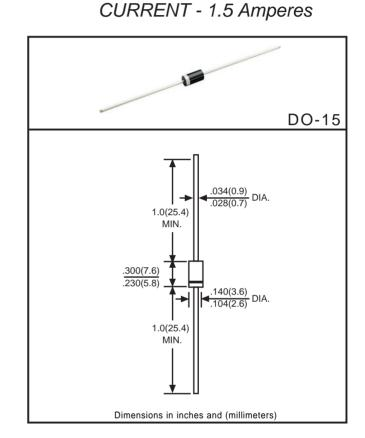
- \* Low cost
- \* Low leakage
- \* Low forward voltage drop
- \* High current capability

#### **MECHANICAL DATA**

- \* Case: Molded plastic
- \* Epoxy: UL 94V-0 rated flame retardant
- \* Lead: MIL-STD-202E, Method 208 guaranteed
- \* Polarity: Color band denotes cathode end
- \* Mounting position: Any
- \* Weight: 0.33 gram approx.

#### MAXIMUM RATINGS AND ELECTRICAL CHARACTERISTICS

Ratings at 25°C ambient temperature unless otherwise specified. Single phase, half wave, 60Hz, resistive or inductive load. For capacitive load, derate current by 20%.

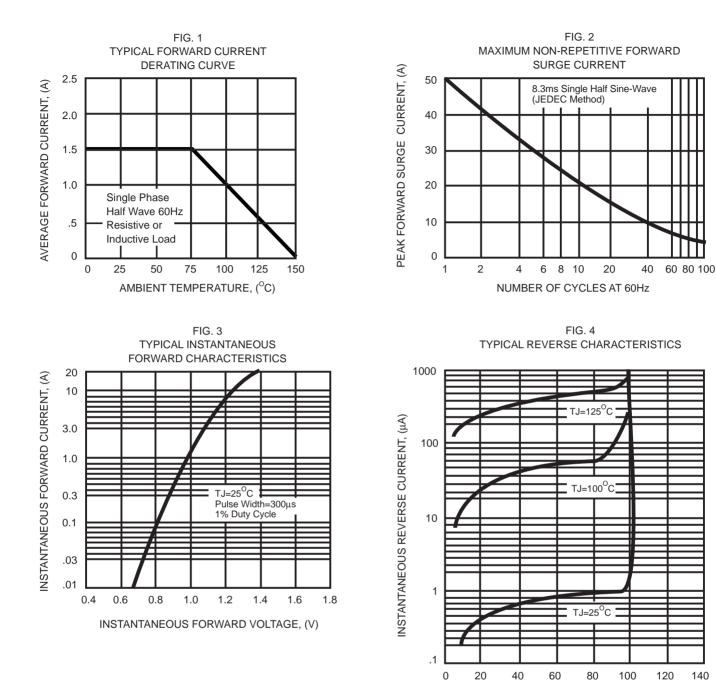


		SYMBOL	1N5391	1N5392	1N5393	1N5395	1N5397	1N5398	1N5399	UNITS
Maximum Recurrent Peak Reverse Voltage		Vrrm	50	100	200	400	600	800	1000	Volts
Maximum RMS Voltage		Vrms	35	70	140	280	420	560	700	Volts
Maximum DC Blocking Voltage		Vdc	50	100	200	400	600	800	1000	Volts
Maximum Average Forward Rectified Current 375"(9.5mm) lead length at T <sub>A</sub> = 75°C		lo	1.5						Amps	
Peak Forward Surge Current 8.3 ms single half sine-wave superimposed on rated load (JEDEC Method)		Ігѕм	50						Amps	
Maximum Instantaneous Forward Voltage at 1.5A DC		VF	1.1						Volts	
Maximum DC Reverse Current at Rated DC Blocking Voltage	@ T <sub>A</sub> =25 <sup>°</sup> C	IR	5.0							uAmps
	@ T <sub>A</sub> =100°C		500							
Maximum Full Load Reverse Current Average, Full Cycle .375"(9.5mm) lead length at T∟ = 55 <sup>°</sup> C		iix	30							μ. unpo
Typical Junction Capacitance (Note 1)		CJ	20						рF	
Typical Thermal Resistance (Note 2)		RθJ A	50						°C/W	
Operating and Storage Temperature Range		Tj,Tstg	-55 to +150						°C	

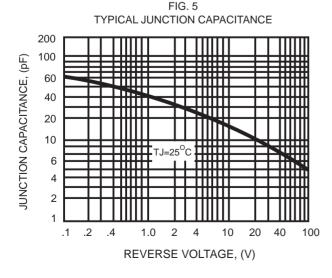
Note 1: Measured at 1 MHz and applied reverse voltage of 4.0 volts.

Note 2: Typical thermal resistance from junction to ambient.

### **RATING AND CHARACTERISTIC CURVES (1N5391 THRU 1N5399)**



PERCENT OF RATED PEAK REVERSE VOLTAGE, (%)



140

## Disclaimer

Any Customer or user of this document or products described herein in such applications shall assume all risks of such use and will agree to hold *DC COMPONENTS* are harmless against all damages.

*DC COMPONENTS* disclaims any and all liability arising out of the application or use of any product, including consequential or incidental damages. Statement regarding the suitability of products for certain types of applications are based on *DC COMPONENTS*'s knowledge of typical requirements that are often placed on *DC COMPONENTS*'s knowledge of statements are not binding statements about the suitability of products for aparticular application. It is the customer's responsibility to validate that a particular product with the properties described in the product specification is suitable for use in a particular application.

*DC COMPONENTS* reserve the right to make modifications, enhancements, improvements, corrections or other changes without further notice to this document and any product described herein, and disclaim any and all liability for any errors, inaccuracies or incompleteness contained in any datasheet or in any other disclosure relating to any product. Parameters provided in datasheets and specifications may vary in different applications and performance may vary over time. All operating parameters, including typical parameters, must be validated for each customer application by the customer's technical experts. Product specifications do not expand or otherwise modify *DC COMPONENTS*'s terms and conditions of purchase, including but not limited to the warranty expressed therein.

Unless otherwise in writing, *DC COMPONENTS* products are intended for use as general electronic components in standard applications (eg: Consumer electronic, Computer equipment, Office equipment, etc.), and not recommended for use in a high specific application where a failure or malfunction of the device could result in human injury or death (eg: Aerospace equipment, Submarine cables, Combustion equipment, Safety devices, Life support systems, etc.)

Customers using or selling *DC COMPONENTS* products not expressly indicated for use in such applications do so at their own risk. If customer intended to use *DC COMPONENTS* standard quality grade devices for applications not envisioned by *DC COMPONENTS*, please contact our sales representatives in advance.

