

1.6X1.25mm BI-COLOR SMD CHIP LED LAMP

Part Number: KPTB-1612SYKCGKC

Super Bright Yellow Green

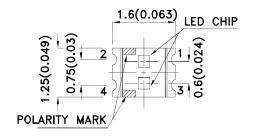
Features

- 1.6mmx1.25mm SMT LED, 0.65mm thickness.
- Bi-color,low power consumption.
- Wide viewing angle.
- Ideal for backlight and indicator.
- Package: 2000pcs / reel.
- Moisture sensitivity level : level 3.
- RoHS compliant.

Descriptions

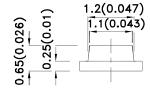
- The Super Bright Yellow device is made with AlGalnP (on GaAs substrate) light emitting diode chip.
- The Green source color devices are made with AlGaInP on GaAs substrate Light Emitting Diode.

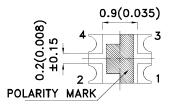
Package Dimensions

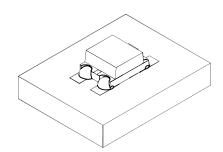












Notes:

- All dimensions are in millimeters (inches).
- 2. Tolerance is ±0.2(0.008") unless otherwise noted.
- 3. The specifications, characteristics and technical data described in the datasheet are subject to change without prior notice.

4. The device has a single mounting surface. The device must be mounted according to the specifications.

 SPEC NO: DSAC0137
 REV NO: V.14B
 DATE: FEB/05/2015
 PAGE: 1 OF 6

 APPROVED: WYNEC
 CHECKED: Allen Liu
 DRAWN: P.Cheng
 ERP: 1203002069

Selection Guide

Part No.	Dice	Lens Type	lv (mcd) [2] @ 20mA		Viewing Angle [1]
			Min.	Тур.	201/2
KPTB-1612SYKCGKC	Super Bright Yellow (AlGaInP)	Water Clear	80	120	120°
	Green (AlGalnP)	Water Clear	20	50	

Notes

- 1. θ 1/2 is the angle from optical centerline where the luminous intensity is 1/2 of the optical peak value.
- 2. Luminous intensity/ luminous Flux: +/-15%.
- 3. Luminous intensity value is traceable to the CIE127-2007 compliant national standards.

Electrical / Optical Characteristics at TA=25°C

Symbol	Parameter	Device	Тур.	Max.	Units	Test Conditions
λpeak	Peak Wavelength	Super Bright Yellow Green	590 574		nm	Ir=20mA
λD [1]	Dominant Wavelength	Super Bright Yellow Green	590 570		nm	Ir=20mA
Δλ1/2	Spectral Line Half-width	Super Bright Yellow Green	20 20		nm	I==20mA
С	Capacitance	Super Bright Yellow Green	20 15		pF	VF=0V;f=1MHz
VF [2]	Forward Voltage	Super Bright Yellow Green	2 2.1	2.5 2.5	V	I==20mA
lr	Reverse Current	Super Bright Yellow Green		10 10	uA	VR = 5V

Notes:

- 1. Wavelength: +/-1nm.
- 2. Forward Voltage: +/-0.1V.
- 3. Wavelength value is traceable to the CIE127-2007 compliant national standards.
- Excess driving current and/or operating temperature higher than recommended conditions may result in severe light degradation or premature failure.

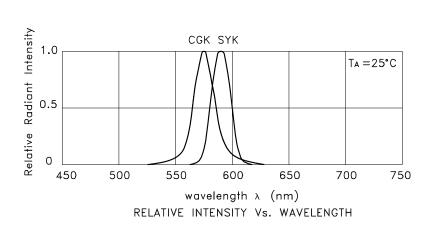
Absolute Maximum Ratings at TA=25°C

Parameter	Super Bright Yellow	Green	Units			
Power dissipation	75	75	mW			
DC Forward Current	30	30	mA			
Peak Forward Current [1]	175	150	mA			
Reverse Voltage		V				
Operating Temperature	-40°C To +85°C					
Storage Temperature	-40°C To +85°C					

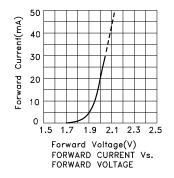
Note

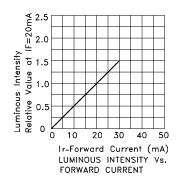
1. 1/10 Duty Cycle, 0.1ms Pulse Width.

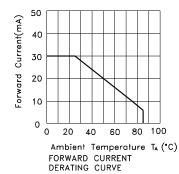
SPEC NO: DSAC0137 REV NO: V.14B DATE: FEB/05/2015 PAGE: 2 OF 6
APPROVED: WYNEC CHECKED: Allen Liu DRAWN: P.Cheng ERP: 1203002069

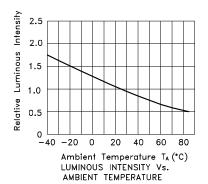


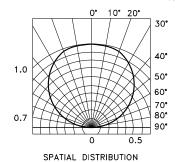
KPTB-1612SYKCGKC Super Bright Yellow





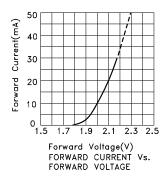


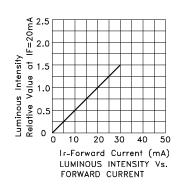


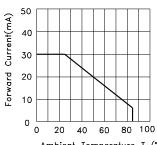


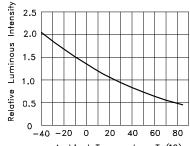
SPEC NO: DSAC0137 REV NO: V.14B DATE: FEB/05/2015 PAGE: 3 OF 6
APPROVED: WYNEC CHECKED: Allen Liu DRAWN: P.Cheng ERP: 1203002069

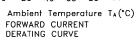
Green



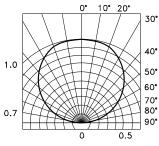








Ambient Temperature T_A (°C) LUMINOUS INTENSITY Vs. AMBIENT TEMPERATURE



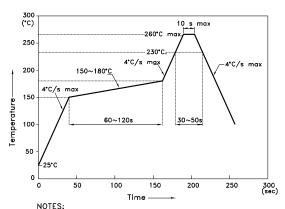
SPATIAL DISTRIBUTION

SPEC NO: DSAC0137 REV NO: V.14B DATE: FEB/05/2015 PAGE: 4 OF 6
APPROVED: WYNEC CHECKED: Allen Liu DRAWN: P.Cheng ERP: 1203002069

KPTB-1612SYKCGKC

Reflow soldering is recommended and the soldering profile is shown below. Other soldering methods are not recommended as they might cause damage to the product.

Reflow Soldering Profile For Lead-free SMT Process.



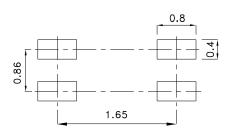
- NOTES:

 1.We recommend the reflow temperature 245°C(+/-5°C). The maximum soldering temperature should be limited to 260°C.

 2.Don't cause stress to the epoxy resin while it is exposed to high temperature.

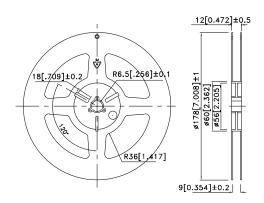
 3.Number of reflow process shall be 2 times or less.

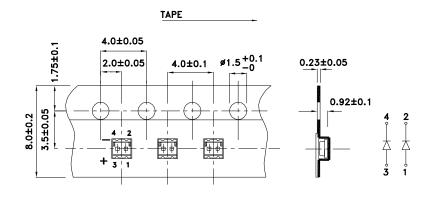
Recommended Soldering Pattern (Units: mm; Tolerance: ± 0.1)



Tape Dimensions (Units: mm)

Reel Dimension

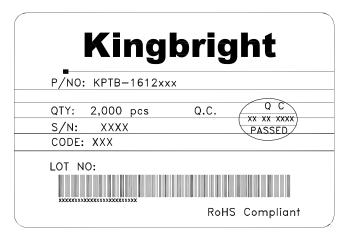




SPEC NO: DSAC0137 REV NO: V.14B **DATE: FEB/05/2015** PAGE: 5 OF 6 APPROVED: WYNEC **CHECKED: Allen Liu** DRAWN: P.Cheng ERP: 1203002069



PACKING & LABEL SPECIFICATIONS WPTB-1612SYKCGKC USER DIRECTION OF FEED LABEL 2,000pcs / Reel 1 Reel / Bag OUTSIDE LABEL Kingbright Kingbright Kingbright



30K / 55# Box

Terms and conditions for the usage of this document

60K / 56# BOX

- 1. The information included in this document reflects representative usage scenarios and is intended for technical reference only.
- 2. The part number, type, and specifications mentioned in this document are subject to future change and improvement without notice. Before production usage customer should refer to the latest datasheet for the updated specifications.
- 3. When using the products referenced in this document, please make sure the product is being operated within the environmental and electrical limits specified in the datasheet. If customer usage exceeds the specified limits, Kingbright will not be responsible for any subsequent issues.
- 4. The information in this document applies to typical usage in consumer electronics applications. If customer's application has special reliability requirements or have life-threatening liabilities, such as automotive or medical usage, please consult with Kingbright representative for further assistance.
- 5. The contents and information of this document may not be reproduced or re-transmitted without permission by Kingbright.
- 6. All design applications should refer to Kingbright application notes available at http://www.kingbright.com/application notes

SPEC NO: DSAC0137 REV NO: V.14B DATE: FEB/05/2015 PAGE: 6 OF 6
APPROVED: WYNEC CHECKED: Allen Liu DRAWN: P.Cheng ERP: 1203002069