



10A, 100V - 120V Low V_F Trench Schottky Surface Mount Rectifier

FEATURES

- Patented Trench Schottky technology
- Excellent high temperature stability
- Low forward voltage
- Low power loss / high efficiency
- High forward surge capability
- Ideal for automated placement
- Moisture sensitivity level: level 1, per J-STD-020
- RoHS Compliant
- Halogen-free according to IEC 61249-2-21

APPLICATIONS

- Switching mode power supply (SMPS)
- Adapters
- DC to DC converters

MECHANICAL DATA

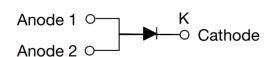
- Case: TO-277A (SMPC)
- Molding compound meets UL 94V-0 flammability rating
- Terminal: Matte tin plated leads, solderable per J-STD-002
- Meet JESD 201 class 2 whisker test
- Polarity: Indicated by cathode band
- Weight: 0.095g (approximately)

KEY PARAMETERS			
PARAMETER	VALUE	UNIT	
l _F	10	Α	
V_{RRM}	100 - 120	V	
I _{FSM}	140	Α	
T _{J MAX}	150	°C	
Package	TO-277A (SMPC)		
Configuration	Single die		





TO-277A (SMPC)



ABSOLUTE MAXIMUM RATINGS (T _A = 25°C unless otherwise noted)					
PARAMETER	SYMBOL	TSP10U100S	TSP10U120S	UNIT	
Marking code on the device		10U100	10U120		
Repetitive peak reverse voltage	V_{RRM}	100	120	V	
Reverse voltage, total rms value	$V_{R(RMS)}$	70	84	V	
Forward current	l _F	10		Α	
Surge peak forward current, 8.3ms single half sine wave superimposed on rated load	I _{FSM}	140		А	
Junction temperature	T_J	-55 to +150		°C	
Storage temperature	T _{STG}	-55 to +150		°C	



THERMAL PERFORMANCE			
PARAMETER	SYMBOL	TYP	UNIT
Junction-to-lead thermal resistance	$R_{\Theta JL}$	11	°C/W

ELECTRICAL SPECIFICATIONS (T _A = 25°C unless otherwise noted)						
PARAMETER		CONDITIONS	SYMBOL	TYP	MAX	UNIT
Forward voltage ⁽¹⁾	TSP10U100S	L – 5Δ T. – 25°C	V _F	0.51	-	V
	TSP10U120S			0.56	-	V
	TSP10U100S	I _F = 10A, T _J = 25°C		0.60	0.68	V
	TSP10U120S			0.68	0.78	V
	TSP10U100S	I _F = 5A, T _J = 125°C		0.42	-	V
	TSP10U120S			0.49	-	V
	TSP10U100S	I _F = 10A, T _J = 125°C		0.52	0.60	V
	TSP10U120S			0.57	0.67	V
Reverse current @ rated V _R ⁽²⁾		T _J = 25°C	- I _R	-	150	μΑ
		T _J = 125°C		-	30	mA

Notes:

- 1. Pulse test with PW = 0.3ms
- 2. Pulse test with PW = 30ms

ORDERING INFORMATION			
ORDERING CODE ⁽¹⁾	PACKAGE	PACKING	
TSP10UxS	TO-277A (SMPC)	6,000 / Tape & Reel	

Notes:

1. "x" defines voltage from 100V(TSP10U100S) to 120V(TSP10U120S)



CHARACTERISTICS CURVES

 $(T_A = 25^{\circ}C \text{ unless otherwise noted})$

Fig.1 Forward Current Derating Curve

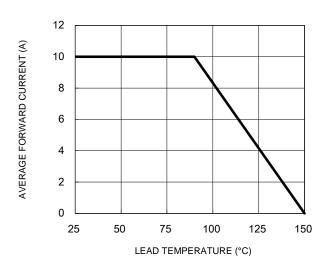


Fig.3 Typical Reverse Characteristics

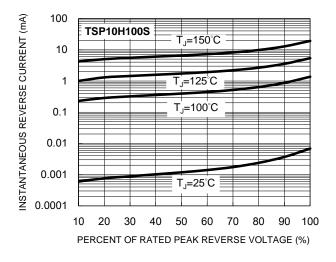


Fig.5 Typical Reverse Characteristics

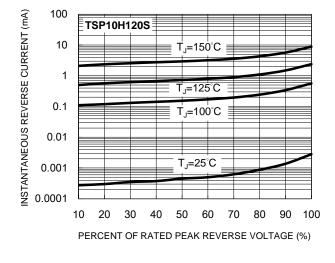


Fig.2 Typical Junction Capacitance

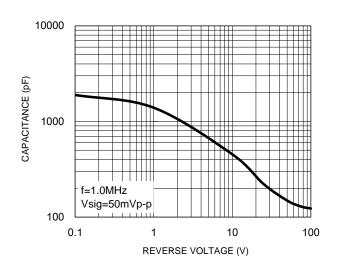


Fig.4 Typical Forward Characteristics

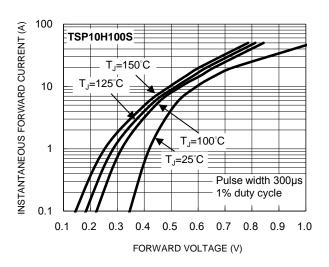
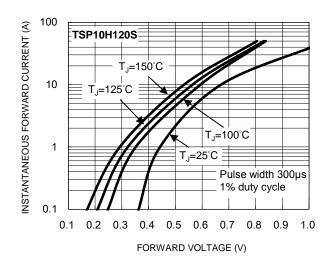


Fig.6 Typical Forward Characteristics

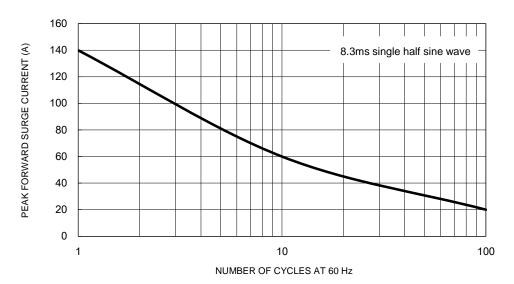


Taiwan Semiconductor

CHARACTERISTICS CURVES

 $(T_A = 25^{\circ}C \text{ unless otherwise noted})$

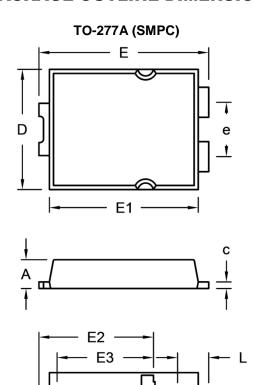
Fig.7 Maximum Non-Repetitive Forward Surge Current







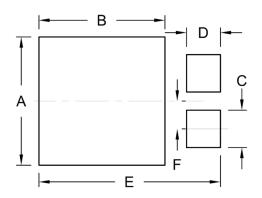
PACKAGE OUTLINE DIMENSIONS



DIM.	Unit (mm)		Unit ((inch)
Dilvi.	Min.	Max.	Min.	Max.
Α	1.000	1.200	0.039	0.047
b	1.000	1.300	0.039	0.051
b2	1.850	2.150	0.073	0.085
С	0.175	0.325	0.007	0.013
D	4.550	4.650	0.179	0.183
D2	3.170	3.470	0.125	0.137
E	6.350	6.650	0.250	0.262
E1	5.650	5.750	0.222	0.226
E2	4.235	4.535	0.167	0.179
E3	3.540	3.840	0.139	0.151
е	1.930	2.230	0.076	0.088
L	1.043	1.343	0.041	0.053

SUGGESTED PAD LAYOUT

D2 b2



Symbol	Unit (mm)	Unit (inch)
Α	4.80	0.189
В	4.72	0.186
С	1.40	0.055
D	1.27	0.050
E	6.80	0.268
F	1.04	0.041

MARKING DIAGRAM



P/N = Marking Code YW = Date Code F = Factory Code



Taiwan Semiconductor

Notice

Specifications of the products displayed herein are subject to change without notice. TSC or anyone on its behalf assumes no responsibility or liability for any errors or inaccuracies.

Purchasers are solely responsible for the choice, selection, and use of TSC products and TSC assumes no liability for application assistance or the design of Purchasers' products.

Information contained herein is intended to provide a product description only. No license, express or implied, to any intellectual property rights is granted by this document. Except as provided in TSC's terms and conditions of sale for such products, TSC assumes no liability whatsoever, and disclaims any express or implied warranty, relating to sale and/or use of TSC products including liability or warranties relating to fitness for a particular purpose, merchantability, or infringement of any patent, copyright, or other intellectual property right.

The products shown herein are not designed for use in medical, life-saving, or life-sustaining applications. Customers using or selling these products for use in such applications do so at their own risk and agree to fully indemnify TSC for any damages resulting from such improper use or sale.