

LED light bar OFBxx3014-14024LO - PRODUCT DATASHEET

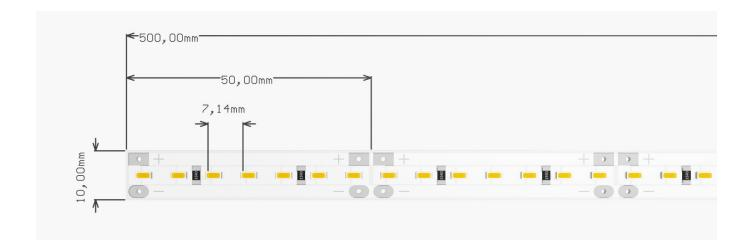
Powered by



Voltage:	24 V
Power:	20 W/m
Luminocity:	2620 - 2720 lm/m
Qty LED:	140 LED/m
Distance between LED:	7.1 mm
Can be cut into section:	5 cm

Basic information

- PL LINE PRODUCT- PROFESSIONAL LINE, HIGHEST QUALITY, LUMINOSITY AND DURABILITY
- PROFESSIONAL PCB MOUNTING, ONLY BRAND-NAME LED DIODES (OSRAM, CITIZEN, CREE ETC.)
- MODULES CAN BE SPLIT INTO 5 CM SECTIONS (7LED)
- MODULES CAN BE JOINED INTO LONGER STRINGS (MAXIMUM LENGHT OF LED SECTION WITH ONE POWER-SUPPLY POINT: 5M)



Technical parameters

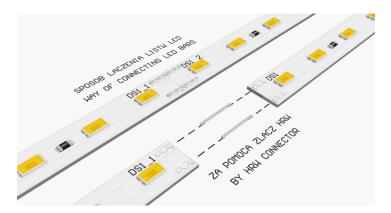
Color	Cool white W	Neutral white NW	Warm white WW	
Voltage:		24 V		
Power:		20 W/m		
Luminocity:	2720 lm/m	2720 lm/m	2620 lm/m	
Qty LED:		140 LED/m		
Distance between LED:		7.1 mm		
Can be cut into section:		5 cm		
Power of single LED:		0.14 W		
A/m:		0.83 A/m		
Width:		10 mm		
Height:		3 mm		
Color temperature / Wavelenght scope :	5000 K	4000 K	3000 K	
Beam angle:		120 °		
Color rendering index (Ra):	80 Ra	80 Ra	80 Ra	
Minimum operating temperature:		-30 °C		
Maximum Operating temperature:		40 °C		
Minimum storage temperature:		-40 °C		
Maximum storage temperature:		80 °C		
IP degree:		20 IP		

Using

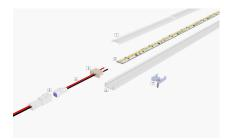
- UTILITY, DECORATIVE LIGHTING
- CEILING, WALL, NICHE, SHELF, PASSAGEWAYS BACKLIGHTING
- ADVERTISING (SIGNBOARDS): SHOP, MUSEUM, TARDE FAIRS EXPOSITIONS ETC.
- KITCHEN WORKTOPS LIGHTING




Connection diagram




Typical application







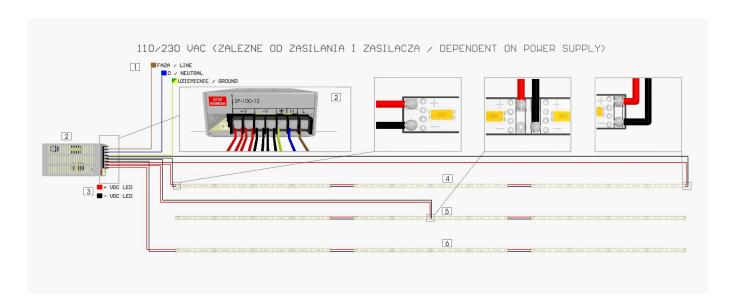


- Transparent cover
 LED bar
 Profile end cap
 Power supply wire
 Newer supplyconnectors
 Anodised profile
 Mounting bracket

- Frosted cover
 LED bar
 Anodised profile
 Profile end cap

- Frosted cover
 LED bar
 Built-up profile
 Drywall (plaster-, furniture- board etc.)

Installation



- 1. POWER SUPPLY INPUT 110/230 VAC (DEPENDING ON POWER SUPPLY AND ELECTRIC SUPPLY)
- BROWN WIRE L LINE
- BLUE WIRE 0 NEUTRAL N
- GREEN-YELLOW WIRE GROUND, PROTECTIVE EARTH
- 2. CONSTANT-VOLTAGE POWER SUPPLY
- 3. POWER SUPPLY LED OUTPUT
- RED WIRE V+ LED (PLUS)
- BLACK WIRE V- LED (MINUS)
- 4, 5, 6. WAYS OF CONNECTING LED BARS TO POWER SUPPLY:
- 4 TWO-SIDED POWER SUPPLY MAXIMUM CURRENT IS DEPENDENT ON DESIGN OF BAR AND THICKNESS OF BAR'S PATHS, AVERAGE ABOUT 5A (PLEASE REMEMBER ABOUT PROPER WIRE GAUGE)
- 5 MIDDLE-POINT POWER SUPPLY MAXIMUM CURRENT IS DEPENDENT ON DESIGN OF BAR AND THICKNESS OF BAR'S PATHS, AVERAGE ABOUT 5A (PLEASE REMEMBER ABOUT PROPER WIRE GAUGE)
- **5 ONE-SIDED POWER SUPPLY** MAXIMUM CURRENT IS DEPENDENT ON DESIGN OF BAR AND THICKNESS OF BAR'S PATHS, **AVERAGE ABOUT 3A** (PLEASE REMEMBER ABOUT PROPER WIRE GAUGE)

EXAMPLE FROM PICTURE ABOVE:

MAXIMUM CURRENT WHEN POWERING THREE STRIPS OF LED BAR 4.5.6 = 5A + 5A + 3A = 13A,

AND THIS GIVES US A POWER OF:

 $P12V = (5A + 5A + 3A) \times 12V = 60W + 60W + 36W = 156W \text{ WHILE } 12 \text{ V DC}$

P24V = (5A + 5A + 3A) X 24V = 120W + 120W + 72W = 312W WHILE 24 V DC