

An ISO/TS16949 and ISO 9001 Certified Company



FAST SWITCHING PLASTIC RECTIFIERS



BA157, BA158, BA159

DO-41 (Plastic) Fast Switching Plastic Rectifiers

Fast switching for higher efficiency

Absolute Maximum Ratings (Ratings at T_A = 25°C unless specified otherwise, Single phase, half wave, 60Hz, resistive or inductive load. For capacitive load, derate current by 20%.)

DESCRIPTION	SYMBOL	BA157	BA158	BA159	UNIT
Maximum Recurrent Peak Reverse Voltage	V_{RRM}	400	600	1000	V
Maximum RMS Voltage	V_{RMS}	280	420	700	V
Maximum DC Blocking Voltage	V _{DC}	400	600	1000	V
Maximum Average Forward Rectified					
Current 0.375" (9.5mm) lead length at T _A =55°C	$I_{F(AV)}$		1.0		Α
Peak Forward Surge Current 8.3ms single half sine wave superimposed on rated load (JEDEC method)	I _{FSM}	30		А	
Maximum Forward Voltage at 1A	V_{F}		1.3		V
Maximum Reverse Current T _J = 25°C			5.0		μΑ
at Rated DC Blocking Voltage T _J = 100°C	I _R		500		μΑ
Typical Junction Capacitance (Note 1)	CJ		12		pF
Maximum Reverse Recovery Time (Note 2)	t _{rr}	1	150	250	ns
Operating and Storage Temperature Range	T_J, T_{stg}		-55 to +150		°C

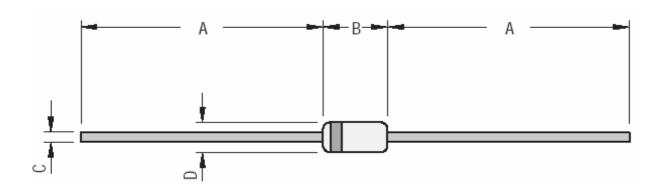
NOTES:

- 1. Measured at 1MHz and applied reverse voltage of 4.0 VDC
- 2. Reverse Recovery Test Conditions : $I_F = 0.5A$, $I_R = 1A$, $I_{rr} = 0.25A$





DO-41P Axial Plastic Package

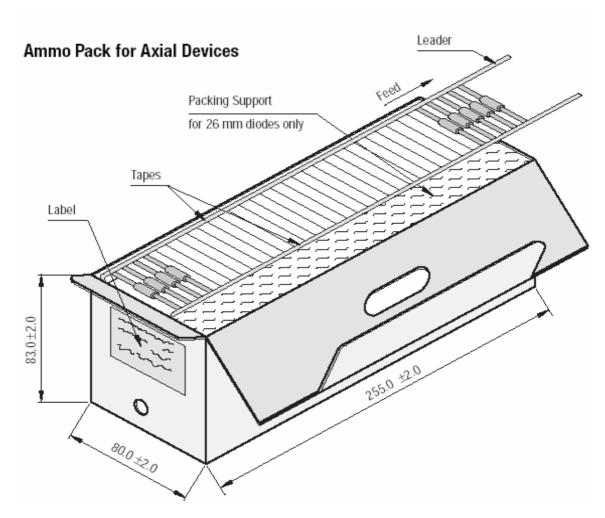


DIM	Min	Max
Α	25.40	
В	4.20	5.20
С	0.70	0.90
D	2.00	2.70

All Dimensions are in mm



AMMO PACKING FOR DO-41P

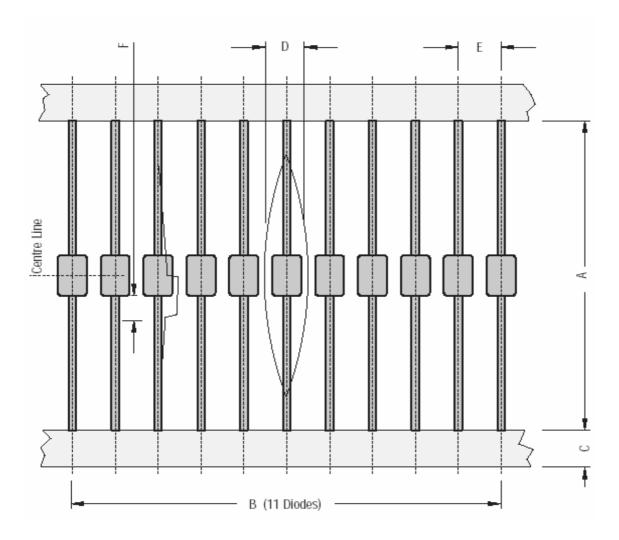


All Dimensions are in mm

Packaging Information

Package/	Packaging Type	Std. Packing	Inner Carton			Outer Carton		
Case Type		Qty	Qty	Size L x W x H	Gross Weight	Qty	Size L x W x H	Gross Weight
				(cm)	(Kg)		(cm)	(Kg)
DO-41P	T&A	5,000	5K	27 x 8 x 14	1.96	45K	46 x 35 x 25	17.5

T & A: Tape and Ammo Pack



DO-41P 52 mm Tape					
DIM	Min	Max			
Α	50.0	54.0			
В	95.0	105.0			
С	5.60	6.50			
D		1.5R			
E	9.50	10.50			
F		1.25			

All Dimensions are in mm

TAPE SPECIFICATIONS

- 1. 300 mm (Min) leader tape on every roll.
- 2. No. of empty places allowed 0.25% without consecutive empty places.
- 3. Ends of leads shall normally not protrude beyond the tapes.
- 4. Components shall be held sufficiently in the tape or tapes so that they can not come free in normal handling.

Notes

BA157, BA158, BA159

DO-41 (Plastic)
Fast Switching Plastic
Rectifiers

Disclaimer

The product information and the selection guides facilitate selection of the CDIL's Semiconductor Device(s) best ited for application in your product(s) as per your requirement. It is recommended that you completely review our Data Sheet(s) so as to confirm that the Device(s) meet functionality parameters for your application. The information furnished in the Data Sheet and on the CDIL Web Site/CD are believed to be accurate and reliable. CDIL however, does not assume responsibility for inaccuracies or incomplete information. Furthermore, CDIL does not assume liability whatsoever, arising out of the application or use of any CDIL product; neither does it convey any license under its patent rights nor rights of others. These products are not designed for use in life saving/support appliances or systems. CDIL customers selling these products (either as individual Semiconductor Devices or incorporated in their end products), in any life saving/support appliances or systems applications do so at their own risk and CDIL will not be responsible for any damages resulting from such sale(s).

CDIL strives for continuous improvement and reserves the right to change the specifications of its products without prior notice.



CDIL is a registered Trademark of
Continental Device India Limited
C-120 Naraina Industrial Area, New Delhi 110 028, India.
Telephone + 91-11-2579 6150, 4141 1112 Fax + 91-11-2579 5290, 4141 1119
email@cdil.com www.cdilsemi.com

BA157_159 Rev210503D