

Model No.	FYLS-5050NRGBC
Rev.	Α

PRODUCT SPECIFICATION

Model No.: FYLS-5050NRGBC

Features:

- **■**TOP LED Type
- Size (mm):5.4*5.0*1.5
- Emitting Color:Red/Green/Blue
- ■SMT package
- Suitable for all SMT assembly and soldering method
- Pb-free Reflow soldering application
- **RoHS Compliant**

Applications:

- **■Light Strips**
- **■LCD** Backlight
- **■** Decorative lighting
- ■Indicators
- ■Interior automotive
- **■**Illuminations
- Mobile Phones









CUSTOMER APPROVED SIGNATURES	APPROVED BY	CHECKED BY	PREPARED BY

NINGBO FORYARD OPTOELECTRONICS CO.,LTD

Add:NO.115 Qixin Road Ningbo Zhejiang China **Tel:** 0086-574-87933652 87927870 87922206

Fax: 0086-574-87927917

E-mail:Sales@foryard.com (General)

Http://www.foryard.com

Http://www.forvard.com Page: 1/8

Zip:315042

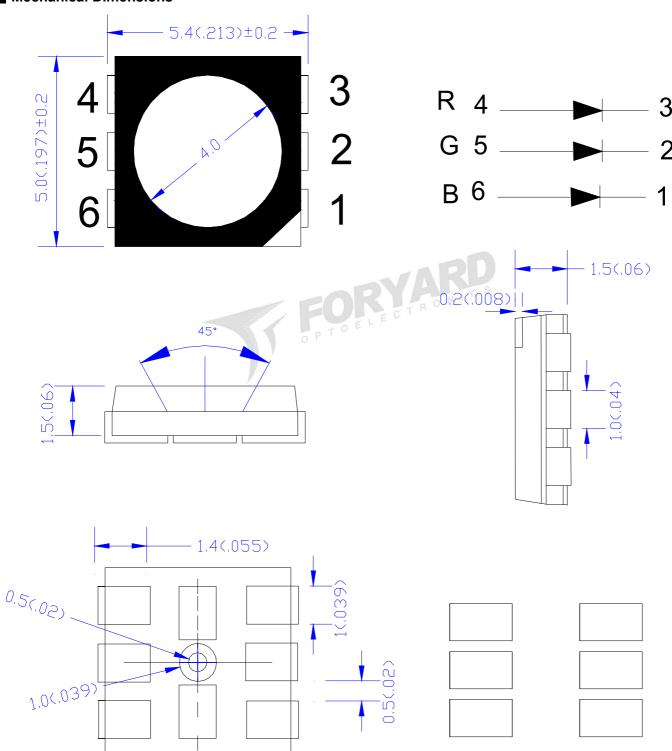


Model No.	FYLS-5050NRGBC
Rev.	A

Page: 2/8

Model No.: FYLS-5050NRGBC

■ Mechanical Dimensions



Notes:

- 1. Dimension in millimeter [inch], tolerance is ± 0.25 [.010].
- 2. The specifications, characteristics and technical data described in the datasheet are subject to change without prior notice.



Model No.	FYLS-5050NRGBC
Rev.	A

■ Absolute Maximun Ratings(Ta=25°C)

Items	Symbol	Absolute r	Unit		
ILCITIS	Symbol	R	PG	В	Offic
Forward Current(DC)	IF	50	30	30	mA
Peak Forward Current*	IFP	100	100	100	mA
Power Dissipation	PD	100 100 100		Mw	
Operation Temperature	Topr	-30° C∼+80° C		$^{\circ}$	
Storage Temperature	Tstg	-40°	C∼+100°C		$^{\circ}\mathbb{C}$
Reverse Voltage	VR	5		V	
Soldering Temperature	Tsol	Reflow Soldering:250℃/5sec			C/5sec

^{*}Pulse width ≦1msec duty ≦1/10

■ Typical Electrical &Optical Charcteristics(Ta=25°C)

Items	S	ymbol	Condition	Min.	Тур.	Max.	Unit
		R	FOR	1.9 N	C 5	2.40	
Forward Voltage	VF	PG	IF = 20mA	2.9		3.40	V
		В	OPTOL	2.9		3.40	
Reverse Current		IR /	VR = 5V			10	uA
		R			625		
Peak Emission Waveleng	λр	PG	IF = 20mA		525		nm
		В	470				
		R		620		625	
Dominant Wavelength	λD	PG	IF = 20mA	522		527	nm
		В		468		473	
		R		400		600	
Luminous Intensity	IV	PG	IF = 20mA	800		1300	mcd
		В		300		430	
50% Power Angle		2θ½	IF = 20mA		120		Deg

IF=20mA

Color	R	G	В
λD(nm)	620-625	522-527	468-473
IV(mcd)	400-600	800-1300	300-430
VF(V)	1.9-2.4	2.9-3.4	2.9-3.4

Material

Item		Reflector	Wire	Encapsulate	Chip
Material	R	PPA	Gold	Silicone	AlGaInP
Material	PG	PPA	Gold	Silicone	InGaN
Material	В	PPA	Gold	Silicone	InGaN

Note:

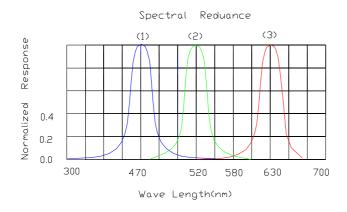
^{1.}Luminous Intensity is based on the Foryard standards.

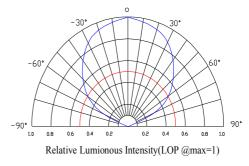
^{2.}Pay attention about static for InGaN

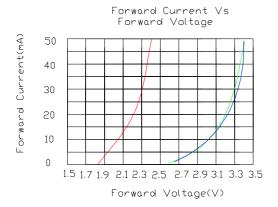


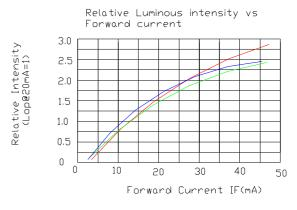
Model No.	FYLS-5050NRGBC
Rev.	A

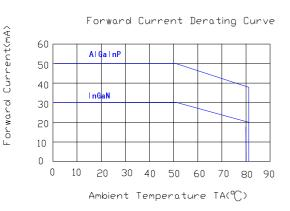
■ Typical Eletrical/Optical Characteristics Curves(Ta=25° C Unless Otherwise Noted)

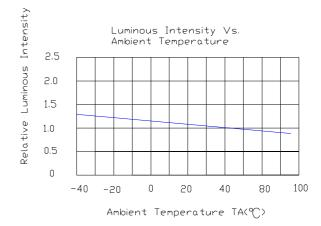








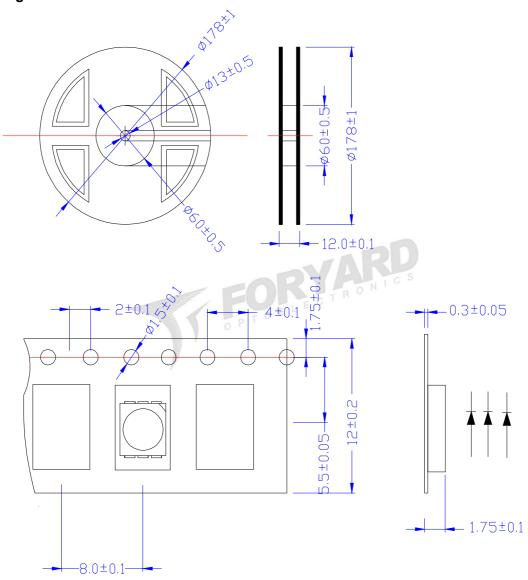


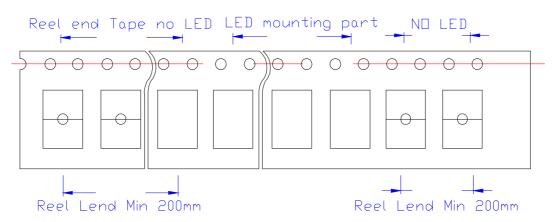




Model No.	FYLS-5050NRGBC
Rev.	А

■ Packing Diagram



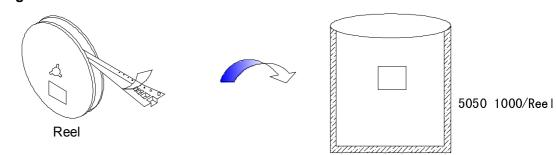


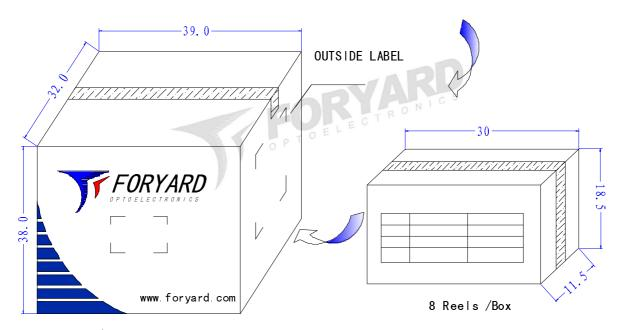
Note: The specifications are subject to change without notice. Please contact us for updated information.



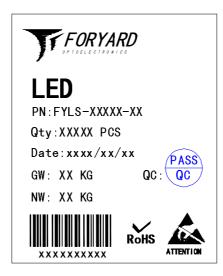
Model No.	FYLS-5050NRGBC
Rev.	А

■ Packing Diagram





6 Boxes/Carton



OUTSIDE LABEL

Note: The specifications are subject to change without notice. Please contact us for updated information.



Model No.	FYLS-5050NRGBC
Rev.	А

■ Precautions for use:

1. Storage

To prevent moisture absorption into SMD LEDs during the transportation and storage, the LEDs are packed in a moisture-barrier bag. Desiccants and a humidity indicator are packed together with the LEDs as secondary protection

The shelf life of LEDs stored in the original sealed bag at <40℃ and < 90% RH is 12 months. Baking is required if the shelf life has expired

Before opening the packaging, check for air leaks in the bag.

After the bag is opened, the SMD LEDs must be stored at <30℃ and < 60% RH. Under these conditions, SMD LEDs must be used within 24 hours. If the LEDs are not within 24 hours after removal from the bag, baking is required Take the material out of the packaging bag before baking. Do not open the oven door frequently during the baking process.

2. Soldering

(1) Manual soldering with a soldering Iron

Use a soldering iron of less than 25 watts is recommended . The iron temperature must be kept below 315° C And soldering time no more than 2 seconds.

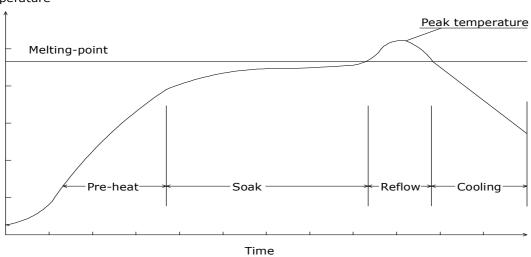
The epoxy resin of an SMD LED should not contact the tip of the soldering iron.

No mechanical stress should be exerted on the resin portion of an SMD LED during soldering.

Handling of an SMD LED should be done only when the package has been cooled down to below 40℃ (2)Reflow soldering

Temperature profile

Temperature





Model No.	FYLS-5050NRGBC	
Rev.	А	

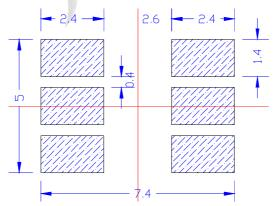
Solder=Sn63-Pb37	Solder= Pb-Free		
Average ramp-up rate:4℃/sec.max	Average ramp-up rate:4°C/sec.max		
Peak preheat temperature:100-150°C	Peak preheat temperature:100-150℃		
preheat time:100seconds.max	preheat time:100seconds.max		
ramp-down rate:6℃/sec.max	ramp-down rate:6°C/sec.max		
Peak temperature:230°C	Peak temperature:250°C		
Time within 5℃ of actual peak temperature=10 sec. max	Time within 5°C of actual peak temperature=10 sec. max		
Duration above 183℃ is 80 sec. max	Duration above 217℃ is 80 sec. max		

SMD LED should not be modified after soldering. If modification cannot be avoided, the modification must be pre-qualified to avoid damage to the SMD LEDs.

Reflow soldering should not be done more than one time

No stress should be exerted on the package during soldering.

(3) Recommend Soldering pad design(unit=mm)



3. Static Electricity

Static Electricity and surge voltage damage the LEDs. So it is recommended that an ESD wrist band, ESD shoe strap or an anti-electrostatic glove be used when handling the LEDs.

All devices, equipment and machinery must be properly grounded

4. Others

Reverse voltage should not exceed the absolute maximum rating on the data sheet. The colour of the LEDs is changed slightly an operating current and thermal.

This device should not be used in any type of fluid such as water, oil, organic solvent and etc

When washing is required, IPA (Isopropyl Alcohol) should be used.

The influence of ultrasonic cleaning on the leds depends on factors such as ultrasonic power and the way.

High-brightness LED light may injure human eyes. Avoid looking directly into lighted LED

The appearance and specifications of the product may be modified for improvement without notice.

Http://www.forvard.com Page: 8/8



Model No.	FYLS-5050NRGBC
Rev.	А

■ 修改记录

日期	修 改 内 容	工程师	版本
2014-3-27	新増	厉钟江	A
	BYAR!		
	FORESTRONTOS		
	OPTOEL		
	,		