

1A, 200V - 600V Super Fast Surface Mount Rectifier

FEATURES

- Glass passivated chip junction
- Ideal for automated placement
- Low profile package
- Low power loss, high efficiency
- Moisture sensitivity level: level 1, per J-STD-020
- RoHS Compliant
- Halogen-free according to IEC 61249-2-21

APPLICATIONS

- DC to DC converter
- Switching mode converters and inverters
- Freewheeling application

MECHANICAL DATA

• Case: SOD-123W

• Molding compound meets UL 94V-0 flammability rating

• Terminal: Matte tin plated leads, solderable per J-STD-002

Meet JESD 201 class 2 whisker test

• Polarity: Indicated by cathode band

• Weight: 0.016g (approximately)

KEY PARAMETERS			
PARAMETER	VALUE	UNIT	
I _F	1	Α	
V_{RRM}	200 - 600	V	
I _{FSM}	30	Α	
T_{JMAX}	175	°C	
Package	SOD-123W		
Configuration	Single die		









SOD-123W



ABSOLUTE MAXIMUM RATINGS (T _A = 25°C unless otherwise noted)					
PARAMETER	SYMBOL	ES1DLW	ES1GLW	ES1JLW	UNIT
Marking code on the device		EDLW	EGLW	EJLW	
Repetitive peak reverse voltage	V_{RRM}	200	400	600	V
Reverse voltage, total rms value	$V_{R(RMS)}$	140	280	420	V
Forward current	I _F	1		Α	
Peak forward surge current, 8.3ms single half sine-wave superimposed on rated load	I _{FSM}	30		А	
Junction temperature	T _J	- 55 to +175		°C	
Storage temperature	T _{STG}	- 55 to +175			°C

Taiwan Semiconductor

THERMAL PERFORMANCE				
PARAMETER	SYMBOL	TYP	UNIT	
Junction-to-lead thermal resistance	$R_{\Theta JL}$	25	°C/W	
Junction-to-ambient thermal resistance R _{ΘJA} 80				

ELECTRICAL SPECIFICATIONS (T _A = 25°C unless otherwise noted)						
PARAMETER		CONDITIONS	SYMBOL	TYP	MAX	UNIT
	ES1DLW	I _F = 1A, T _J = 25°C	V _F	-	0.95	V
Forward voltage ⁽¹⁾	ES1GLW			-	1.30	V
	ES1JLW			-	1.70	V
Reverse current @ rated V _R ⁽²⁾		T _J = 25°C	I _R	-	5	μA
		T _J = 125°C		-	100	μA
Junction capacitance		1MHz, $V_R = 4.0V$	CJ	20	-	pF
Reverse recovery time		$I_F = 0.5A$, $I_R = 1.0A$ $I_{rr} = 0.25A$	t _{rr}	-	35	ns

Notes:

- 1. Pulse test with PW = 0.3ms
- 2. Pulse test with PW = 30ms

ORDERING INFORMATION			
ORDERING CODE ⁽¹⁾	PACKAGE	PACKING	
ES1xLW	SOD-123W	10,000 / Tape & Reel	

Notes:

1. "x" defines voltage from 200V(ES1DLW) to 600V(ES1JLW)



CHARACTERISTICS CURVES

 $(T_A = 25^{\circ}C \text{ unless otherwise noted})$

Fig.1 Forward Current Derating Curve

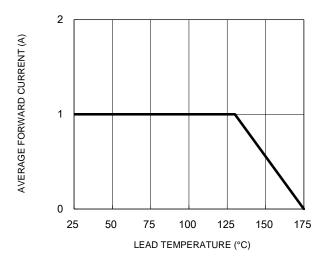


Fig.3 Typical Reverse Characteristics

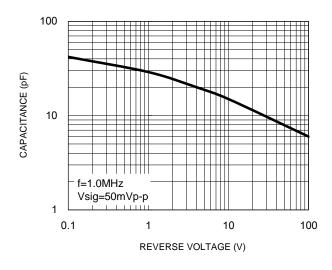
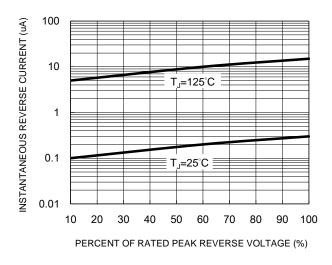


Fig.2 Typical Junction Capacitance

Fig.4 Typical Forward Characteristics



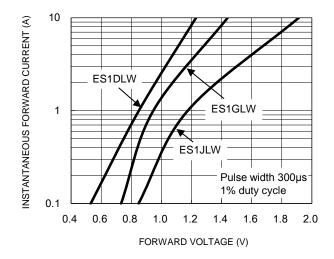
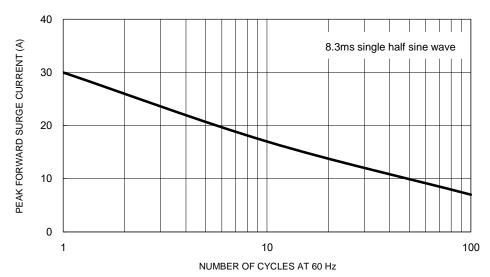
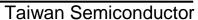


Fig.5 Maximum Non-Repetitive Forward Surge Current



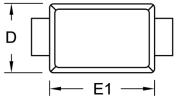
3

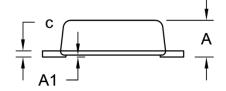


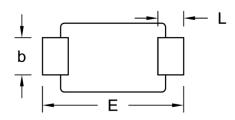


PACKAGE OUTLINE DIMENSIONS

SOD-123W

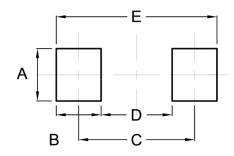






DIM.	Unit (mm)		Unit (inch)
DIW.	Min.	Max.	Min.	Max.
Α	0.90	1.02	0.035	0.040
A1	0.00	0.10	0.000	0.004
b	0.90	1.05	0.035	0.041
С	0.10	0.22	0.004	0.009
D	1.70	1.90	0.067	0.075
E	3.60	3.80	0.142	0.150
E1	2.60	2.90	0.102	0.114
L	0.50	0.85	0.020	0.033

SUGGESTED PAD LAYOUT



Symbol	Unit (mm)	Unit (inch)
Α	1.40	0.055
В	1.20	0.047
С	3.10	0.122
D	1.90	0.075
E	4.30	0.169

MARKING DIAGRAM



P/N = Marking Code YW = Date Code F = Factory Code



Taiwan Semiconductor

Notice

Specifications of the products displayed herein are subject to change without notice. TSC or anyone on its behalf assumes no responsibility or liability for any errors or inaccuracies.

Purchasers are solely responsible for the choice, selection, and use of TSC products and TSC assumes no liability for application assistance or the design of Purchasers' products.

Information contained herein is intended to provide a product description only. No license, express or implied, to any intellectual property rights is granted by this document. Except as provided in TSC's terms and conditions of sale for such products, TSC assumes no liability whatsoever, and disclaims any express or implied warranty, relating to sale and/or use of TSC products including liability or warranties relating to fitness for a particular purpose, merchantability, or infringement of any patent, copyright, or other intellectual property right.

The products shown herein are not designed for use in medical, life-saving, or life-sustaining applications. Customers using or selling these products for use in such applications do so at their own risk and agree to fully indemnify TSC for any damages resulting from such improper use or sale.