3.2x1.6mm SMD CHIP LED LAMP

Part Number: KP-3216SECK

Super Bright Orange

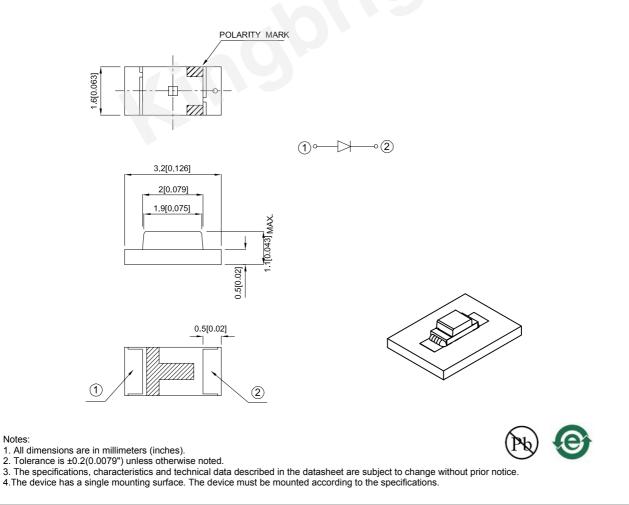
Features

- 3.2mmx1.6mm SMD LED, 1.1mm thickness.
- Low power consumption.
- Wide viewing angle.
- Ideal for backlight and indicator.
- Package : 2000pcs / reel.
- Moisture sensitivity level : level 3.
- RoHS compliant.

Description

The Super Bright Orange device is made with AlGaInP (on GaAs substrate) light emitting diode chip.

Package Dimensions



REV NO: V.14A CHECKED: Allen Liu DATE: AUG/04/2015 DRAWN: M.Liu PAGE: 1 OF 5 ERP: 1203000396

Selection Guide

Selection Guide					
Part No.	Emitting Color (Material) Lens Type		olor (Material) Lens Type @ 20mA		Viewing Angle [1]
			Min.	Тур.	201/2
KP-3216SECK	Super Bright Orange (AlGaInP)	Water Clear	120	250	120°
			*80	*180	

Notes:

1. θ1/2 is the angle from optical centerline where the luminous intensity is 1/2 of the optical peak value.
2. Luminous intensity / luminous Flux: +/-15%.
* Luminous intensity value is traceable to the CIE127-2007 compliant national standards.

Electrical / Optical Characteristics at TA=25°C

Symbol	Parameter	Emitting Color	Тур.	Max.	Units	Test Conditions
λpeak	Peak Wavelength	Super Bright Orange	610		nm	I⊧=20mA
λD [1]	Dominant Wavelength	Super Bright Orange	601		nm	I⊧=20mA
Δλ1/2	Spectral Line Half-width	Super Bright Orange	29		nm	I⊧=20mA
С	Capacitance	Super Bright Orange	15		pF	V⊧=0V;f=1MHz
Vf [2]	Forward Voltage	Super Bright Orange	2.1	2.5	V	I⊧=20mA
IR	Reverse Current	Super Bright Orange		10	uA	VR=5V

Notes: 1. Wavelength: +/-1nm. 2. Forward Voltage: +/-0.1V. 3. Wavelength value is traceable to the CIE127-2007 compliant national standards.

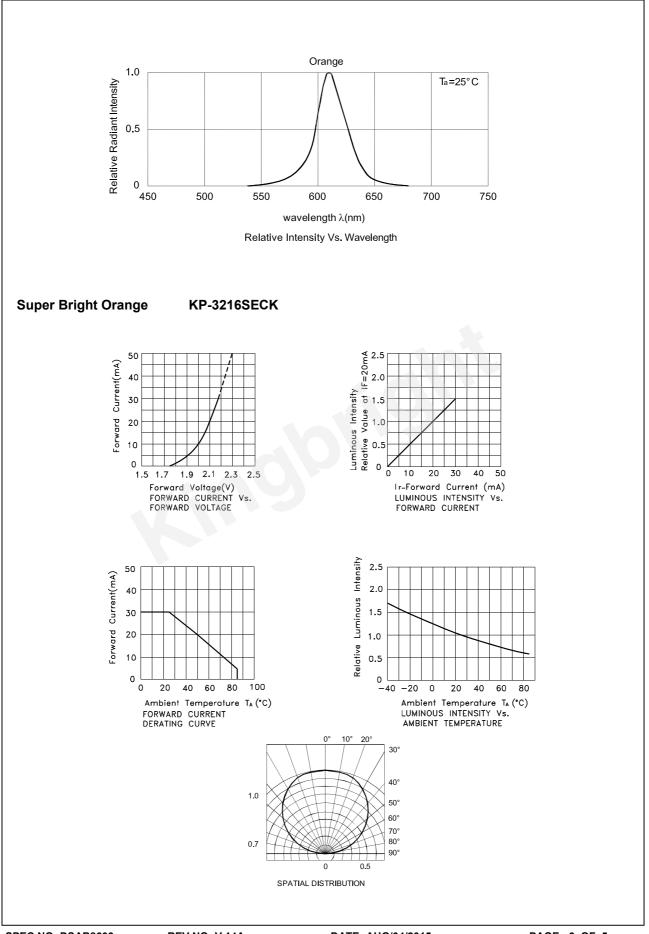
Excess driving current and / or operating temperature higher than recommended conditions may result in severe light degradation or premature failure.

Absolute Maximum Ratings at TA=25°C

Parameter	Values	Units	
Power dissipation	75	mW	
DC Forward Current	30	mA	
Peak Forward Current [1]	195	mA	
Reverse Voltage	5	V	
Operating Temperature	-40°C To +85°C		
Storage Temperature	-40°C To +85°C		

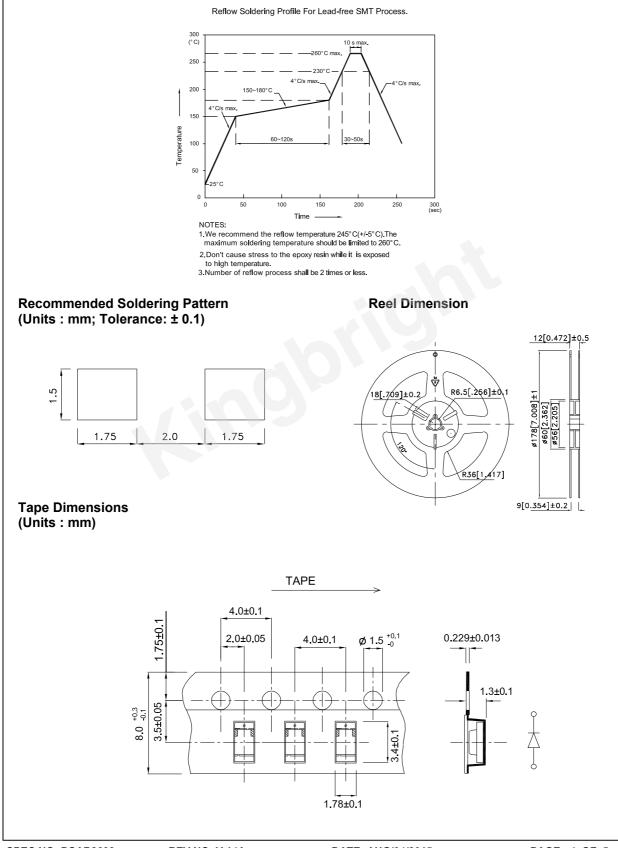
Note:

1. 1/10 Duty Cycle, 0.1ms Pulse Width.

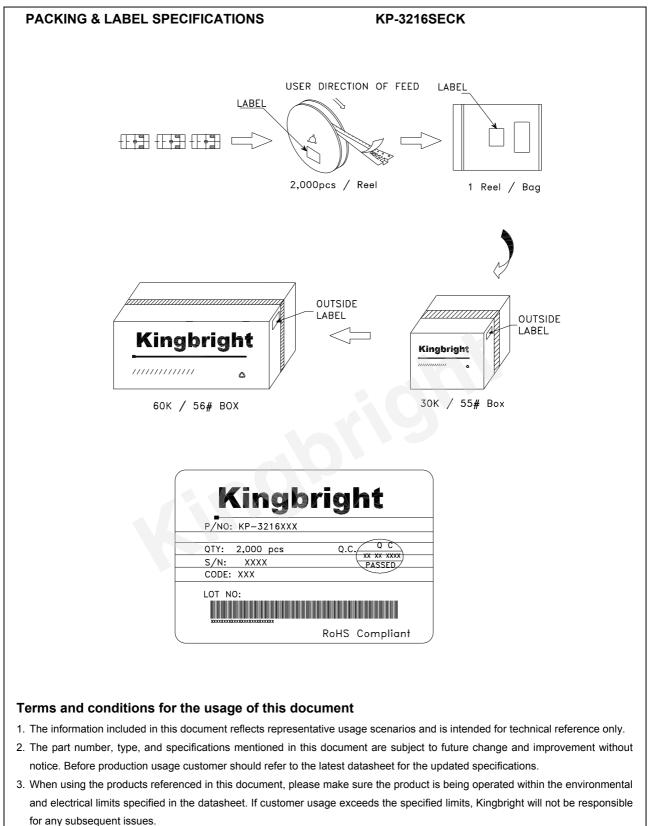


KP-3216SECK

Reflow soldering is recommended and the soldering profile is shown below. Other soldering methods are not recommended as they might cause damage to the product.



REV NO: V.14A CHECKED: Allen Liu DATE: AUG/04/2015 DRAWN: M.Liu PAGE: 4 OF 5 ERP: 1203000396



- 4. The information in this document applies to typical usage in consumer electronics applications. If customer's application has special reliability requirements or have life-threatening liabilities, such as automotive or medical usage, please consult with Kingbright representative for further assistance.
- 5. The contents and information of this document may not be reproduced or re-transmitted without permission by Kingbright.
- 6. All design applications should refer to Kingbright application notes available at http://www.kingbright.com/application_notes

DATE: AUG/04/2015 DRAWN: M.Liu