

Note: This datasheet may be out of date Please download the latest datasheet of DLW21SN900HQ2#from the official website of Murata Manufacturing

DLW21SN900HQ2#

"#" indicates a package specification code.







< List of part numbers with package codes > DLW21SN900HQ2L DLW21SN900HQ2B

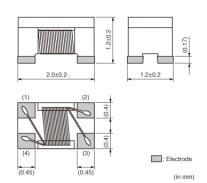


Appearance & Shape



Packaging Information





Packaging	Specifications	Minimum Order Quantity
L	180mm Embossed Tape	2000
В	Bulk(Bag)	500



Other Usage

For general

1 of 4

Attention

1. This datasheet is downloaded from the website of Murata Manufacturing Co., Ltd. Therefore, it's specifications are subject to change or our products in it may be discontinued without advance notice. Please check with our sales representatives or product engineers before ordering.

2. This datasheet has only typical specifications because there is no space for detailed specifications.

Therefore, please review our product specifications or consult the approval sheet for product specifications before ordering.





Note: This datasheet may be out of date Please download the latest datasheet of DLW21SN900HQ2#from the official website of Murata Manufacturing

DLW21SN900HQ2#

"#" indicates a package specification code.



- 1. Small size: 2.0x1.2x1.2mm
- 2. Common mode impedance items of 67, 90 and 120 ohm,

and they can be used for various differential signal lines,

- DLW21SN_HQ/DLW21SZ_HQ/DLW21SR_HQseries matches line impedance of 100 ohm line.
- 3. This series can suppress noise for the high-speed differential signal lines which are used in digital AVinterfaces, such as HDMl and DVI, without damage to the signal wave.
- 4. DLW21SR670HQ2 is designed to correct line impedance when ESD protection device is also used.

Applications

Common mode noise suppression of high speed differential signal lines for HDMI, DVI, USB2.0, IEEE1394, LVDS.

- 1. DVD Recorders
- 2. LCD TVs, LCD monitors
- 3. PCs

DLW21SR_HQSeries is suitable for receiver side of HDMI interface line.

2 of 4

Attention

1. This datasheet is downloaded from the website of Murata Manufacturing Co., Ltd. Therefore, it's specifications are subject to change or our products in it may be discontinued without advance notice. Please check with our sales representatives or product engineers before ordering.

2. This datasheet has only typical specifications because there is no space for detailed specifications.

Therefore, please review our product specifications or consult the approval sheet for product specifications before ordering



Note: This datasheet may be out of date Please download the latest datasheet of DLW21SN900HQ2#from the official website of Murata Manufacturing Co., Ltd.

DLW21SN900HQ2#

"#" indicates a package specification code.



Shape	SMD
Size Code (in mm)	2012
Size Code (in inch)	0805
Length	2.0mm
Length Tolerance	±0.2mm
Width	1.2mm
Width Tolerance	±0.2mm
Thickness	1.2mm
Thickness Tolerance	±0.2mm
Common Mode Impedance (at 100MHz)	90Ω
Common Mode Impedance (at 100MHz) Tolerance	±25%
Rated Current	280mA
Derating of Rated Current	No
Rated Voltage	20Vdc
Withstanding Voltage	50Vdc
DC Resistance(max.)	0.41Ω
DC Resistance	0.41Ω max.
Insulation Resistance(min.)	10ΜΩ
Operating Temperature Range	-40°C to 85°C
Mass(typ.)	0.011g
Number of Circuit	1

Operating Temperature Range(Self-temperature rise is included)	No
--	----

3 of 4

Attention

1. This datasheet is downloaded from the website of Murata Manufacturing Co., Ltd. Therefore, it's specifications are subject to change or our products in it may be discontinued without advance notice. Please check with our sales representatives or product engineers before ordering. 2.This datasheet has only typical specifications because there is no space for detailed specifications.

Therefore, please review our product specifications or consult the approval sheet for product specifications before ordering.



Co., Ltd.

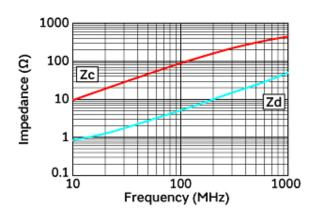
Note: This datasheet may be out of date

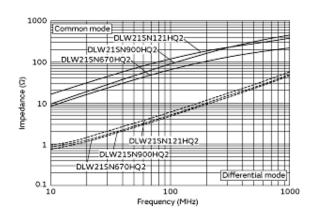
Please download the latest datasheet of DLW21SN900HQ2#from the official website of Murata Manufacturing

DLW21SN900HQ2#

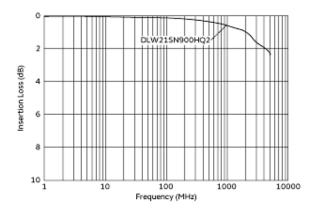
"#" indicates a package specification code.



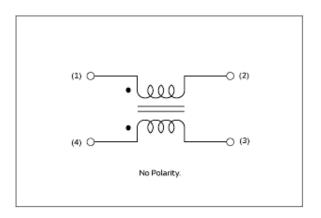




Impedance-Frequency Characteristics



Impedance-Frequency Characteristics (Main Items)



Differential Mode Transmission Characteristics (Typical Value)

Equivalent Circuit

4 of 4

Attention

1. This datasheet is downloaded from the website of Murata Manufacturing Co., Ltd. Therefore, it's specifications are subject to change or our products in it may be discontinued without advance notice. Please check with our sales representatives or product engineers before ordering.

2. This datasheet has only typical specifications because there is no space for detailed specifications.

Therefore, please review our product specifications or consult the approval sheet for product specifications before ordering.



muRata URL: https://www.murata.com/