

DC COMPONENTS CO., LTD.

RECTIFIER SPECIALISTS

R1200 THRU R3000

FEATURES

- * Low cost
- * Low leakage
- * Low forward voltage drop
- * High current capability

MECHANICAL DATA

* Case: Molded plastic

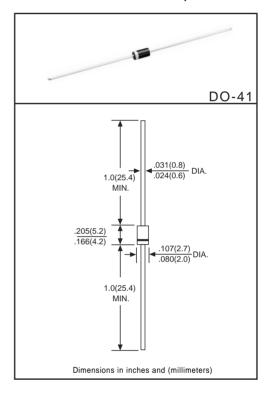
* Epoxy: UL 94V-0 rate flame retardant

* Lead: MIL-STD-202E, Method 208 guaranteed

* Polarity: Color band denotes cathode end

* Mounting position: Any * Weight: 0.35 gram

MAXIMUM RATINGS AND ELECTRICAL CHARACTERISTICS Rating at 25°C ambient tempature unless ohterwise specified Single phase, half wave 60 HZ, resistive or inductive load. For capacitive load, derate current by 20%.



		SYMBOL	R1200	R1500	R1800	R2000	R2500	R3000	UNITS
Maximum Recurrent Peak Reverse Voltage		VRRM	1200	1500	1800	2000	2500	3000	Volts
Maximum RMS Volts		VRMS	840	1050	1260	1400	1750	2100	Volts
Maximum DC Blocking Voltage		VDC	1200	1500	1800	2000	2500	3000	Volts
Maximum Average Forward Rectified Current at TA = 50°C		lo	500				200		mAmps
Peak Forward Surge Current, 8.3 ms single half sine-wave superimposed on rated load (JEDEC Method)		IFSM	30					Amps	
Maximum Instantaneous Forward Voltage at 0.5A/0.2A DC		VF		2.0	3.0		4.0	Volts	
Maximum DC Reverse Current	@TA = 25°C				5	5.0			uAmps
at Rated DC Blocking Voltage	@Ta =100°C	l _R			10	00			
Maximum Full Load Reverse Current Average, Full Cycle .375* (9.5mm) lead length at T L = 75°C			30					uAmps	
Typical Junction Capacitance (Note)		Сл	30					pF	
Operating and Storage Temperature Range		TJ, TSTG	-55 to + 175					°C	

NOTES: Measured at 1 MHz and applied reverse voltage of 4.0 volts.

REV-3,MAR,2017 1 www.dccomponents.com

RATING AND CHARACTERISTIC CURVES (R1200 THRU R3000)

FIG. 1 - TYPICAL FORWARD CURRNET DERATING CURVE

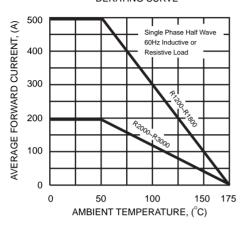


FIG. 2 - MAXIMUM NON-REPETITIVE FORWARD SURGE CURRENT

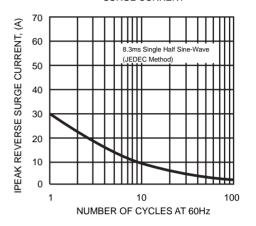
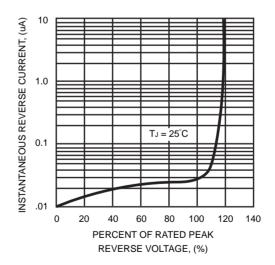


FIG. 3 - TYPICAL REVERSE CHARACTERISTICS



Disclaimer

Any Customer or user of this document or products described herein in such applications shall assume all risks of such use and will agree to hold *DC COMPONENTS* are harmless against all damages.

DC COMPONENTS' disclaims any and all liability arising out of the application or use of any product, including consequential or incidental damages. Statement regarding the suitability of products for certain types of applications are based on DC COMPONENTS's knowledge of typical requirements that are often placed on DC COMPONENTS products in generic applications. Such statements are not binding statements about the suitability of products for aparticular application. It is the customer's responsibility to validate that a particular product with the properties described in the product specification is suitable for use in a particular application.

DC COMPONENTS reserve the right to make modifications, enhancements, improvements, corrections or other changes without further notice to this document and any product described herein, and disclaim any and all liability for any errors, inaccuracies or incompleteness contained in any datasheet or in any other disclosure relating to any product. Parameters provided in datasheets and specifications may vary in different applications and performance may vary over time. All operating parameters, including typical parameters, must be validated for each customer application by the customer's technical experts. Product specifications do not expand or otherwise modify *DC COMPONENTS* sterms and conditions of purchase, including but not limited to the warranty expressed therein.

Unless otherwise in writing, *DC COMPONENTS* products are intended for use as general electronic components in standard applications (eg: Consumer electronic, Computer equipment, Office equipment, etc.), and not recommended for use in a high specific application where a failure or malfunction of the device could result in human injury or death (eg: Aerospace equipment, Submarine cables, Combustion equipment, Safety devices, Life support systems, etc.)

Customers using or selling *DC COMPONENTS* products not expressly indicated for use in such applications do so at their own risk. If customer intended to use *DC COMPONENTS* standard quality grade devices for applications not envisioned by *DC COMPONENTS*, please contact our sales representatives in advance.

