

### FEATURES:

- I/O Isolation 3000VAC
- Operating Temp: -40°C to +70°C
- Input: 165-264VAC, 47-63Hz, or 233-370 VDC
- No internal electrolytic capacitors
- Longer product life

- Class II Power supply
- Low no load consumption ≤ 0.3W

2 Watt | AC-DC / DC-DC Converter

• Continuous Short Circuit Protection

Series AME2-NJZ

• Over current Protection

Models Single output

Model	Input Voltage (VAC/Hz)	Input Voltage (VDC)	Temperature range (⁰C)	Output Voltage (V)	Output Current max (mA)	Maximum capacitive Load (µF)	Efficiency (%) 230 VAC
AME2-5SNJZ	165-264/47-63	233-370	-40 to +70	5	400	3000	70
AME2-12SNJZ	165-264/47-63	233-370	-40 to +70	12	167	1000	76
AME2-24SNJZ	165-264/47-63	233-370	-40 to +70	24	83	220	78

#### **Input Specifications**

Parameters	Conditions	Typical	Maximum	Units
Current (full lood)	165 VAC		30	mA
Current (full load)	230 VAC		25	mA
Inruch ourrent 2mg (cold start)	165 VAC	6		A
Inrush current <2ms (cold start)	230 VAC	10		A
Leakage current	230VAC/50Hz, rms	0.1		mA
External fuse	Recommended slow blow type	2		A

#### **Output Specifications**

Parameters	Conditions	Typical	Maximum	Units
Voltage accuracy	Full Load	±2		%
Line regulation	LL-HL, Full Load	±1		%
Load regulation	10% - 100% load, nominal input	±1		%
Minimum load		10		%
Ripple & Noise	20MHz bandwidth	50	150	mV p-p
Hold up time	165VAC	8		me
	230VAC	16		ms

#### **Isolation Specifications**

Parameters	Conditions	Typical	Rated	Units
Tested I/O voltage	60 sec		3000	VAC
Isolation Resistance		>1000		MΩ

#### **General Specifications**

Parameters	Conditions	Typical	Maximum	Units	
Switching frequency		115		KHz	
Over Current protection	Auto recovery	≥110		% of lout	
Short circuit protection	Hiccup, Auto recovery, Continuous				
Operating temperature*	No derating	-40 to +70		°C	
Storage temperature		-40 to +105		°C	
Temperature coefficient		±0.01		%/°C	
Maximum Case temperature			100	°C	
Humidity	Non condensing		95	% RH	
Case material	Plastic resin (flammability to UL 94V-0)				
Weight	25		g		
Cooling	Free air convection				
Dimensions (L x W x H)	1.46 x 0.96 x 0.71 (37.00 x 24.50 x 18.00mm)				
MTBF	> 300,000 hrs (MIL-HDBK -217F, t=+25oC)/Full Load				

NOTE: All specifications in this datasheet are measured at an ambient temperature of 25°C, humidity<75%, nominal input voltage and at rated output load unless otherwise specified.

\* Sufficient air space around is needed.



#### Safety Specifications

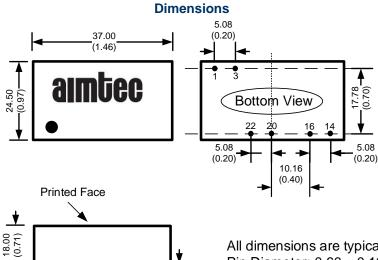
# **Series AME2-NJZ**

## 2 Watt | AC-DC / DC-DC Converter

Parameters				
	Information technology Equipment	IEC/EN/UL 60950-1		
	EMI - Conducted and radiated emission	EN55022, class B		
	Electrostatic Discharge Immunity	IEC 61000-4-2, Contact:±6KV/Air:±8KV, Criteria B		
Standards	RF, Electromagnetic Field Immunity	IEC 61000-4-3, 10V/m, Criteria A		
	Electrical Fast Transient/Burst Immunity	IEC 61000-4-4, ±2KV, Criteria B, with application circuit		
	Surge Immunity(1KV)	IEC 61000-4-5, ±1KV/±2KV, Criteria B, with application circuit		
	RF, Conducted Disturbance Immunity	IEC 61000-4-6, 10Vrms, Criteria A		
	Power frequency Magnetic Field Immunity	IEC 61000-4-8, 10A/m, Criteria A		
	Voltage dips, Short Interruptions Immunity	IEC 61000-4-11, 0-70%, Criteria B		

#### **Pin Out Specifications**

Pin	Single
1	AC Input (L)
3	AC Input (N)
14	-V Output
16	+V Output
20	+V Cap
22	-V Cap

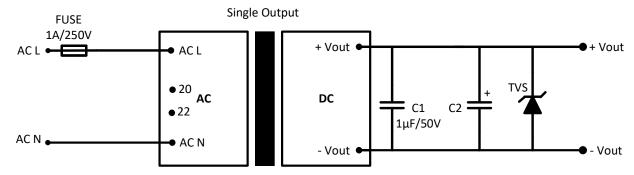


¥

4.10 (0.16)

All dimensions are typical: millimeters (inches) Pin Diameter:  $0.60 \pm 0.10 (0.02 \pm 0.004)$ Case Tolerance:  $\pm 0.5 (\pm 0.02)$ 

#### Application circuit for Vin: 165-264VAC



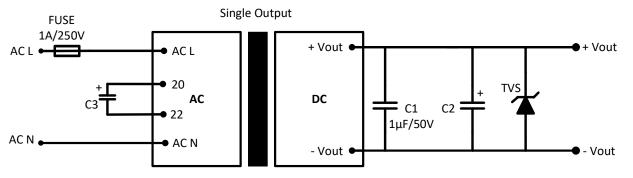
4

0.60

\*GND connection not allowed

#### Application circuit for Vin: 85-264VAC





\*GND connection not allowed

Model	C2	C3	TVS
5 Vout	100 µF / 35V		7V
12 Vout	68 µF / 35V	4.7 µF / 400V	20V
24 Vout	47 µF / 35V		30V

**NOTE: 1.** Datasheets are updated as needed and as such, specifications are subject to change without notice. Once printed or downloaded, datasheets are no longer controlled by Aimtec; refer to www.aimtec.com for the most current product specifications. **2.** Product labels shown, including safety agency certifications on labels, may vary based on the date manufactured. **3.** Mechanical drawings and specifications are for reference only. **4.** All specifications are measured at an ambient temperature of 25°C, humidity<75%, nominal input voltage and at rated output load unless otherwise specified. **5.** Aimtec may not have conducted destructive testing or chemical analysis on all internal components and chemicals at the time of publishing this document. CAS numbers and other limited information are considered proprietary and may not be available for release. **6.** This product is not designed for use in critical life support systems, equipment used in hazardous environments, nuclear control systems or other such applications which necessitate specific safety and regulatory standards other the ones listed in this datasheet. **7.** Warranty is in accordance with Aimtec's standard Terms of Sale available at www.aimtec.com.