10 potentiometer Main FEATURES



MECHANICAL SPECIFICATIONS

 Mechanical rotation angle: 	235° ± 5°
- Electrical rotation angle:	220° ± 20°
– Torque:	0.4 to 2 Ncm. (0.6 to 2.7 in-oz)
- Stop torque:	> 5 Ncm. (>7 in-oz)
– Life*:	Up to 10K cycles

* Others upon request

HOW TO ORDER

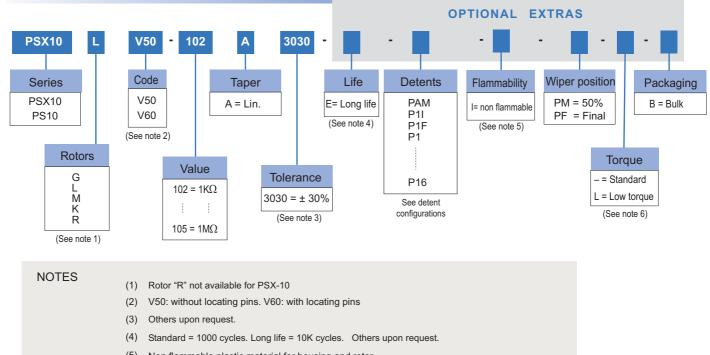
- -Specifically designed for leadfree reflow soldering processes (excellent performance).
- Carbon resistive element.
- IP54 protection according to IEC 60529.
- Full traceability.
- Moisture sensitivity level 1 (PS-10).
- Embossed tape according to IEC 60286-3:2007.
- Wiper positioned at initial, 50% or fully clockwise.
- Also upon request:
 - Self extinguishable plastic UL 94V-0 (PS-10).
 - Long life model for low cost control potentiometer applications.
 - · Mechanical detents.
 - · Low torque versions.
 - · Locating pins for accurate PCB positioning.
 - · Shafts and knobs.

ELECTRICAL SPECIFICATIONS

- Value*: $1k\Omega$ to $1M\Omega$
- Tolerance*: ± 30%
- Taper*: Linear
- Nominal Power: 0.15W @ 50°C (122°F)
- Operating temperature: PSX-10: -25°C + 70°C PS-10: -40°C + 85°C

PIHER

- Residual resistance: ≤ 5.10⁻³ Rn
- Equivalent Noise Resistance: ≤ 3% Rn



- (5) Non flammable plastic material for housing and rotor.
- Low Torque: ≤1.5Ncm. No detent option available for low torque models (6)

HOW TO ORDER CUSTOM DRAWING

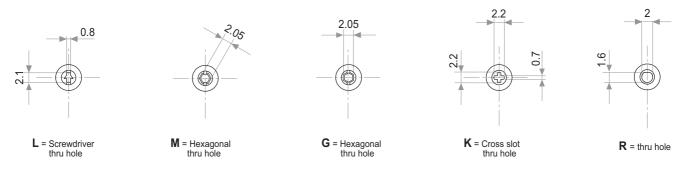
STANDARD OPTIONS

PS(X)-10LV50 + DRAWING NUMBER (Max. 16 characters)

This way of ordering should be used for options which are not included in the "How to order" standard and optional extras.

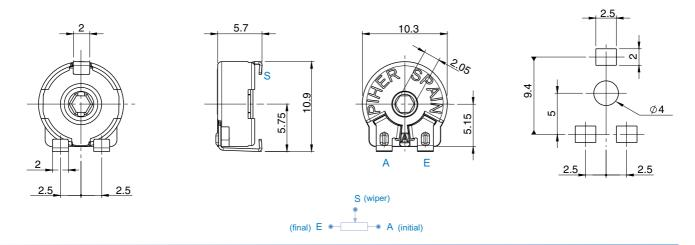
	PSX-10	PS-10
Detents	None	None
Rotor colour	Black	Dark grey
Housing colour	Black	Dark grey
Wiper position	Initial	Initial
Torque	Standard	Standard
Packing	Reel	Reel
Life	1000 cycles	1000 cycles

ROTORS

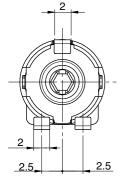


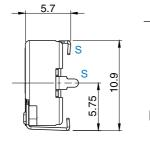
Note: wipers are shown positioned at 50%

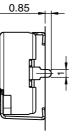
DIMENSIONS (V50 version)

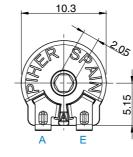


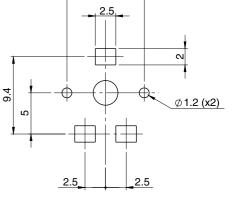
DIMENSIONS (V60 version - with centering pins)










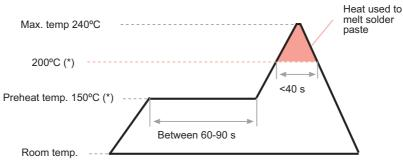


9.4

Download the STEP file here: https://piher.net/piher/?p=909



PSX-10 RECOMMENDED REFLOW PROFILE



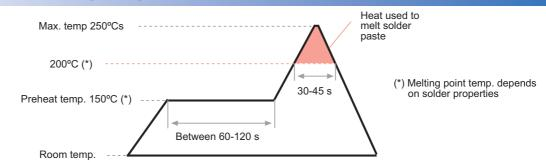
(*) Melting point temp. depends on solder properties

The recommended reflow profile is provided as a guideline. Optimal profile may differ due to oven type, assembly layout or other design or process variables. Customers should verify actual device performance in their specific application and reflow process. Please contact Piher if you require additional support.

PSX-10 TESTS		VARIATIONS
ELECTRICAL LIFE	1.000 h. @ 50°C; 0.15 W	±10%
MECHANICAL LIFE (CYCLES)*	1000 @ 10 CPM15 CPM	±10 %
TEMPERATURE COEFFICIENT	–25°C; +70°C	±1000 ppm
THERMAL CYCLING	16 h. @ 85°C; 2h. @ −25°C	±5 %
DAMP HEAT	500 h. @ 40°C @ 95% HR	±15 %
VIBRATION (for each plane X,Y,Z)	2 h. @ 10 Hz 55 Hz.	±3 %

* Tests at room temperature. Other life cycles upon request. NOTE: Out of range values may not comply these results. Please confirm with the factory all the information before designing in.

PS-10 RECOMMENDED REFLOW PROFILE



The recommended reflow profile is provided as a guideline. Optimal profile may differ due to oven type, assembly layout or other design or process variables. Customers should verify actual device performance in their specific application and reflow process. Please contact Piher if you require additional support.

PS-10 TESTS		VARIATIONS
ELECTRICAL LIFE	1.000 h. @ 50°C; 0.15 W	±10%
MECHANICAL LIFE (CYCLES)*	500 @ 10 CPM15 CPM	±10 %
TEMPERATURE COEFFICIENT	–40°C; +85°C	±1500 ppm
	–25°C; +70°C	±1000 ppm
THERMAL CYCLING	16 h. @ 90°C; 2h. @ −40°C	±5 %
DAMP HEAT	500 h. @ 40°C @ 95% HR	±15 %
VIBRATION (for each plane X,Y,Z)	2 h. @ 10 Hz 55 Hz.	±3 %

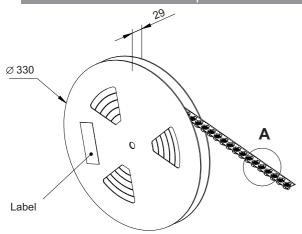
* Tests at room temperature. Other life cycles upon request.

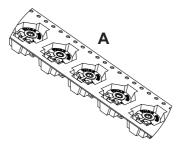
NOTE: Out of range values may not comply these results. Please confirm with the factory all the information before designing in.

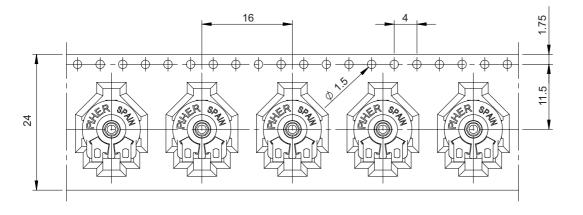
PACKAGING

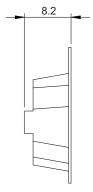
BULK: 500pcs / per Box (80 x 85 x 185 mm.)












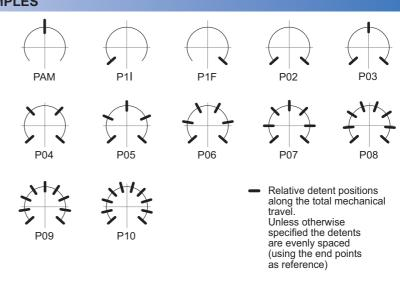


DETENT CONFIGURATIONS EXAMPLES

This innovative PT's with detents family has been specifically developed to allow the integration of otherwise large and expensive external mechanisms into the body of the majority of the 6, 10 & 15 mm. potentiometer series thus allowing a high range of configurations: special tapers, tolerances, linearity, cut track, etc.

This detent design not only adds a "click" sensation of position, but also offers enormous savings in both cost and space for any given application.

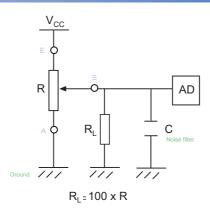
Detent number and positions can be made or fitted to the customer needs or preferences.



NOTES FOR DETENTED VERSIONS:

- (1) Some configurations may have a longer leadtime.
- (2) Standard mechanical life is 500 cycles.
- $^{(3)}$ Long life versions are available under request and have the following characteristics at T^a:
 - Potentiometers with 1 to 3 detents: up to 10K cycles
 - Potentiometers with 4 and more detents: up to 5K cycles
- (4) Detent torque can vary from 1.2 to 2.5 times the standard potentiometer torque.
- (5) Different output voltage values can be matched at each detent position (under request).

Piher potentiometer's recommended connection circuit for a position sensor or control application. (voltage divider circuit electronic design).



Disclaimer

The product information in this catalogue is for reference purposes. Please consult for the most up to date and accurate design information.

Piher Sensors & Controls S.A., its affiliates, agents, and employees, and all persons acting on its or their behalf (collectively, "Piher"), disclaim any and all liability for any errors, inaccuracies or incompleteness contained herein or in any other disclosure relating to any product described herein.

Piher disclaims any and all liability arising out of the use or application of any product described herein or of any information provided herein to the maximum extent permitted by law. The product specifications do not expand or otherwise modify Piher's terms and conditions of sale, including but not limited to the warranty expressed therein, which apply to these products.

No licence, express or implied, by estoppel or otherwise, to any intellectual property rights is granted by this document or by any conduct of Piher.

The products shown herein are not designed for use in medical, life-saving, or life-sustaining applications unless otherwise expressly indicated. Customers using or selling Piher products not expressly indicated for use in such applications do so entirely at their own risk and agree to fully indemnify Piher for any damages arising or resulting from such use or sale. Please contact authorised Piher personnel to obtain written terms and conditions regarding products designed for such applications.

Product names and markings noted herein may be trademarks of their respective owners.

Information contained in and/or attached to this catalogue may be subject to export control regulations of the European Community, USA, or other countries. Each recipient of this document is responsible to ensure that usage and/or transfer of any information contained in this document complies with all relevant export control regulations. If you are in any doubt about the export control restrictions that apply to this information, the search remediately. For any Piher Exports, Note: All products / technologies are EAR99 Classified commodities. Exports from the United States are in accordance with the Export Administration Regulations. Diversion contrary to US law is prohibited.

All Piher products can be adapted to meet customer's requirements. Please always use the latest updated datasheets published at our website www.piher.net.



