
7 mm Diameter Miniature Single-Turn Cermet Trimmer



click logo to get started

www.vishay.com

DESIGN SUPPORT TOOLS

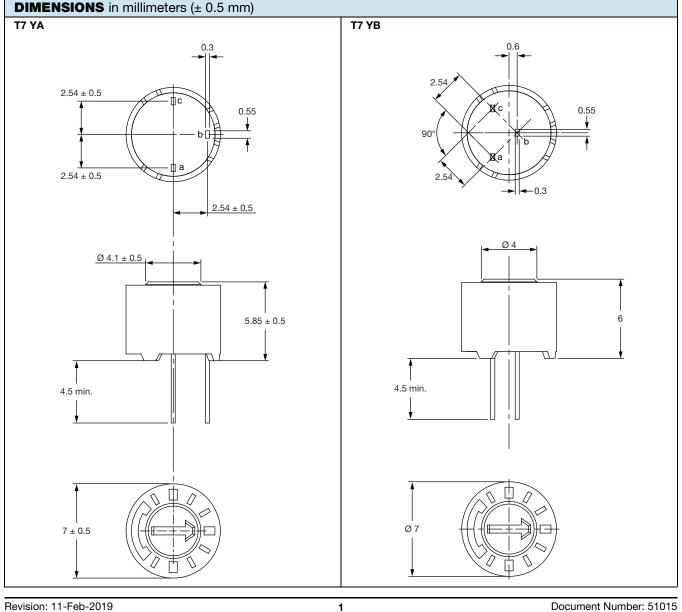


ISHA

A dust sealed plastic case protecting a quality cermet track guarantees high performance and proven reliability. Adjustments are made easier by the clear scale readings. T7 is ideally suited to all industrial applications.

FEATURES

- Industrial grade
- 0.5 W at 70 °C
- Tests according to CECC 41100 or IEC 60393-1
- Low temperature coefficient (100 ppm/K typical)
- Wide resistance range (10 Ω to 2.2 MΩ)
- · Easy to read scale
- 7 mm (0.275") diameter
- · Material categorization: for definitions of compliance please see www.vishay.com/doc?99912



Revision: 11-Feb-2019

For technical questions, contact: sferpottrimmers@vishay.com

Document Number: 51015

RoHS COMPLIANT

THIS DOCUMENT IS SUBJECT TO CHANGE WITHOUT NOTICE. THE PRODUCTS DESCRIBED HEREIN AND THIS DOCUMENT ARE SUBJECT TO SPECIFIC DISCLAIMERS, SET FORTH AT www.vishav.com/doc?91000

www.vishay.com

VISHAY

Vishay Sfernice

| ELECTRICAL SPECIFIC | ATIONS | | | |
|--|-------------------------------|--|--|--|
| Resistive element | | Cermet | | |
| Electrical travel | | 270° ± 15° | | |
| Resistance range | 10 Ω to 2.2 M Ω | | | |
| Standard series E3 | | 1 - 2.2 - 4.7 and on request 1 - 2 - 5 | | |
| Tolerance standard | standard | ± 20 % | | |
| | on request | ± 10 % | | |
| Power rating | linear | 0.5 W at 85 °C | | |
| Circuit diagram | | $ \begin{array}{c} a \\ (1) \\ b \\ (2) \\ \end{array} $ | | |
| Temperature coefficient | | See Standard Resistance Element Data | | |
| Limiting element voltage (linear law) | | 250 V | | |
| Contact resistance variation | | 3 % or 3 Ω | | |
| Contact resistance variation | | | | |
| Contact resistance variation End resistance (typical) | | 1 Ω | | |
| | | 1 Ω 1000 V | | |

| MECHANICAL SPECIFICATIONS | | | |
|-----------------------------|----------------------|--|--|
| Mechanical travel | 300° ± 5° | | |
| Operating torque (max. Ncm) | 1.5 | | |
| End stop torque (max. Ncm) | 3 | | |
| Unit weight (max. g) | 0.5 | | |
| Terminals | SnAg alloy (code e2) | | |

| ENVIRONMENTAL SPECIFICATIONS | | |
|------------------------------|--|--|
| Temperature range | -55 °C to +125 °C | |
| Climatic category | 55/100/56 | |
| Sealing | IP64 For board cleaning, Vishay recommends testing before usage. Water immersion is forbidden. Ultrasonic may cause component damage or failure. | |

Revision: 11-Feb-2019

2

Document Number: 51015



Vishay Sfernice

Τ7

| PERFORMANCES | | | | |
|--------------------------|--|---|---|--|
| TESTS | | TYPICAL VALUES AND DRIFTS | | |
| 12313 | CONDITIONS | ∆ R⊺/R⊺ (%) | ∆ R₁₋₂/R₁₋₂ (%) | |
| Load life | 1000 h at rated power 90'/30' - ambient temperature 70 °C | ± 3 % Contact resistance variation: < 3 % Rn | ±4 % | |
| | Phase A dry heat 100 °C | | ± 3 % | |
| Climatia acquerca | Phase B damp heat | ± 2 % | | |
| Climatic sequence | Phase C cold -55 °C | ± 2 70 | | |
| | Phase D damp heat 5 cycles | | | |
| Long term damp heat | 56 days | $\begin{array}{c} \pm 2 \ \% \\ \mbox{Dielectric strength: } 1000 \ V_{RMS} \\ \mbox{Insulation resistance: } > 10^4 \ M\Omega \end{array}$ | ±3% | |
| Rapid temperature change | 5 cycles -55 °C at +125 °C | ± 1 % | $\begin{array}{l} \Delta V_{1\text{-}2} / \Delta V_{1\text{-}3} \\ \leq \pm 2 \ \% \end{array}$ | |
| | 50 g - 11 ms | | | |
| Shock | 3 successive shocks | ± 0.5 % | ±1% | |
| | in 3 directions | | | |
| Vibration | 10 Hz to 55 Hz 0.75 mm or 10 g during 6 h | ± 0.5 % | $\begin{array}{l} \Delta V_{1\text{-}2} / \Delta V_{1\text{-}3} \\ \leq \pm 1 \ \% \end{array}$ | |
| | | ± 3 % | | |
| Rotational life | 200 cycles | Contact resistance variation: < 3 % Rn | | |

Note

• Nothing stated herein shall be construed as a guarantee of quality or durability

| STANDARD RESISTANCE ELEMENT DATA | | | | | |
|----------------------------------|--|------|--------------------|-------------------|--|
| STANDARD | LINEAR LAW | | | TYPICAL TCR | |
| RESISTANCE VALUES | MAX. POWER AT 85 °C MAX. WORKING VOLTA | | MAX. WIPER CURRENT | -55 °C to +125 °C | |
| Ω | W | v | mA | ppm/°C | |
| 10 | 0.5 | 2.2 | 224 | | |
| 22 | 0.5 | 3.3 | 150 | | |
| 47 | 0.5 | 4.8 | 103 | | |
| 100 | 0.5 | 7.0 | 70 | | |
| 220 | 0.5 | 10.5 | 47 | | |
| 470 | 0.5 | 15.3 | 32 | | |
| 1K | 0.5 | 22.4 | 22 | | |
| 2.2K | 0.5 | 33.2 | 15 | | |
| 4.7K | 0.5 | 48.5 | 10 | ± 100 | |
| 10K | 0.5 | 70.7 | 7.0 | | |
| 22K | 0.5 | 105 | 4.8 | | |
| 47K | 0.5 | 153 | 3.2 | | |
| 100K | 0.5 | 224 | 2.2 | | |
| 220K | 0.28 | 250 | 1.1 | | |
| 470K | 0.13 | 250 | 1.53 | | |
| 1M | 0.06 | 250 | 0.25 | | |
| 2.2M | 0.028 | 250 | 0.11 | | |

MARKING

Vishay trademark

Model

• YA or YB style

• Ohmic value (in Ω, kΩ, MΩ)

Manufacturing date

• Marking of terminal: 3

Revision: 11-Feb-2019

3

Document Number: 51015

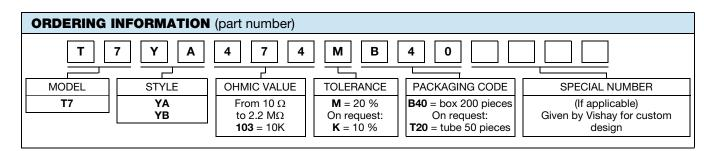


Vishay Sfernice

Τ7

PACKAGING

- In box of 200 pieces, code B40
- On request: In tube of 50 pieces, code T20 (TU50)



| DESCRIPTIO | N (for informatio | n only) | | | | |
|------------|-------------------|---------|-----------|---------|-----------|-------------|
| T7 | YA | 470K | 20 % | | ВО | e2 |
| MODEL | STYLE | VALUE | TOLERANCE | SPECIAL | PACKAGING | LEAD FINISH |

| RELATED DOCUMENTS | | | |
|---|--------------------------|--|--|
| APPLICATION NOTES | | | |
| Potentiometers and Trimmers | www.vishay.com/doc?51001 | | |
| Guidelines for Vishay Sfernice Resistive and Inductive Components | www.vishay.com/doc?52029 | | |



Vishay

Disclaimer

ALL PRODUCT, PRODUCT SPECIFICATIONS AND DATA ARE SUBJECT TO CHANGE WITHOUT NOTICE TO IMPROVE RELIABILITY, FUNCTION OR DESIGN OR OTHERWISE.

Vishay Intertechnology, Inc., its affiliates, agents, and employees, and all persons acting on its or their behalf (collectively, "Vishay"), disclaim any and all liability for any errors, inaccuracies or incompleteness contained in any datasheet or in any other disclosure relating to any product.

Vishay makes no warranty, representation or guarantee regarding the suitability of the products for any particular purpose or the continuing production of any product. To the maximum extent permitted by applicable law, Vishay disclaims (i) any and all liability arising out of the application or use of any product, (ii) any and all liability, including without limitation special, consequential or incidental damages, and (iii) any and all implied warranties, including warranties of fitness for particular purpose, non-infringement and merchantability.

Statements regarding the suitability of products for certain types of applications are based on Vishay's knowledge of typical requirements that are often placed on Vishay products in generic applications. Such statements are not binding statements about the suitability of products for a particular application. It is the customer's responsibility to validate that a particular product with the properties described in the product specification is suitable for use in a particular application. Parameters provided in datasheets and / or specifications may vary in different applications and performance may vary over time. All operating parameters, including typical parameters, must be validated for each customer application by the customer's technical experts. Product specifications do not expand or otherwise modify Vishay's terms and conditions of purchase, including but not limited to the warranty expressed therein.

Hyperlinks included in this datasheet may direct users to third-party websites. These links are provided as a convenience and for informational purposes only. Inclusion of these hyperlinks does not constitute an endorsement or an approval by Vishay of any of the products, services or opinions of the corporation, organization or individual associated with the third-party website. Vishay disclaims any and all liability and bears no responsibility for the accuracy, legality or content of the third-party website or for that of subsequent links.

Except as expressly indicated in writing, Vishay products are not designed for use in medical, life-saving, or life-sustaining applications or for any other application in which the failure of the Vishay product could result in personal injury or death. Customers using or selling Vishay products not expressly indicated for use in such applications do so at their own risk. Please contact authorized Vishay personnel to obtain written terms and conditions regarding products designed for such applications.

No license, express or implied, by estoppel or otherwise, to any intellectual property rights is granted by this document or by any conduct of Vishay. Product names and markings noted herein may be trademarks of their respective owners.