LED Holder straight or angled with 3 mm and 5 mm LED



LED green angled LED red angled





See below: Approvals and Compliances

Weblinks

product

Description

- Frontpanel and PCB Mounting

- Terminals angled or straight

- For 3 mm or 5 mm LED's

Technical Data

-25 to 85 °C
-55 to 100 °C
235 °C / 2 sec acc. to IEC 60068-2-
20 , Test Ta, method 1
260 °C / 5 sec acc. to IEC 60068-2-
20 , Test Tb, method 1A

Material	
Socket	Thermoplastic
LED	
LED	Technical data LED see separate table

pdf data sheet, html datasheet, CAD-Drawings, Detailed request for

Technical Data LED

	LED red	LED green	LED yellow
Let-through courrent DC IF max.	30 mA	30 mA	30 mA
Power Loss PV max.	100 mW	100 mW	100 mW
Forward voltage	typ. 2.0 V; max. 3.0 V	typ. 2.4 V; max. 3.0 V	typ. 2.4 V; max. 3.0 V
Luminous intensity	min. 6.3 mcd; typ. 10 mcd	min. 6.3 mcd; typ. 10 mcd	min. 6.3 mcd; typ. 12 mcd
Viewing angle	60°	60°	60°
Peak wave lenght	typ. 635 nm	typ. 565 nm	typ. 585 nm
Reverse voltage	typ. 15 V	typ. 15 V	typ. 15 V

Approvals and Compliances

Detailed information on product approvals, code requirements, usage instructions and detailed test conditions can be looked up in Details about Approvals

SCHURTER products are designed for use in industrial environments. They have approvals from independent testing bodies according to national and international standards. Products with specific characteristics and requirements such as required in the automotive sector according to IATF 16949, medical technology according to ISO 13485 or in the aerospace industry can be offered exclusively with customer-specific, individual agreements by SCHURTER.

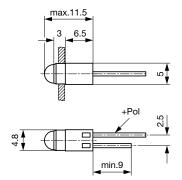
Compliances

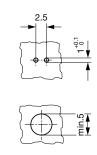
The product complies with following Guide Lines

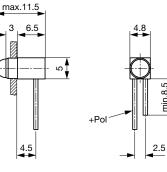
Identification	Details	Initiator	Description
RoHS	RoHS	SCHURTER AG	Directive RoHS 2011/65/EU, Amendment (EU) 2015/863
REACH	REACH	SCHURTER AG	On 1 June 2007, Regulation (EC) No 1907/2006 on the Registration, Evaluation, Authorization and Restriction of Chemicals 1 (abbreviated as "REACH") entered into force.

Dimension [mm] SRL straight 3 mm

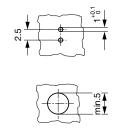
SRL angled, parallel contacts 3 mm



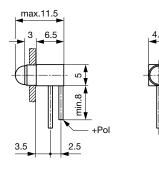


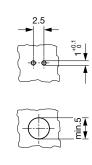


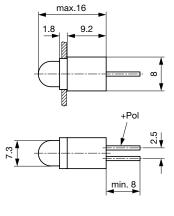
min.8.5



SRL angled 3 mm







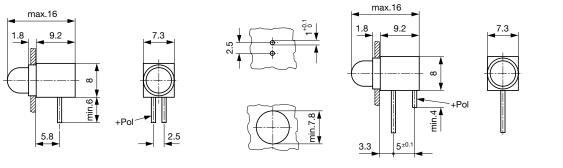


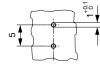


SRL angled, parallel contacts 5 mm

SRL angled 5 mm

SRL straight 5 mm







Diameter LED	Terminal direction	Color LED	Order Number	
5 mm	straight	red	0035.1260	
5 mm	straight	green	0035.1261	
5 mm	straight	yellow	0035.1262	
5 mm	angled - not parallel to the illumination axis	red	0035.1270	
5 mm	angled - not parallel to the illumination axis	green	0035.1271	
5 mm	angled - not parallel to the illumination axis	yellow	0035.1272	
5 mm	angled - parallel to the illumi- nation axis	red	0035.1280	
5 mm	angled - parallel to the illumi- nation axis	green	0035.1281	
5 mm	angled - parallel to the illumi- nation axis	yellow	0035.1282	
3 mm	straight	red	0035.1340	
3 mm	straight	green	0035.1341	
3 mm	straight	yellow	0035.1342	
3 mm	angled - not parallel to the illumination axis	red	0035.1350	
3 mm	angled - not parallel to the illumination axis	green	0035.1351	
3 mm	angled - not parallel to the illumination axis	yellow	0035.1352	
3 mm	angled - parallel to the illumi- nation axis	red	0035.1360	
3 mm	angled - parallel to the illumi- nation axis	green	0035.1361	
3 mm	angled - parallel to the illumi- nation axis	yellow	0035.1362	
3 mm	angled - not parallel to the illumination axis	without	0035.1370	

Most Popular.

Availability for all products can be searched real-time:https://www.schurter.com/en/Stock-Check/Stock-Check-Stock-

Packaging unit 100 pcs