Taiwan Semiconductor

1A, 50V - 1000V Fast Surface Mount Rectifier

FEATURES

- Glass passivated chip junction
- Ideal for automated placement
- Fast switching for high efficiency
- Moisture sensitivity level: level 1, per J-STD-020
- RoHS Compliant
- Halogen-free according to IEC 61249-2-21

APPLICATIONS

- DC to DC converter
- Switching mode converters and inverters
- Lighting application
- Snubber
- General purpose

MECHANICAL DATA

- Case: DO-214AC (SMA)
- Molding compound meets UL 94V-0 flammability rating
- Terminal: Matte tin plated leads, solderable per J-STD-002
- Meet JESD 201 class 2 whisker test
- Polarity: Indicated by cathode band
- Weight: 0.060g (approximately)

KEY PARAMETERS			
PARAMETER	VALUE	UNIT	
I _F	1	А	
V _{RRM}	50 - 1000	V	
I _{FSM}	30	А	
T _{J MAX}	150	°C	
Package	DO-214AC (SMA)		
Configuration	Single die		





DO-214AC (SMA)



ABSOLUTE MAXIMUM RATINGS (T _A = 25°C unless otherwise noted)									
PARAMETER	SYMBOL	RS1A	RS1B	RS1D	RS1G	RS1J	RS1K	RS1M	UNIT
Marking code on the device		RS1A	RS1B	RS1D	RS1G	RS1J	RS1K	RS1M	
Repetitive peak reverse voltage	V_{RRM}	50	100	200	400	600	800	1000	V
Reverse voltage, total rms value	V _{R(RMS)}	35	70	140	280	420	560	700	V
Forward current	I _F				1				Α
Peak forward surge current, 8.3ms single half sine wave superimposed on rated load	I _{FSM}				30				A
Junction temperature	TJ			- :	55 to +15	50			°C
Storage temperature	T _{STG}			- :	55 to +15	50			°C



THERMAL PERFORMANCE				
PARAMETER	SYMBOL	ТҮР	UNIT	
Junction-to-ambient thermal resistance	R _{eja}	105	°C/W	
Junction-to-case thermal resistance	R _{eJC}	32	°C/W	

ELECTRICAL SPECIFICATIONS ($T_A = 25^{\circ}C$ unless otherwise noted)						
PARAMETER		CONDITIONS	SYMBOL	ТҮР	MAX	UNIT
Forward voltage ⁽¹⁾		$I_F = 1A, T_J = 25^{\circ}C$	V _F	-	1.3	V
Reverse current @ rated $V_R^{(2)}$		$T_J = 25^{\circ}C$	I _R	-	5	μA
		T _J = 125°C		-	50	μA
Junction capacitance		1MHz, V _R = 4.0V	CJ	10	-	pF
Reverse recovery time	RS1A RS1B RS1D RS1G	I _F = 0.5A, I _R = 1.0A, I _{rr} = 0.25A	t _{rr}	-	150	ns
	RS1J			-	250	ns
	RS1K RS1M			-	500	ns

Notes:

- 1. Pulse test with PW = 0.3ms
- 2. Pulse test with PW = 30ms

ORDERING INFORMATION				
ORDERING CODE ⁽¹⁾	PACKAGE	PACKING		
RS1x	DO-214AC (SMA)	7,500 / Tape & Reel		

Notes:

1. "x" defines voltage from 50V(RS1A) to 1000V(RS1M)



INSTANTANEOUS REVERSE CURRENT (µA)

CHARACTERISTICS CURVES

 $(T_A = 25^{\circ}C \text{ unless otherwise noted})$

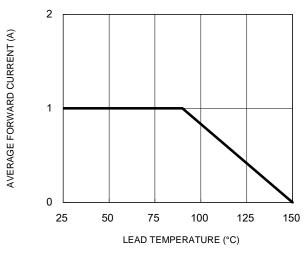
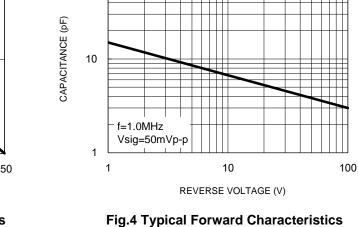
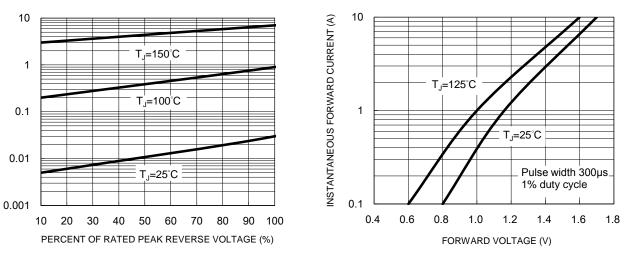


Fig.1 Forward Current Derating Curve

Fig.3 Typical Reverse Characteristics



100



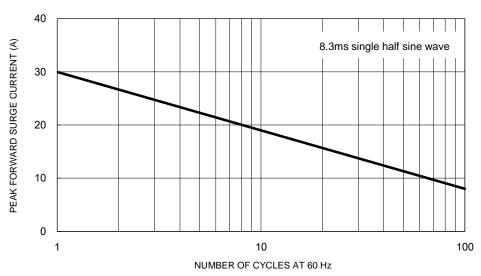


Fig.5 Maximum Non-Repetitive Forward Surge Current

Fig.2 Typical Junction Capacitance



CHARACTERISTICS CURVES

 $(T_A = 25^{\circ}C \text{ unless otherwise noted})$

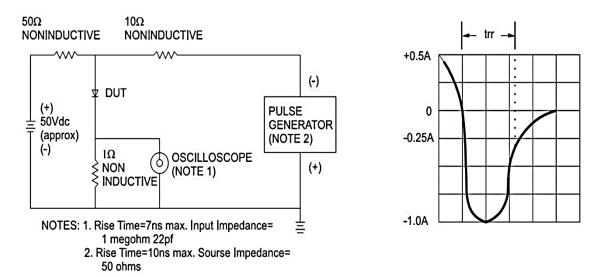
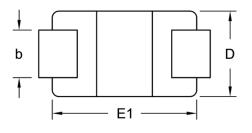


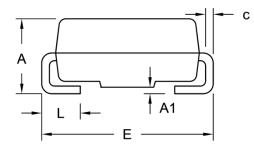
Fig.6 Reverse Recovery Time Characteristic and Test Circuit Diagram



PACKAGE OUTLINE DIMENSIONS

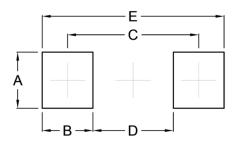
DO-214AC (SMA)





DIM.	Unit (mm)		Unit (inch)	
	Min.	Max.	Min.	Max.	
A	1.99	2.50	0.078	0.098	
A1	0.10	0.20	0.004	0.008	
b	1.27	1.58	0.050	0.062	
с	0.15	0.31	0.006	0.012	
D	2.29	2.83	0.090	0.111	
E	4.95	5.33	0.195	0.210	
E1	4.06	4.60	0.160	0.181	
L	0.90	1.41	0.035	0.056	

SUGGESTED PAD LAYOUT



Symbol	Unit (mm)	Unit (inch)
A	1.68	0.066
В	1.52	0.060
С	3.93	0.155
D	2.41	0.095
E	5.45	0.215

MARKING DIAGRAM



P/N	= Marking Code
G	= Green Compound
YW	= Date Code

= Factory Code F



Taiwan Semiconductor

Notice

Specifications of the products displayed herein are subject to change without notice. TSC or anyone on its behalf, assumes no responsibility or liability for any errors or inaccuracies.

Purchasers are solely responsible for the choice, selection, and use of TSC products and TSC assumes no liability for application assistance or the design of Purchasers' products.

Information contained herein is intended to provide a product description only. No license, express or implied, to any intellectual property rights is granted by this document. Except as provided in TSC's terms and conditions of sale for such products, TSC assumes no liability whatsoever, and disclaims any express or implied warranty, relating to sale and/or use of TSC products including liability or warranties relating to fitness for a particular purpose, merchantability, or infringement of any patent, copyright, or other intellectual property right.

The products shown herein are not designed for use in medical, life-saving, or life-sustaining applications. Customers using or selling these products for use in such applications do so at their own risk and agree to fully indemnify TSC for any damages resulting from such improper use or sale.