

12V / 1A Wall mounted type AC/DC adaptor



■ Features:

- Universal AC input / Full range
- ErP step II / CEC level VI compliance
 - MTBF > 100.000 h
- Protections: Overload / Short circuit / Over Voltage











MODEL	POSC12100A-2555	
OUTPUT		
Rated Voltage	12V	
Rated Current	1A	
Current Range	0 ÷ 1A	
Rated Power	12W	
Line Regulation	± 5%	
Load Regulation	± 5%	
Tolerance [3]	± 8%	
Ripple & Noise (max.) [2]	200mV _{P-P}	
Rise Time [4]	100ms / 230VAC at 10% to 90% load	
Hold up Time (typ.)	3ms / 230VAC at full load	

INPUT	
Voltage Range	90 ÷ 264VAC
Frequency Range	47 ÷ 63Hz
Efiiciency (typ.)	82.96% - Input115/230Vac / Average(25%+50%+75%+100%)/4
AC Current (typ.)	0.4A / 230VAC
No load Power Consumption (max.)	<0.10W

PROTECTIONS	
Overload	1.1A-1.8A
	Auto-recovery.
Short Circuit	Type: hiccup mode, auto-recovery.
Over Voltage	Type: auto-recovery.



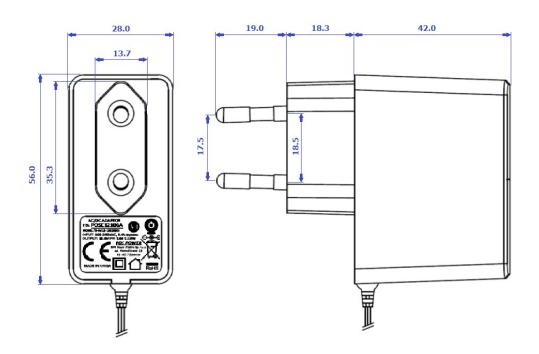
12V / 1A Wall mounted type AC/DC adaptor

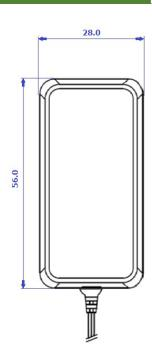
WORKING ENVIRONMENT		
Working Temperature	-5°C ÷ 40°C	
Working Humidity	5 ÷ 95% RH non-condensing	
Storage Temperature and Humidity	-40°C ÷ 85°C, 5 ÷ 90% RH non-condensing	

SAFETY and EMC REGULATIONS			
Safety Standards	Compliance to EN 62368		
Withstand Voltage	IN/OUT: 3.6kVAC		
Isolation Resistance	IN/OUT: 50MΩ/500VDC/25°C/70%		
EMC Emission	Compliance to EN55032		
EMC Immunity	Compliance to EN61000-4-2, -3, -4, -5		
Harmonic Current	Compliance to EN61000-3-3; EN61000-3-2		

OTHERS			
DC wire and plug	Wire: 22AWG*2C, length = 1500mm	Plug: 2.5/5.5mm	
Net Weight / Dimensions	67g / 56.0 x 28.0 x 42.0mm (L x W x H)		

MECHANICAL SPECIFICATION

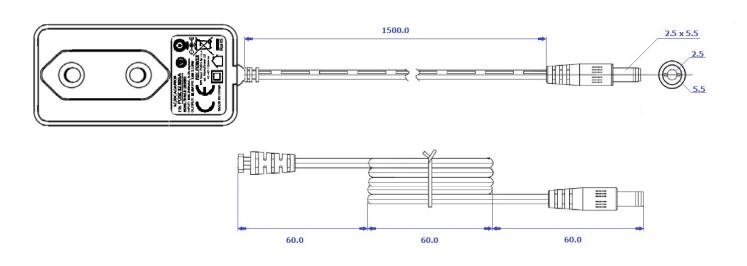






12V / 1A Wall mounted type AC/DC adaptor

MECHANICAL SPECIFICATION: DC wire and plug



MODEL	DC PLUG	X [mm]	Y [mm]	Polarity
POSC12100A	5.5x2.1	5.5	2.1	Center positive



12V / 1A Wall mounted type AC/DC adaptor

- 1. All parameters NOT specially mentioned are measured at 230VAC input, rated load and 25°C of ambient temperature.
- Air putatinests NOT specially mentioned are measured at 250VAL miput, rated roud and 25 C of uniform temperature.
 Ripple & noise are measured at 20MHz of bandwidth by using a 12" twisted pair-wire terminated with a 0.1μF i 47μF parallel capacitor.
 Tolerance includes set up tolerance, line regulation and load regulation.
 Setup and rise time is measured from 0 to 90% rated output voltage.

- 5. Power supply is considered as component not indented to apply by end-user. Power supply meets safety and EMC standards however the final equipment with power supply must be re-quality to comply with EMC Directives.