PIHER



MECHANICAL SPECIFICATIONS

-Mechanical rotation angle: $265^{\circ} \pm 5^{\circ}$ 240° ± 5° available upon request.

- Electrical rotation angle: $240^{\circ} \pm 20^{\circ}$ - Torque: 0.5 to 2.5 Ncm.

-Torque: 0.5 to 2.5 Ncm. (0.7 to 3.4 in-oz)

-Stop torque: > 10 Ncm. (>14 in-oz)
-Life*: Up to 100K cycles

* Others: check availability.

** Up to 85°C depending on application.

PT-15

15 mm Carbon Potentiometer

FEATURES

- Carbon resistive element.
- IP54 protection according to IEC 60529.
- Polyester substrate.
- Also upon request:
 - · Long life model for low cost control pot. applications
 - · Low torque option
 - Supplied in magazines for automatic insertion.
- Wiper positioned at initial, 50% or fully clockwise.
- Self extinguishable plastic UL 94V-0.
- Cut track option.
- · Special Tapers.
- · Mechanical detents.

ELECTRICAL SPECIFICATIONS

- Range of values*:

 $100\Omega \le Rn \le 5M\Omega$ (Decad. 1.0 - 2.0 - 2.2 - 2.5 -4.7 -5.0)

 $- Tolerance^*: \quad 100\Omega \le Rn \le 1M\Omega : \quad \dots \quad \pm 20\% \\ 1M\Omega \le Rn \le 5M\Omega : \quad \dots \quad \pm 30\%$

-Max. Voltage: 250 VDC (lin) 125 VDC (no lin)

Nominal Power 50°C (122°F) (see power rating curve)

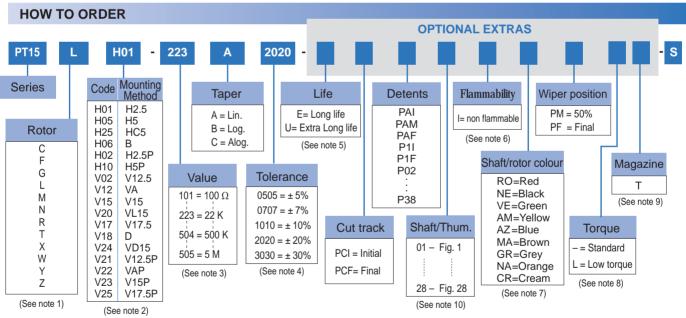
0.25 W (lin) 0.12 W (no lin)

-Taper*: (Log. & Alog. only Rn≥1K) Lin; Log; Alog.

- Residual resistance*: $\leq 0.5\%$ Rn (5 Ω min.)

- Equivalent Noise Resistance: $\leq 3\%$ Rn (3 Ω min.)

- Operating temperature**: $-25^{\circ}\text{C} + 70^{\circ}\text{C} (-13^{\circ}\text{F} + 158^{\circ}\text{F})$



NOTES:

- (1) "Z" adjustment only available on "H" versions. Standard colour for the "T" rotor: Orange.
- (2) Terminal styles: "P" are crimped terminals. V24 terminals material: brass. V=Vertical adjust; H=Horizontal Adjust
- (3) Value: Example: Code: $10 \quad 1 \quad 100 \quad \Omega$ Example: +7% Code: $07 \quad 05$ negative tolerance positive tolerance positive tolerance
- (4) Non standard tolerance: check availability.
- (5) Life Standard: 1K cycles.
 - Long life: 10K cycles.
 - Extra long life: 100K cycles (Only for low torque versions. To be studied case by case.)
- (6) Non flammable: housing, rotor and shaft. According to UL 94V-0
- (7) Colour shaft/rotor: Potentiometer without shaft: only rotor Cream colour only available in standard plastic.
- (8) Low torque: ≤ 1.5 Ncm. No detent option available for low torque models.
- (9) Magazines (35 pcs/mag): available for VA (12.5), V (12.5), V (12.5P), V (15), V15 (P) and H models. For more information please contact your nearest Piher supplier.
- (10) If you wish to use your own custom plastic shaft/knob/actuator please contact Piher for advice about compatible materials.

HOW TO ORDER CUSTOM DRAWING

PT-15 LH 01 + DRAWING NUMBER

(Max. 16 digits)

This way of ordering should be used for options which are not included in the "How to order" standard and optional extras.

STANDARD OPTIONS

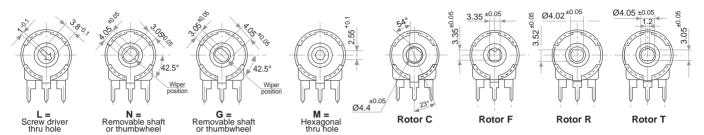
Cut track	No
Detents	None
Non flammable	No
Rotor colour	White
Shaft colour	Natural
Wiper position	
Torque	Standard
Terminals material	Steel
Life	1000 cycles

ROTORS


Wipers positioned at initial (without shaft)

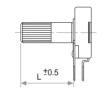
With shaft

Wipers positioned at 50% (without shaft

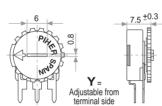





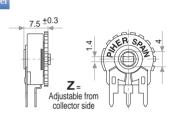




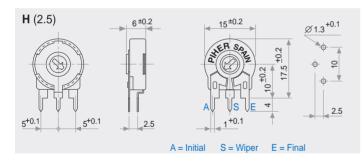
W = Adjustable from terminal side

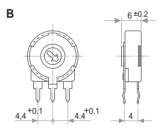


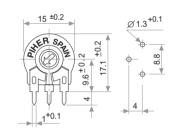


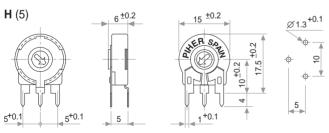


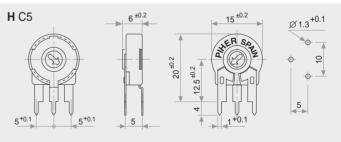
VERTICAL MOUNT - HORIZONTAL ADJUST

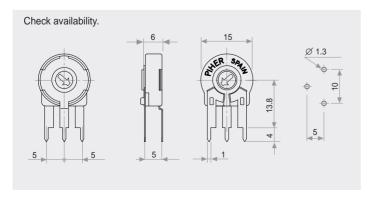








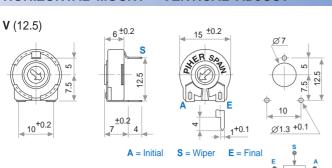


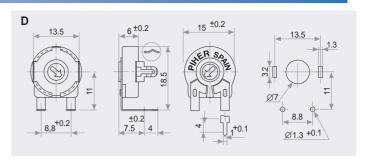


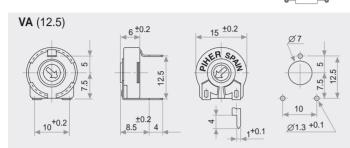


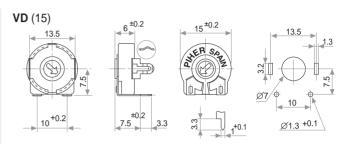
Download STEP files here: https://piher.net/piher/?p=916

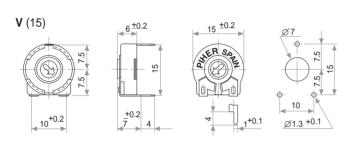
HORIZONTAL MOUNT - VERTICAL ADJUST

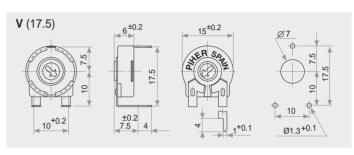


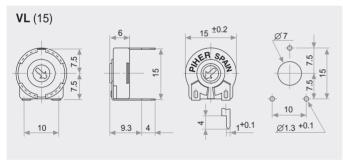


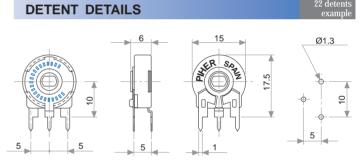




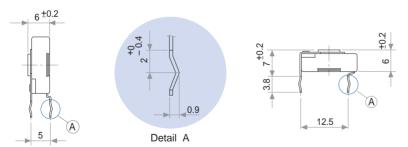


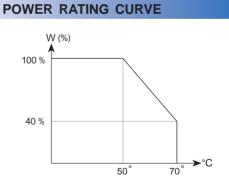






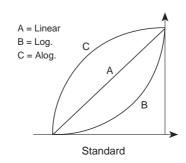
CRIMPED TERMINALS (DETAIL)

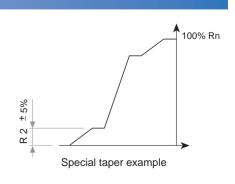




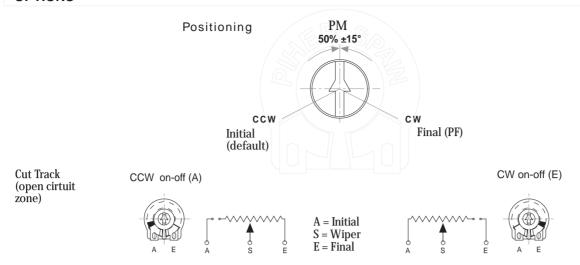
TAPERS

Please note terminals disposition when ordering non linear curves.





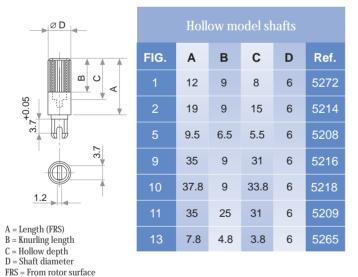
OPTIONS



TESTS VARIATIONS		
ELECTRICAL LIFE	1.000 h. @ 50°C; 0.25 W	±5 %
MECHANICAL LIFE (CYCLES)	1000 @ 10 CPM15 CPM	$\pm 3\%$ (Rn < 1 M Ω)
TEMPERATURE COEFFICIENT	−25°C; +70°C	±300 ppm (Rn <100 K)
THERMAL CYCLING	16 h. <i>@</i> 85°C; 2h. <i>@</i> −25°C	±2.5 %
DAMP HEAT	500 h. @ 40°C @ 95% HR	±5 %
VIBRATION (for each plane X,Y,Z)	2 h. @ 10 Hz 55 Hz.	±2 %

NOTE: Out of range values may not comply these results.

SHAFTS (for N, G and T rotor types, top view)



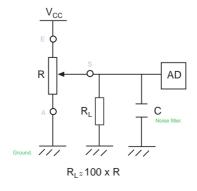
Ø D	
4.	
3.7	
5	

Solid model shafts				
FIG.	Α	В	D	Ref.
6	15	9	6	5219
7	16.8	9	6	5220
8	25.3	9	6	5207
12	46	5	6	5227

Slot (1 x 1.4) perpendicular to wiper position. Fig. 12 slot is on line with wiper position.

RECOMMENDED CONNECTIONS

Piher potentiometer's recommended connection circuit for a position sensor or control application. (voltage divider circuit electronic design).

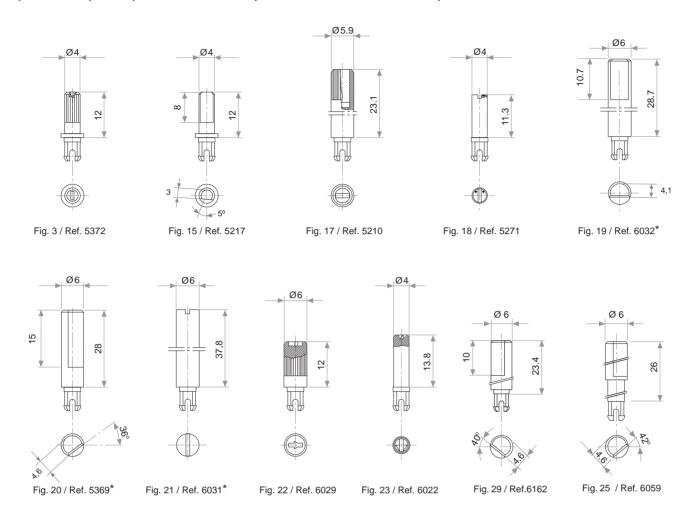


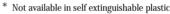
SHAFTS (for N, G and T rotor types, top view)

By default shafts, knobs & & thumweels are delivered unassembled.

Mounted shafts, knobs & thumbweels are delivered at random position. Positioning available, check availability.

If you wish to use your own plastic shaft/knob/actuator please contact Piher for advice about compatible materials.





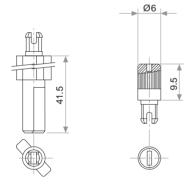


Fig. 27 / Ref. 5268*

Fig. 28 / Ref. 6055

THUMBWHEEL

By default shafts, knobs & & thumweels are delivered unassembled. Mounted shafts, knobs & thumbweels are delivered at random position. Custom positioning available. If you wish to use your own plastic shaft/knob/actuator please contact Piher for advice about compatible materials.

Fig. 4 / Ref. 5371

PACKAGING

Model	Units per box
Without shaft thumbwheel	400 (80 x 85 x 185 mm.)
With thumbwheel	200 (80 x 85 x 185 mm.)
With shaft	Contact Piher



www.piher.net -5-

DETENT CONFIGURATIONS EXAMPLES

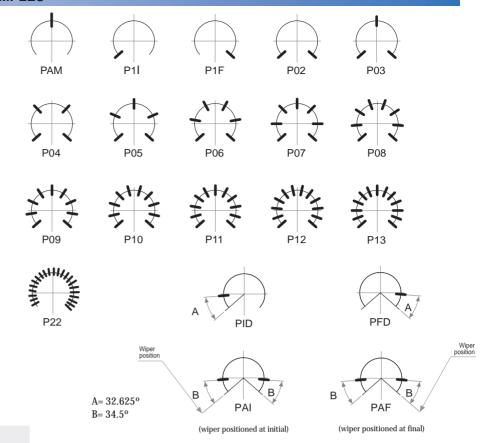
This innovative PT's with detents family has been specifically developed to allow the integration of otherwise large and expensive external mechanisms into the body of the potentiometer thus allowing a high range of configurations: special tapers, torque, tolerances, linearity, cut track, etc.

This detent (stop position) design not only adds a "click" sensation of position, but also offers enormous savings in both cost and space for any given application.

Strong and weak detents can be mixed as per customer's request.

Detent number and positions can be made or fitted to the customer needs or preferences.

Relative detent positions along the total mechanical travel. Unless otherwise specified the detents are evenly spaced (using the end points as reference)



NOTES FOR DETENTED VERSIONS:

- For the following mounting methods, the detents configurations will be studied individually case by case:
 - V02 & V21
 - V12 & V22 V18
- For more than 13 detents versions please contact your nearest PIHER authorised distributor.
- Standard mechanical life is 500 cycles.
- Long life versions are available under request and have the following characteristics at T
 - Potentiometers with 1 to 3 detents: up to 10K cycles
 - Potentiometers with 4 and more detents: up to 5K cycles

- Detent torque can vary from 1.2 to 2.5 times the standard potentiometer torque.
 - For all detents versions of more than 13 detents the detent torque will be 0.5 to 3.5 Ncm.
- Please consult your nearest Piher supplier if unique non-overlapping values at each detent position or LOG/ALOG tapers are required.
- Different output voltage values can be matched at each detent position (under request).

DETENTS WITH CONSTANT VALUE ZONES

PIHER's potentiometers may feature special stepped outputs or 'constant voltage zones' for the 6, 10 and 15mm product families.

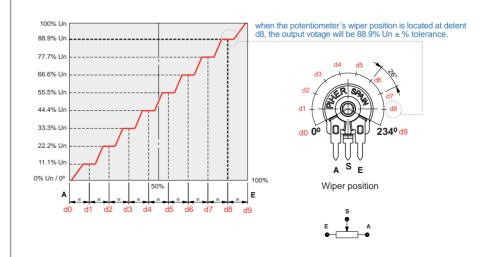
These constant voltage zones can be combined with PIHER's mechanical detents to provide exact alignment between the electrical output (flat areas) and the mechanical detent's positions. The result is a higher level of precision in controlling lighting, temperature, motor or other electronic control systems.

In addition to established catalogue detent configurations, we will design and manufacture any other configuration on our tried-and-tested carbon/cermet & THM/SMD potentiometer technology and processes.

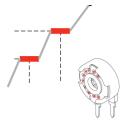
With its exacting control capabilities, our potentiometers series are well suited for many consumer, industrial and automotive applications such as ovens, ranges, dishwashers, lighting (dimmers), power hand tools, washing machines and HVAC systems.

Constant value zones can be combined with strategically located stops matching the flat areas of the output. If you require this feature, please, send us your requirements to sales@piher.net

10 stepped outputs version example:







Improved repeatability

By combining the constant value zones with the detents, engineers can align the same voltage values with each of the detent stops when rotating the control both forward and backward.

This provides clear mechanical positions that are not only repeatable, but perfectly aligned electrical outputs at each of the (detent) angles.

Piher's detents also prevent output values from changing due to vibration or accidental rotor movements, furthering reliable control consistency.

Design tip. Cost-effectiveness

Absolute encoders can easily be replaced connecting the potentiometer to the microprocessor's analogue input.

Main advantages

- ✓ Unique, non-overlapping values at each stop (detent position)
- ✓ Prevents output value change due to light vibration or accidental rotor micro-movements
- ✓ Fully customisable according to customer's needs
- ✓ Cost effective replacement for absolute encoders

Disclaimer

The product information in this catalogue is for reference purposes. Please consult for the most up to date and accurate design information.

Piher Sensors & Controls S.A., its affiliates, agents, and employees, and all persons acting on its or their behalf (collectively, "Piher"), disclaim any and all liability for any errors, inaccuracies or incompleteness contained herein or in any other disclosure relating to any product described herein.

Piher disclaims any and all liability arising out of the use or application of any product described herein or of any information provided herein to the maximum extent permitted by law. The product specifications do not expand or otherwise modify Piher's terms and conditions of sale, including but not limited to the warranty expressed therein, which apply to these products.

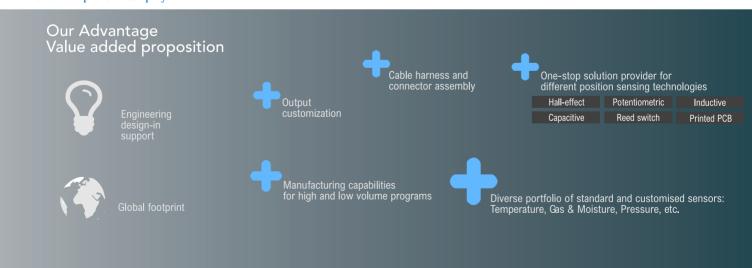
No licence, express or implied, by estoppel or otherwise, to any intellectual property rights is granted by this document or by any conduct of Piher.

The products shown herein are not designed for use in medical, life-saving, or life-sustaining applications unless otherwise expressly indicated. Customers using or selling Piher products not expressly indicated for use in such applications do so entirely at their own risk and agree to fully indemnify Piher for any damages arising or resulting from such use or sale. Please contact authorised Piher personnel to obtain written terms and conditions regarding products designed for such applications.

Product names and markings noted herein may be trademarks of their respective owners.

Information contained in and/or attached to this catalogue may be subject to export control regulations of the European Community, USA, or other countries. Each recipient of this document is responsible to ensure that usage and/or transfer of any information contained in this document complies with all relevant export control regulations. If you are in any doubt about the export control restrictions that apply to this information, please contact the sender immediately. For any Piher Exports, Note: All products / technologies are EAR99 Classified commodities. Exports from the United States are in accordance with the Export Administration Regulations. Diversion contrary to US law is prohibited.

Piher is an AmphenolTM company.



Note: All Piher products can be adapted to meet customer's requirements.

Due to continuous process improvement, specifications are subject to change without notice.

Please always use the latest updated datasheets and 3D models published at our website www.piher.net.









v17022

www.piher.net