Series AMEPR30D-AZ up to 2A | AC-DC LED driver





Models

Single output

FEATURES:

- AC-DC Constant current LED Driver
- Input range 90-264VAC/47-440Hz
- Active PFC with TRIAC dimmable²
- Operating temperature -20 to 80°C
- Total Harmonic Distortion < 20%
- 5 Year Limited Warranty

- Leading or Trailing Edge Triac
- IP67 Case
 - High Efficiency up to 87%
 - SCP, Over Load Protection



Model	Max Output	Output Voltage	No Load Output	Output	Input Voltage		iency ⁄₀)
	Power (W) ^①	Range (V)	Voltage (V max.)	Current (A)	(VAC/Hz)	115 vac	230 VAC
AMEPR30D-5070AZ +Suffix 2	35	36-50	64	0.7	90-264/47-440	82	85
AMEPR30D-4270AZ ^{+Suffix2}	29.4	32-42	54	0.7	90-264/47-440	84	87
AMEPR30D-3670AZ ^{+Suffix(2)}	25.2	24-36	52	0.7	90-264/47-440	83	84
AMEPR30D-36100AZ ^{+Suffix(2)}	36	24-36	52	1	90-264/47-440	83	84
AMEPR30D-24125AZ ^{+Suffix(2)}	30	12-24	34	1.25	90-264/47-440	82	84
AMEPR30D-24140AZ ^{+Suffix} ⁽²⁾	33.6	12-24	34	1.4	90-264/47-440	80	83
AMEPR30D-15200AZ ^{+Suffix(2)}	30	8-15	23	2	90-264/47-440	81	83

⁽¹⁾Exceeding the maximum output power will permanently damage the converter.

⁽²⁾Model Nomenclature for Ordering:

Add Suffix "-U"		Universal AC input 90-264VAC, (no TRIAC dimming option)	
	Add Suffix "-110"	AC input 90-135VAC, 115VAC typical value	
	Add Suffix "-220"	AC input 180-264VAC, 230VAC typical value	

NOTE: Aimtec limited warranty of 5 years is valid based on product operation at datasheet specifications at ambient temperature of 25°C, humidity<75%, nominal input voltage (115/230VAC) and at rated output load unless otherwise specified. See <u>http://www.aimtec.com/terms-sale</u>

AMEPR30D-AZ's AC/DC LED drivers have electrical safeguards designed within to protect it from conventional electrical abnormalities with the levels listed in the safety table. Applications for use within rural agricultural, heavy industrial, and other areas or regions which are prone to 'dirty' electrical conditions which would subject any of the above models to excessive voltages surges or spikes, may damage or cause early life failure of product. In this case consideration should be made by the end user to ensure that adequate line or mains surge suppression is installed in front of Aimtec device to ensure the longevity of the products. Failure to identify excessive line surges violations prior to installation may damage sensitive equipment permanently.

Input Specifications

Parameters	Conditions	Typical Maximum		Units
lawsels assume at 10ma (a ald at art)	115VAC	15		۸
Inrush current <2ms (cold start)	230VAC	30		A
Leakage current		0.25		mA
AC current	115VAC	500		mA
	230VAC	350		IIIA
Power Factor	115VAC		0.9	
Power Factor	230VAC		0.9	
External fuse	Recommended slow blow type		1	A
Start up time		200		ms

Output Specifications

Parameters	Conditions	Typical	Maximum	Units
Current accuracy		±7		%
Line regulation	LL-HL	±10		%
Load regulation	0-100% load	±7		%



up to 2A | AC-DC LED driver

Output Specifications (continued)

Parameters	Conditions	Typical	Maximum	Units
Ripple & Noise 3		3		V р-р
Hold-up time		1		ms
Minimum Load Voltage	See the models table			

^③ Ripple and Noise are measured at 20MHz bandwidth by using a 0.1µF (M/C) or (C/C) and 47µF (E/C) parallel capacitor.

Isolation Specifications

Parameters	Conditions	Typical	Maximum	Units
Tested I/O voltage	60sec		3000	VAC
Isolation Resistance		>1000		MΩ

General Specifications

Parameters	Conditions	Typical	Maximum	Units	
Switching frequency		65		KHz	
Over load protection		≥110		%	
Over voltage protection		≥110		%	
Short circuit protection		Auto recovery			
Over temperature protection		>105°C			
Operating temperature	With derating over 55°C	-20 to +80		°C	
Maximum case temperature			100	°C	
Storage temperature		-40 to +95		°C	
Temperature coefficient		±0.02		% / °C	
Cooling		Free air convection			
Humidity			95	% RH	
Case material		Plastic			
Wires	UL	UL1015 Input 18AWG*10CM/ Output 20 AWG * 10CM			
Weight	200 g			g	
Dimensions $(L \times H \times W)$	133x33x30mm (5.24 x 1.30 x 1.18 inch)				
MTBF	>400,000 hrs (MIL-HDBK-217F at +25°C)				

Environment Approval

Test	Parameters	Conditions
	Wave form	Half sine wave
	Acceleration amplitude	5gn
Shock	Bump duration	30 ms
-	Converter operation	Before and after test, body mounted (on chassis)
	Number of bumps	18 (3 in each direction for every axis)
	Test mode	Sweep sine, 10-100Hz, speed 0.05Hz/s
Vibration	Displacement	1 mm
	Acceleration	3g, 3 loops 30min one cycle, 3h total, every axis tested
	Converter operation	Before and after test, body mounted (on chassis)

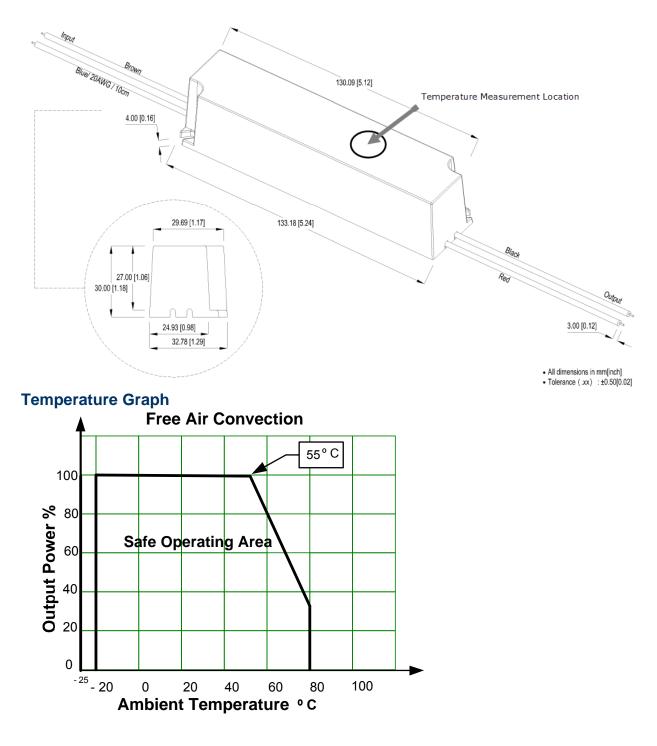
Safety Specifications

Parameters			
Agency approvals	cULus, CE, FCC		
	EN61347-1, EN61347-2-13, IEC62384, UL8750, UL60950-1, EN55015, EN55024, FCC Part 15 Subpart B, Class B, ANSI C63.4 :2003		
	Harmonic Current Emissions	IEC/EN 61000-3-2, Class C	
	Voltage fluctuations and flicker	IEC/EN 61000-3-3, (EN60555-3)	
	Electrostatic Discharge Immunity	IEC 61000-4-2 Level 3	
Standards	RF, Electromagnetic Field Immunity	IEC 61000-4-3 Level 2	
	Electrical Fast Transient/Burst Immunity	IEC 61000-4-4 Level 2	
	Surge Immunity	IEC 61000-4-5 Level 2	
	RF, Conducted Disturbance Immunity	IEC 61000-4-6 Level 2	
Power frequency Magnetic Field Immunity IEC 61000-4-8 Level 2		IEC 61000-4-8 Level 2	
	Voltage dips, Short Interruptions Immunity IEC 61000-4-11		



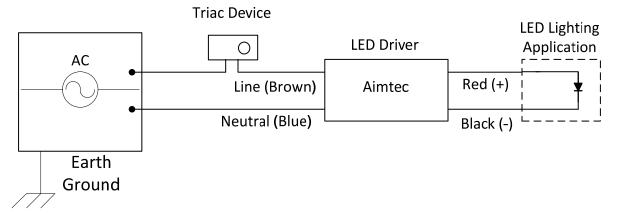


Dimensions





Triac Dimming Feature



Triac Dimming Notes:

A- The triac device can be installed on either Line or Neutral B- Aimtec LED drivers have been designed to function with a wide range of available Triac devices, however the following list of Triac devices have been tested.

- Company: LUTRON Series: SKYLARK Model: SF-10P-WH (input voltage: 120Vac) Model: SF-12P-277-WH (input voltage 277Vac)
- 2) Company LUTRON Series: DIVA Model: DVF-103P-WH (input voltage: 120Vac) Model: DVF-103P-277-WH (input voltage: 277Vac)
- 3) Company BERKER Model: 2867 10 (input voltage:230Vac)

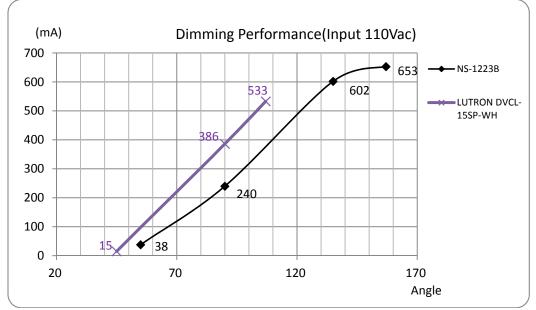
If the power voltage range is 90~135Vac, triac suggested use model SF-10P-WH or DVF-103P-WH.

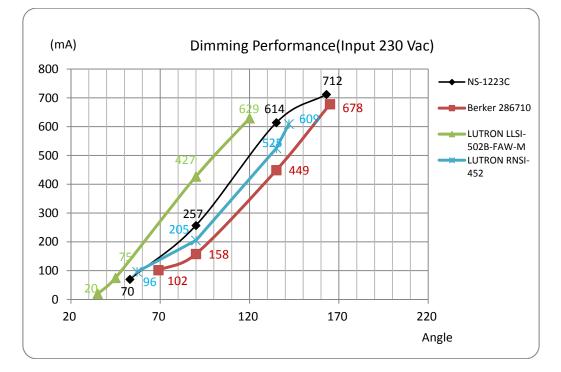
If the power voltage range is $180^{2}60$ Vac, triac suggested use model SF-12P-277-WH or DVF-103P-277-WH.



Triac Dimming Performance

AMEPR30D-3670AZ





Triac dimming performance is typical as with other models, for specific details on other model performance, please see the Aimtec Triac Dimming Application note at <u>www.aimtec.com</u>

NOTE: 1. Datasheets are updated as needed and as such, specifications are subject to change without notice. Once printed or downloaded, datasheets are no longer controlled by Aimtec; refer to www.aimtec.com for the most current product specifications. **2.** Product labels shown, including safety agency certifications on labels, may vary based on the date manufactured. **3.** Mechanical drawings and specifications are for reference only. **4.** All specifications are measured at an ambient temperature of 25°C, humidity<75%, nominal input voltage and at rated output load unless otherwise specified.**5.** Aimtec may not have conducted destructive testing or chemical analysis on all internal components and chemicals at the time of publishing this document. CAS numbers and other limited information are considered proprietary and may not be available for release. **5.** This product is not designed for use in critical life support systems, equipment used in hazardous environments, nuclear control systems or other such applications which necessitate specific safety and regulatory standards other the ones listed in this datasheet.