





FEATURES:

- SMD package
- Ultra Wide (4:1) input range
- 1500VDC isolation
- Continuous short circuit protection
- Operating temperature: -40°C to +85°C
- Regulated single output
- MTBF>1,000,000 hours
- RoHS compliant



Model	Input Voltage(V)	Output Voltage (V)	Output Current max(mA)	Isolation (VDC)	Efficiency (%)
AM2LW-2409S-NZ	9-36	9	167	1500	78

NOTE 1: Add suffix "TR" to a part number when ordering in tape and reel package

NOTE 2: Unless otherwise specified, all specifications in this datasheet are measured at an ambient temperature of 25°C, humidity<75%, nominal input voltage and at rated output load.

NOTE3: The model AM2LW-2409S-NZ is not recommended for new designs; For new design, please refer to AM3HW-2409S-NZ.

Input Specifications

Models: Single output

Parameters	Nominal	Typical	Maximum	Units
Voltage range	24	9-36		VDC
Absolute Maximum Rating	24		40	VDC
Peak Input Voltage time			100	ms

Isolation Specifications

Parameters	Conditions	Typical	Rated	Units
Tested I/O voltage	60 sec		1500	VDC
Resistance	At 500 Vdc	1000		MOhm
Capacitance	Input to Output	1000		pF

Output Specifications

Parameters	Conditions	Typical	Maximum	Units		
Voltage accuracy		±5		%		
Short Circuit protection		Continuous				
Short circuit restart		Auto-Recovery				
Line voltage regulation	From Low in to High In	±0.75		%		
Load voltage regulation (Single)	From 10% to 100% load	±1.5		%		
Temperature coefficient		±0.03		%/°C		
Ripple & Noise	20MHz Bandwidth	100		mV p-p		
Minimum Load Current*		10		% of Max		

^{*} Operation under 10% load will not damage the converter; however, not all specifications will be met.

General Specifications

Seneral Specifications					
Parameters	Conditions	Typical	Maximum	Units	
Switching frequency	100% load	550		KHz	
Operating temperature	-40 to +85			°C	
Storage temperature	-55	-55 to +125			
Maximum case temperature			100	°C	
Derating	Above 71°	2.9		%/°C	
Cooling	Free Air Convection				
Humidity			95	% RH	
Case material	Plastic (UL94-V0)				
Weight	5.2			g	
Dimensions (L x W x H)	0.94 x 0.54 x 0.32 inches 23.86 x 13.70 x 8.00mm				
MTBF	>1,000,000 hours(MIL-HDBK -217F, Ground Benign, t=+25°C)				
Maximum Soldering Temperature	1.5mm from case for 10 seconds		300	°C	

www.aimtec.com F 051e R8.G REV: 05/20/A Toll free: + 1 888 9 AIMTEC(924 6832)

North America only

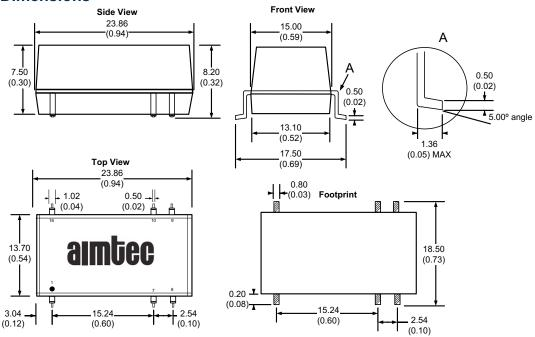


Pin Out Specifications

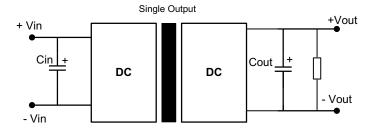
Pin	Single
1	- Vin
7	NC
8	NC
9	+Vout
10	- Vout
16	+ Vin

NC - not connected

Dimensions



Recommended Filter Circuit



All the AM2LW-Z Series have been tested with the above recommended test circuit. This series should be tested under load.

If it is necessary to further decrease the input/output ripple, the value of the filter capacitor can be increased; a capacitor with a low ESR should be used. Excessive filter capacitance can cause start up problems with the converter.

In general, the recommended capacitance values are:

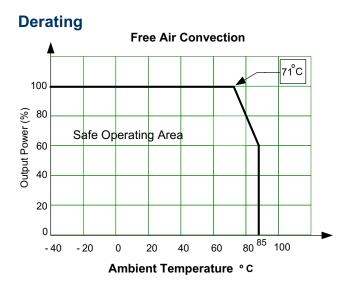
Cin: 10μF~47μF Cout: 10μF/100mA

Refer to table below for maximum capacitor values:



External Capacitor Value

Single Output Vout (VDC)	Cout (uF)
5	1000
12	470
15	330



NOTE: 1. Datasheets are updated as needed and as such, specifications are subject to change without notice. Once printed or downloaded, datasheets are no longer controlled by Aimtec; refer to www.aimtec.com for the most current product specifications. **2.** Product labels shown, including safety agency certifications on labels, may vary based on the date manufactured. **3.**Mechanical drawings and specifications are for reference only. **4.**All specifications are measured at an ambient temperature of 25°C, humidity<75%, nominal input voltage and at rated output load unless otherwise specified. **5.**Aimtec may not have conducted destructive testing or chemical analysis on all internal components and chemicals at the time of publishing this document. CAS numbers and other limited information are considered proprietary and may not be available for release. **6.** This product is not designed for use in critical life support systems, equipment used in hazardous environments, nuclear control systems or other such applications which necessitate specific safety and regulatory standards other the ones listed in this datasheet. **7.** Warranty is in accordance with Aimtec's standard Terms of Sale available at www.aimtec.com.

Toll free: + 1 888 9 AIMTEC(924 6832)

North America only

Tel: +1 514 620 2722 3 of 3