

# LED light bar OFBxx2835-03012LL - PRODUCT DATASHEET

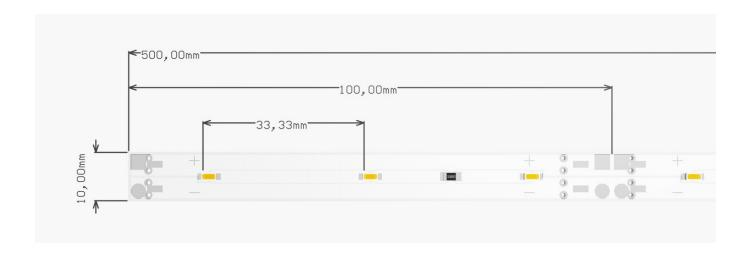
Powered by



Voltage:	12 V	
Power:	3.6 W/m	
Luminocity:	370 - 420 lm/m	
Qty LED:	30 LED/m	
Distance between LED:	33.3 mm	
Can be cut into section:	10 cm	

#### **Basic information**

- PL LINE PRODUCT- PROFESSIONAL LINE, HIGHEST QUALITY, LUMINOSITY AND DURABILITY
- PROFESSIONAL PCB MOUNTING, ONLY BRAND-NAME LED DIODES (OSRAM, CITIZEN, CREE ETC.)
- MODULES CAN BE SPLIT INTO 10 CM SECTIONS (3LED)
- MODULES CAN BE JOINED INTO LONGER STRINGS (MAXIMUM LENGHT OF LED SECTION WITH ONE POWER-SUPPLY POINT: 5M)



### **Technical parameters**

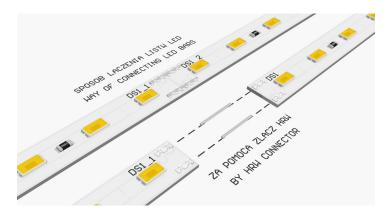
Voltage: Power: Luminocity:	420 lm/m							
	420 lm/m							
Luminocity:	420 lm/m			3.6 W/m				
		420 lm/m	410 lm/m	370 lm/m				
Qty LED:	30 LED/m							
Distance between LED:	33.3 mm							
Can be cut into section:	10 cm							
Power of single LED:	0.12 W							
A/m:	0.3 A/m							
Width:	10 mm							
Height:	3 mm							
Color temperature / Wavelenght scope :	5700 K	4000 K	3000 K	2700 K				
Beam angle:	120 °							
Color rendering index (Ra):	80 Ra	80 Ra	80 Ra	80 Ra				
Minimum operating temperature:	-25 °C							
Maximum Operating temperature:	60 °C							
Minimum storage temperature:	-40 °C							
Maximum storage temperature:	80 °C							
IP degree:	20 IP							

### Using

- UTILITY, DECORATIVE LIGHTING
- CEILING, WALL, NICHE, SHELF, PASSAGEWAYS BACKLIGHTING
- ADVERTISING (SIGNBOARDS): SHOP, MUSEUM, TARDE FAIRS EXPOSITIONS ETC.
- KITCHEN WORKTOPS LIGHTING




## **Connection diagram**




## **Typical application**







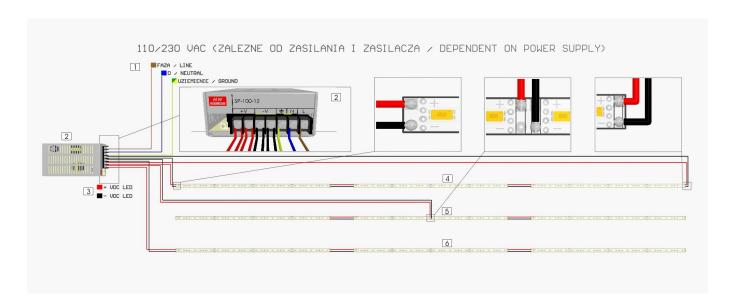


- Transparent cover
   LED bar
   Profile end cap
   Power supply wire
   Newer supplyconnectors
   Anodised profile
   Mounting bracket

- Frosted cover
   LED bar
   Anodised profile
   Profile end cap

- Frosted cover
   LED bar
   Built-up profile
   Drywall (plaster-, furniture- board etc.)

#### Installation



- 1. POWER SUPPLY INPUT 110/230 VAC (DEPENDING ON POWER SUPPLY AND ELECTRIC SUPPLY)
- BROWN WIRE L LINE
- BLUE WIRE 0 NEUTRAL N
- GREEN-YELLOW WIRE GROUND, PROTECTIVE EARTH
- 2. CONSTANT-VOLTAGE POWER SUPPLY
- 3. POWER SUPPLY LED OUTPUT
- RED WIRE V+ LED (PLUS)
- BLACK WIRE V- LED (MINUS)
- 4, 5, 6. WAYS OF CONNECTING LED BARS TO POWER SUPPLY:
- 4 TWO-SIDED POWER SUPPLY MAXIMUM CURRENT IS DEPENDENT ON DESIGN OF BAR AND THICKNESS OF BAR'S PATHS, AVERAGE ABOUT 5A (PLEASE REMEMBER ABOUT PROPER WIRE GAUGE)
- 5 MIDDLE-POINT POWER SUPPLY MAXIMUM CURRENT IS DEPENDENT ON DESIGN OF BAR AND THICKNESS OF BAR'S PATHS, AVERAGE ABOUT 5A (PLEASE REMEMBER ABOUT PROPER WIRE GAUGE)
- **5 ONE-SIDED POWER SUPPLY** MAXIMUM CURRENT IS DEPENDENT ON DESIGN OF BAR AND THICKNESS OF BAR'S PATHS, **AVERAGE ABOUT 3A** (PLEASE REMEMBER ABOUT PROPER WIRE GAUGE)

**EXAMPLE FROM PICTURE ABOVE:** 

MAXIMUM CURRENT WHEN POWERING THREE STRIPS OF LED BAR 4.5.6 = 5A + 5A + 3A = 13A,

AND THIS GIVES US A POWER OF:

 $P12V = (5A + 5A + 3A) \times 12V = 60W + 60W + 36W = 156W \text{ WHILE } 12 \text{ V DC}$ 

P24V = (5A + 5A + 3A) X 24V = 120W + 120W + 72W = 312W WHILE 24 V DC