Version: November 30, 2018



(PT-3528) Chip Ambient Light Sensor, RoHS Compliant

Web: www.token.com.tw

Email: rfq@token.com.tw

Token Electronics Industry Co., Ltd.

Taiwan: No.137, Sec. 1, Zhongxing Rd., Wugu District,

New Taipei City, Taiwan, R.O.C. 24872 Tel: +886 2981 0109 Fax: +886 2988 7487

China: 12F, Zhong Xing Industry Bld., Chuang Ye Road,

Nan Shan District, Shen Zhen City,

Guang Dong, China 518054

Tel: +86 755 26055363; Fax: +86 755 26055365



Product Introduction

Chip Ambient Light Sensor IC type for security lighting with near human Eye photopic response.

Features:

- Ambient light sensors mimic the human eye with peak wavelength 520nm and 550nm, anti-infrared interference.
- Fast response speed and stable performance, Good batch consistency, Small static current.

Applications:

- No cadmium, lead free and other harmful substances, compliant with EU RoHS standards.
- Suitable for all kinds of infrared light control, infrared radiation, infrared reflection,
- applicable to all types of light control lighting products: such as small night Lights, lawn lights, solar lamps.
- Suitable for all kinds of high illumination or visible light interference strong products, automatic adjustment background light:
- such as LCD, mobile phone, camera, computer camera, installation control machine.
- Control all kinds of optical control video control toys and All kinds of optical control infrared testing equipment.

Custom Design:

- For the convenience of installation in all kinds of products in any position, different sizes are available upon request.
- Provide bright current / dark current (bright resistance / dark resistance) for the most suitable product.

Chip ambient light sensors (ALS) will also be known as photodetector, illumination sensors, photo transistor, brightness sensors, optical sensors, or simply light sensors. The ALS signal may be used to instruct the keypad LED driver to reduce keypad backlighting minimizing as much as 30% from the power within the input standby power mode. Inside a mobile phone, the ALS enables automatic charge of display backlight brightness over an array of illumination conditions from the dark atmosphere to sunlight. This control significantly improves visibility and minimizes power consumption since LCD backlighting is able to take around 51% through the power within the input standby mode.



The (PT-IC-AC-3528-520) is a high-precision environment-friendly ambient light sensor. Optical IC with spectral response close to human eye sensitivity. A single chip on the photosensitive surface of the built-in current amplifier circuit is able to measure the visible light band. Compared with traditional visible light to near-infrared receiving silicon products, the light IC has a smaller output fluctuation. Parameters can be directly substituted for the most versatile Cds resistor, so this sensor can be used as an environmentally friendly substitute for cadmium sulfide resistor.

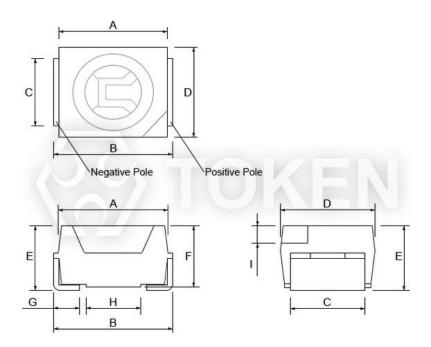
The (PT-IC-BC-3528-550) using high quality chip packaging and processing super-plated infrared filter membrane on chip surface, so this sensor can fully filter infrared interference. It is no need to add the casing and extra filter and effective filtering out the effect of light reflection due to infrared emission on security products. This chip IC features high precision and excellent consistency, high temperature performance, working in high temperature environment, and dark current stability. Please contact our sales or link to Token official website "Ambient-light-sensors" for more information.



Dimensions

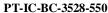
Dimensions & Configurations (Unit: mm) (PT-3528)

Part NO.	A (mm)	B (mm)	C (mm)	D (mm)	E (mm)	F (mm)	G (mm)	H (mm)	I (mm)
PT-IC-BC-3528-550	3.20 ± 0.1	3.50 ± 0.1	2.10 ± 0.1	2.80 ± 0.1	1.90 ± 0.05	1.81 ± 0.05	0.80 ± 0.2	1.50 ± 0.2	0.50 ± 0.1
PT-IC-AC-3528-520	3.20 ± 0.1	3.50 ± 0.1	2.10 ± 0.1	2.80 ± 0.1	1.90 ± 0.05	1.81 ± 0.05	0.80 ± 0.2	1.50 ± 0.2	0.50 ± 0.1



SMD IR Light Sensor (PT-3528) Dimensions







PT-IC-AC-3528-520

Taiwan Factory: +886 2 29810109 China Factory: +86 755 26055363

Page: 2/12



► Electro-Optical BC-550

Electro-Optical Characteristics (Ta=25°C) PT-IC-BC-3528-550

Parameter	Symbol	Condition	Min.	Typ.	Max.	Unit
Peak Wavelength	λ_{p}	\	-	550	-	nm
Spectral Response Bandwidth	λ	\	400	-	700	nm
Operating Voltage	V _{cc}	\	-	5	-	V
Photo Current	$I_{L(1)}$	$V_{cc}=5V$ $E_v=10Lux$	1.5	3	4.5	μΑ
	$I_{L(2)}$	$V_{cc}=5V$ $E_v=30Lux$	4.5	9	13.5	μΑ
	$I_{L(3)}$	$V_{cc}=5V$ $E_v=100Lux$	15	30	45	μΑ
Collector Dark Current	Collector Dark Current I _d		-	-	0.1	μΑ
IR Receiving Current I _{L(4)}		V_{cc} =5V/850nm IR LED E_e =1m W /cm 2	-	-	0.1	μΑ
Rise Time	Rise Time t_r $V_{cc}=5V$ $E_v=30Lux$		4.5			II.C
Fall Time	t_{f}	$RL=1000\Omega$	4.5	μs		

Electro-Optical Characteristics (Ta=25 ° C) PT-IC-BC-3528-550

Parameter	Symbol	Rating Value		Unit
Onorating Voltage	V	Min.	Max.	V
Operating Voltage	V_{cc}	1	10	V
Power Dissipation	P _c	70		m^{W}
Operating Temperature Range	T _{opr}	-25 ~ +85		$^{\circ}$ C
Storage Temperature	T_{stg}	-40 ~ +100		$^{\circ}$ C

Taiwan Factory: +886 2 29810109 China Factory: +86 755 26055363

Page: 3/12



► Electro-Optical AC-520

Electro-Optical Characteristics (Ta=25°C) PT-IC-AC-3528-520

Parameter	Symbol	Condition	Min.	Typ.	Max.	Unit	
Peak Wavelength	λ_{p}	\	-	520	-	nm	
Spectral Response Bandwidth	λ	\	400	-	-	nm	
Operating Voltage	V_{cc}	\	-	5	-	V	
Photo Current	$I_{L(1)}$	$V_{cc}=5V$ $E_v=10Lux$	7	13	18	μΑ	
	$I_{L(2)}$	$V_{cc}=5V$ $E_v=30Lux$	21	39	54	μΑ	
	$I_{L(3)}$	$V_{cc}=5V$ $E_v=100Lux$	70	130	180	μΑ	
Collector Dark Current	I_d	$V_{cc}=5V/85^{\circ}C$ $E_v=0Lux$	-	-	0.8	μΑ	
Rise Time	Rise Time t _r		4.5	μs			
Fall Time	$t_{ m f}$	$E_v=30Lux$ RL=1000 Ω		4.5			

Electro-Optical Characteristics (Ta=25°C) PT-IC-AC-3528-520

_				
Parameter	Symbol	Rating Value		Unit
Operating Voltage	V	Min. Max.		V
Operating Voltage	V_{cc}	1	10	V
Power Dissipation	P _c	70		m^{W}
Operating Temperature Range	T_{opr}	-25 ~ +85		$^{\circ}$ C
Storage Temperature	T_{stg}	-40 ~ +100		$^{\circ}$ C





Curve BC-550

Relative Spectral Sensitivity vs. Wavelength PT-IC-BC-3528-550

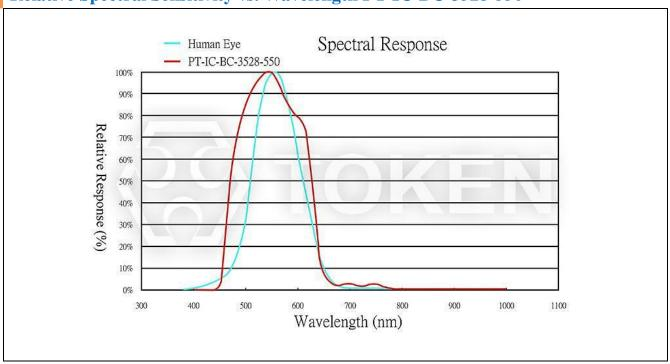
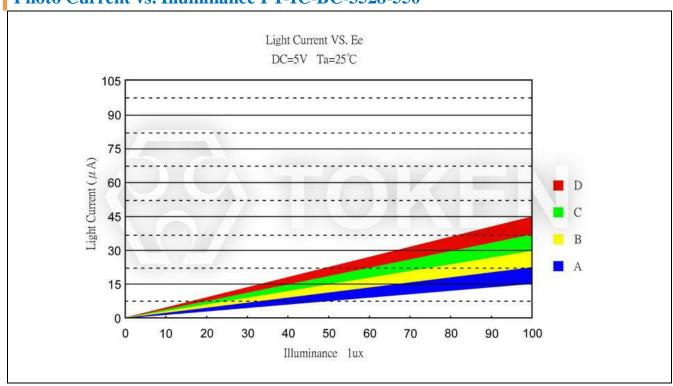


Photo Current vs. Illuminance PT-IC-BC-3528-550





Dark Current vs. Ambient Temperature PT-IC-BC-3528-550

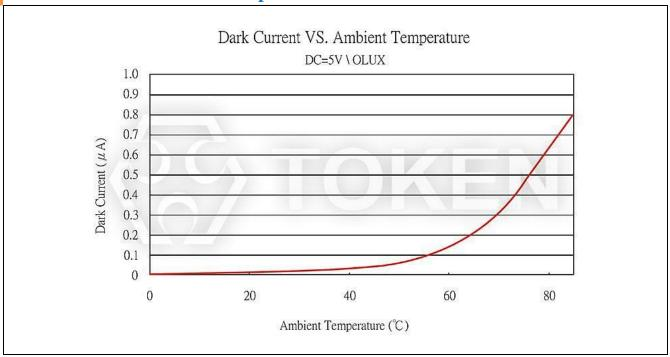
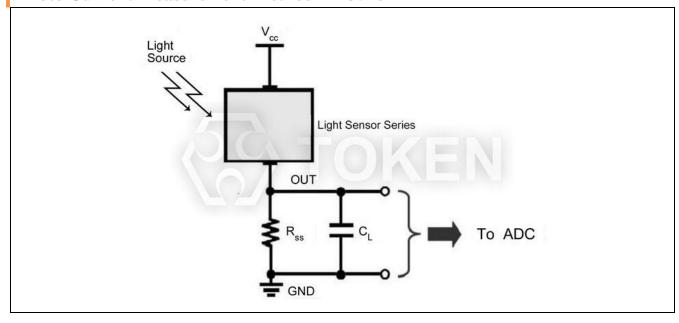


Photo Current Measurement Method PT-3528







Curve AC-520

Relative Spectral Sensitivity vs. Wavelength PT-IC-AC-3528-520

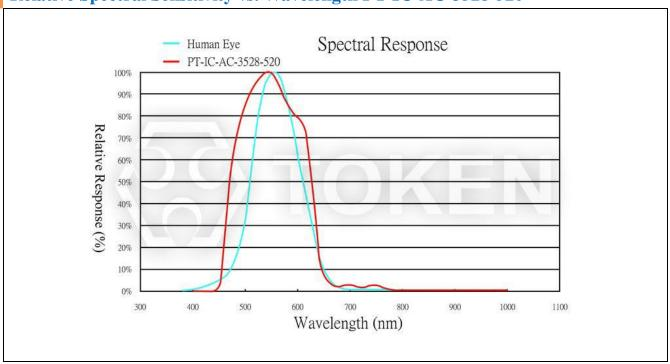
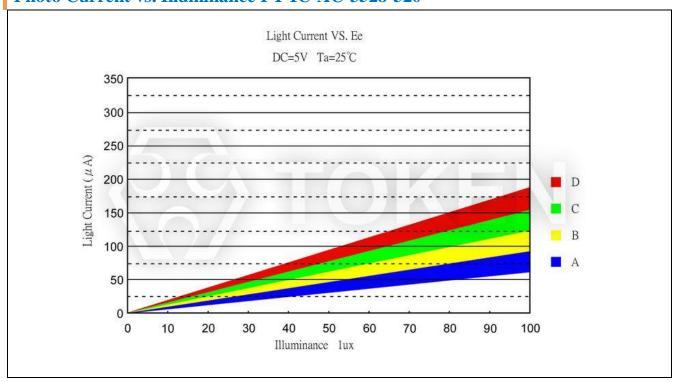


Photo Current vs. Illuminance PT-IC-AC-3528-520





Dark Current vs. Ambient Temperature PT-IC-AC-3528-520

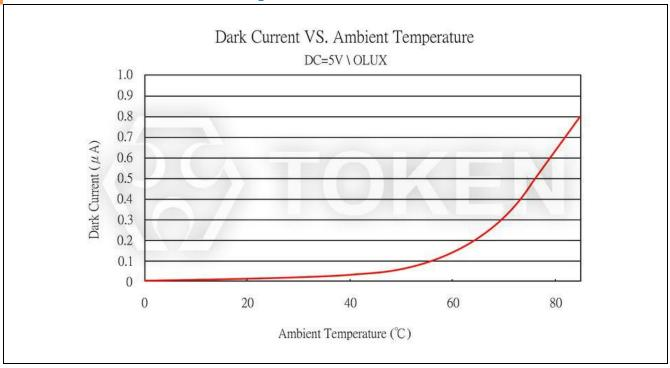
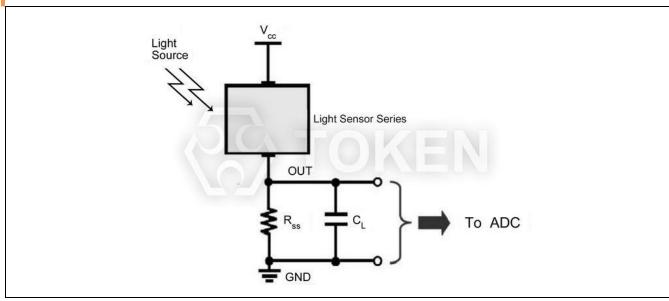


Photo Current Measurement Method PT-3528

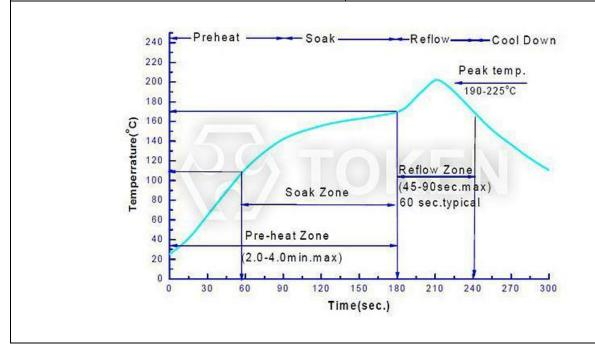




Reflow Chart

Recommended Reflow Chart (PT-3528)

Characteristic of Temperature Curve	Reference Settings
Average Heating Speed (Tsmax to Tp)	Max. 3°C / Sec
Preheating: Minimum Temperature	(Tsmin)
Preheating: Maximum Temperature (Tsmax)	150°C
Preheating: Time (tsmin to tsmax)	60 ~ 120 Sec
Reflow Temperature: Temperature (TL)	183°C
Period of Reflow: Time (TL)	60 ~ 150 Sec
Peaking Temperature (TP)	225°C
Within the Actual Peak Temperature (tp) 5°C	10 ~ 30 Sec
Cooling speed	Max. 6°C / Sec
25°C Time required to rise to peak temperature	Max. 6 minutes





Note

Storage:

- Without opening the original wrapper, the recommended storage environment is: 5° C ~ 30° C, Humidity less 85%.
- After opening the original wrapper, the recommended storage environment is: 5° C ~ 30 °C, Humidity less 60%.
- This product is humidity sensitive device. In order to avoid moisture absorption after unpackage, it is recommended that the opened packaging be stored in an airtight container with desiccant.
- After opening the package, the original should be used within 12 hours.
- If the desiccant fails or the device is exposed to air for more than 12 hours. Should be used for dehumidification treatment at 60°C / 24H.

Baking and dehumidification:

- Use instructions before soldering this product. After opening the original wrapper, product exposure and humid environment. Product may be damaged during soldering.
- Description of the storage: Products with exposure time exceeding the specified time must be baked according to the baking conditions listed below. The following downgrade table determines the maximum amount of time that this product can be exposed to the humidity and temperature conditions listed. (Unit: Day)

Townswature	Maximum Relative Humidity (%)									
Temperature	30%	40%	50%	60%	70%	80%	90%			
30°C	9	5	4	3	1	1	1			
25°C	12	7	5	4	2	1	1			
20°C	17	9	7	6	2	2	1			

- Baking conditions: No need to bake all the products. Baking is required only if the following criteria are met:
 - A: Products that have been removed from the original package;
 - B: Exposure to humid environments over time which list in Relative Humidity Table.;
 - C: Products that have not been soldered. Reflow soldering of parts within one hours after baking, or immediately store the part in a container of relative humidity less than 20%. The product should be baked in its original reel under 60°C for 24 hours. The exposure time of the products after this baking process is again determined by the moisture sensitivity table above.



The Right way to bake



Wrong baking style

Taiwan Factory: +886 2 29810109 China Factory: +86 755 26055363

Page: 10/12





Service life:

• It can be used for up to 100,000 hours at rated current and rated voltage.

Use and description of Humidity Monitor card:

- The card with "Humiditor" in the bag is the humidity monitor card.
- If there is no humidity in the bag, then the color in the black circle of the monitor card is blue as shown in Figure (1).
- If humidity card "20%" corresponds to the black circle showing the color is pink, then bake and dehumidification the product as shown in Figure (2).
- Humidity card indicates packaging bag humidity conditions.





Figure (1) Figure (2)

Taiwan Factory: +886 2 29810109 China Factory: +86 755 26055363

Page: 11/12





Order Codes

Order Codes (PT-3528)

PT	-	IC	-	BC		-	3528		-		550
Part Number		Chip Type		Lens Color		Ι		Dimensions		***	Peak
PT		IC		BC	BC Dark Blue		3528	3.5mm×		Wa	velength
					Water		3326	2.8mm		550	550 nm
				AC	Clear					520	520 nm