1. Scope of Application

These specifications are applied to the chip type LED lamp , model CLL600-0101A1-63KL1A1

2. Part code

CLL600-0101A1-63KL1A1 [1] [3] [4] [5] [6] [7]

[1]Series CLL: LED for general lighting

[2]

[2]Outline dimensions 600 : 2.0(L) x 0.8(W) x 0.9(H)

[3]Dies in series quantity 01 : 1

[4]Dies in parallel quantity 01 : 1

[5]Correlated color temperature 63 : 6300K

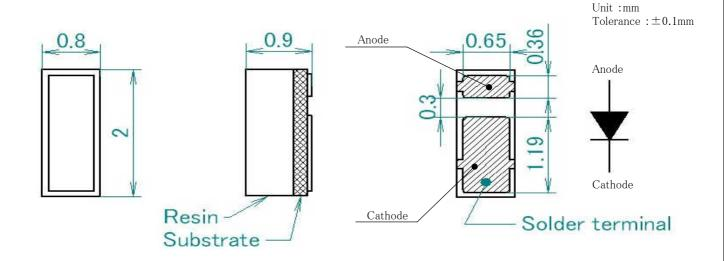
[6]Chromaticity range Κ : High efficiency

[7]CRI

L1: Ra Min 63 Type

Symbol	CITILED
Name	CLL600-0101A1-63KL1A1
CITIZEN	ELECTRONICS CO.,LTD. JAPAN

3. Outline drawing



4. Performance

(1) Absolute Maximum Rating

Parameter	Symbol	Raiting Value	Unit	
Power Dissipation	P _D	340	mW	
Forward Current	$I_{\rm F}$	100	mA	
Forward Pulse Current	$I_{\rm FP}$	120	mA	*1
Reverse Voltage	V_{R}	5	V	
Operating Temperature	T _{OP}	$-30 \sim +85$	С	
Storage Temperature	T_{ST}	$-40 \sim +100$	С	
Junction Temperature	Tj _{Max}	120	С	*2

*1 Forward Current : Duty<=1/10, Pulse Width<=10msec

*2 D.C. Current : Tj = Tc + Rj-c × P_D

 $\label{eq:pulse} \begin{array}{l} Pulse \ Current: Tj = Tc + Rj \cdot c \times Pw(Power \ Dissipation \ / \ One \cdot Pulse) \times Duty \\ *Ts: Solder \ terminal(Anode) temperature \end{array}$

Symbol	CITILED
Name	CLL600-0101A1-63KL1A1
CITIZEN	ELECTRONICS CO.,LTD. JAPAN

(2) Electro-optical Characteristics Ts=250						
Parameter	Symbol	Condition	Min.	Тур.	Max.	Unit
Forward Voltage	$V_{\rm F}$	I _F =80mA	2.9	3.2	3.5	V
Reverse Current	I _R	$V_R=5V$	-	-	100	μA
Thermal Resistance	$Rj \cdot s^{*1}$	Junction-solder	-	90	-	C/W
Luminous Flux	$\phi_{\rm V}$	I _F =80mA	20.7	27.6	34.5	lm
General Color Rendering Index	Ra	I _F =80mA	63	65	-	-

*1 Thermal Resistance : Junction - Solder terminal (Anode)

Ranking (Condition : $I_{\rm F} {=} 80 {\rm mA}$, Ts=25C)

Parameter	Symbol	Rank	Min.	Max.	Unit
		Q	2.9	3.1	
Forward Voltage	$V_{\rm F}$	R	3.1	3.3	V
		S	3.3	3.5	
		В	20.7	25.3	
Luminous Flux	φν	С	25.3	29.9	lm
		D	29.9	34.5	

Chromaticity coordinates (Condition : I_F =80mA , Ts=25C)

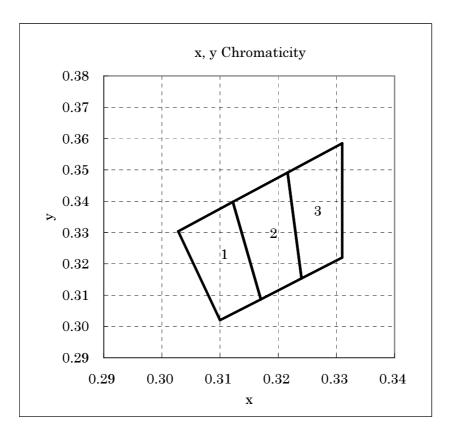
Color Rank	Х	У	Color Rank	Х	У
	0.303	0.330		0.312	0.340
1	0.312	0.340	2	0.322	0.349
1	0.317	0.309	2	0.324	0.315
	0.310	0.302		0.317	0.309

Color Rank	Х	у
	0.322	0.349
3	0.331	0.359
J	0.331	0.322
	0.324	0.315

*1 The tolerance of measurement at our tester is VF±3% , $\phi v\pm7\%$, Chromaticity(x,y)±0.01 delivered.

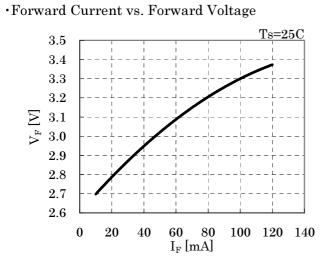
Except designation of a delivery proportion of each rank.

Symbol	CITILED		
Name	CLL600-0101A1-63KL1A1		
CITIZEN ELECTRONICS CO.,LTD. JAPAN			

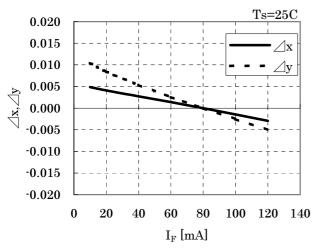


Symbol	CITILED
Name	CLL600-0101A1-63KL1A1
CITIZEN	I ELECTRONICS CO.,LTD. JAPAN

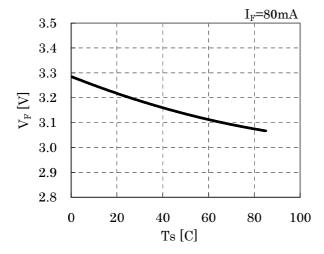
5. Characteristics

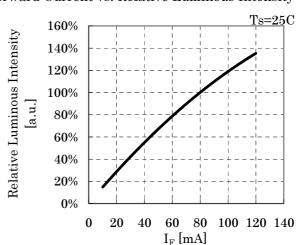


·Forward Current vs. Chromaticity Coordinate



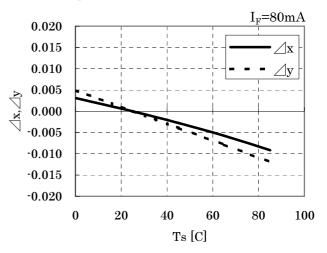
•Solder Temperature vs. Forward Voltage



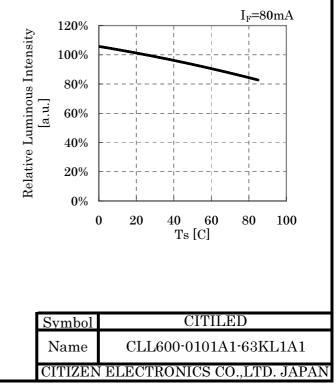


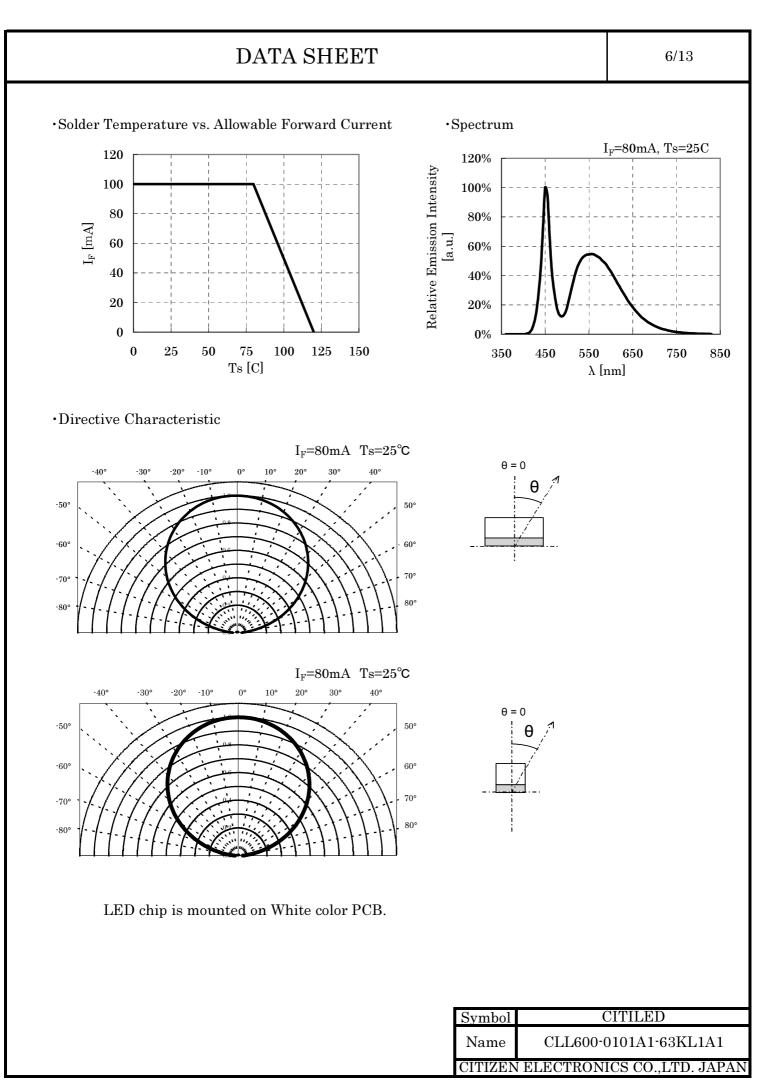
•Forward Current vs. Relative Luminous Intensity

·Solder Temperature vs. Chromaticity Coordinate



·Solder Temperature vs. Relative Luminous Intensity





Ref.CE-P1601 10/11

6. Reliability

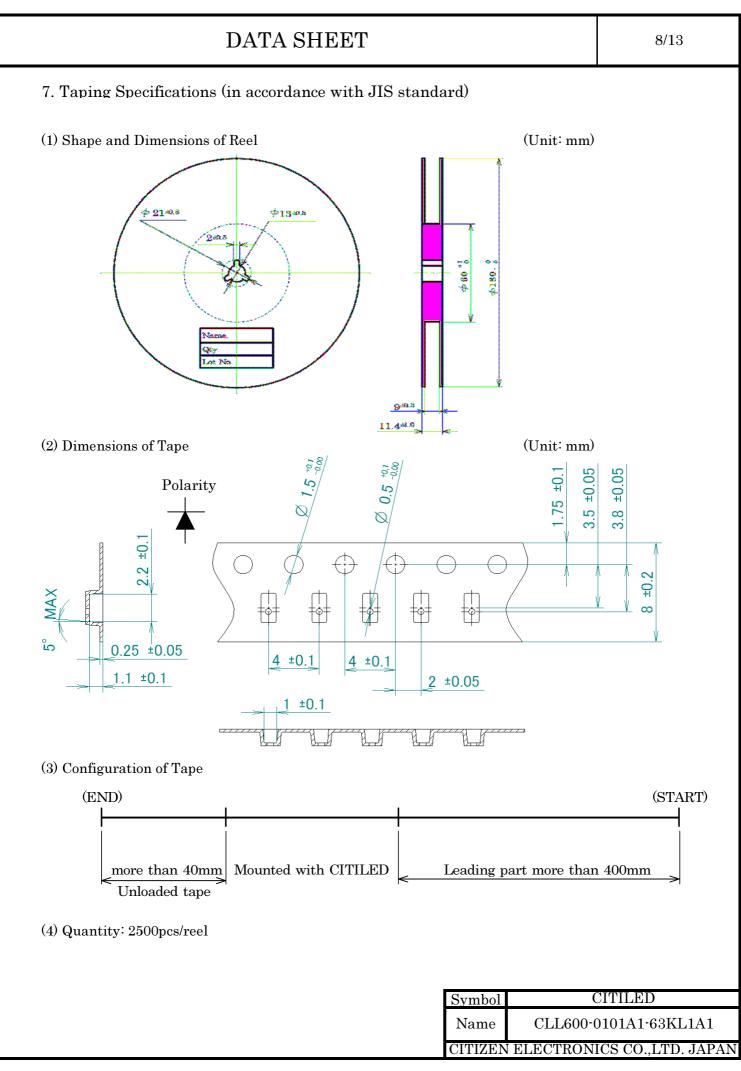
(1) Details of the tests

Test Item	Test Condition
Continuous Operation Test	Ta=60C, I_F =80mA , 1000 hours(with Al-fin)
Continuous Operation Test	Ta=80C, I_F =80mA , 1000 hours(with Al-fin)
Low Temperature Storage Test	Ta=-40C , 1000 hours
High Temperature Storage Test	Ta=100C, 1000 hours
Moisture-proof Test	Ta=60C, 90%RH, 1000 hours
Thermal Shock Test	Ta=-40C 30minutes~100C 30minuets, 100cycle

(2) Judgment Criteria of Failure for Reliability Test Ta				
Measuring Item	Symbol	Measuring Condition	Judgment Criteria for Failure	
Forward Voltage	$V_{\rm F}$	I _F =80mA	> U×1.2	
Reverse Current	I _R	$V_F = 5V$	> U×2	
Luminous Flux	φV	I _F =80mA	< S×0.7	

U defines the upper limit of the specified characteristics. S defines the initial value.

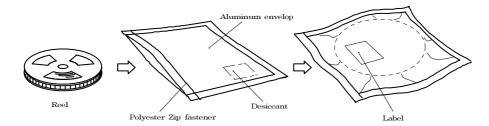
ĺ	Symbol	CITILED
	Name	CLL600-0101A1-63KL1A1
	CITIZEN	ELECTRONICS CO.,LTD. JAPAN



8. Packing Specifications

8-1. Moisture-proof Packing

To prevent moisture absorption during transportation and storage, reels are packed in aluminum envelopes which contain a desiccant with a humidity indicator.



8-2. Storage

To prevent moisture absorption, it is strongly recommended that reels (in bulk or taped) should be stored in the dry box (or the desiccator) with a desiccant as the appropriate storage place. If not, the following is recommended.

Temperature :5~30CHumidity :60%RH max.

The devices should be mounted as soon as possible after unpacking. If you store the unpacked reels, please store them in the dry box or seal them into the envelop again.

Symbol	CITILED
Name	CLL600-0101A1-63KL1A1
CITIZEN	ELECTRONICS CO.,LTD. JAPAN

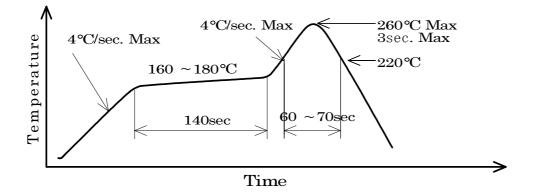
9. Precautions

- 9-1. Soldering
- (1) Lead free soldering

```
1) Following soldering paste is recommended
Melting temperature : 216 ~ 220C.
Composition : Sn 3.5Ag 0.75Cu
```

2) The temperature profile at the top surface of the parts is recommended as shown below.

3) It is requested that products should be handled after their temperature has dropped down to the normal room temperature



9-2. Washing

- (1) When washing after soldering is needed, following conditions are requested.
 - a) Washing solvent: Pure Water
 - b) Temperature, time: 50C or less \times 30 seconds max.

Symbol	CITILED
Name	CLL600-0101A1-63KL1A1
CITIZEN	ELECTRONICS CO.,LTD. JAPAN

9-3. Eye Safety

- The International Electrical Commission (IEC) published in 2006 IEC 62471
 "2006 Photobiological safety of lamps and lamp systems" which includes LEDs within its scope. When sorting single LEDs according to IEC 62471, most LEDs can be classified as belonging to either Exempt Group or Risk Group 1.
- Optical characteristics of LEDs such as radiant flux, spectrum and light distribution are factors that affect the risk group determination of the LED, and especially a high-power LED, that emits light containing blue wavelengths, may have properties equivalent to those of Risk Group 2.
- Great care should be taken when directly viewing an LED that is driven at high current, has multiple uses as a module or when focusing the light with optical instruments, as these actions may greatly increase the hazard to your eyes.
- In addition, LED sources that were included within the scope of IEC 60825-1 / Edition 1.2 "laser safety standard", published 2001 were removed from the scope of the IEC 60825-1 / Edition 2.0 revised 2007.
- However, keep in mind that some countries and regions have adopted standards based on the IEC laser safety standard IEC 60825-1:2001 which includes LEDs within its scope.

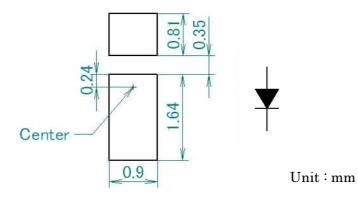
9-4. Other directions

- (1) It is requested to avoid any stress added to the resin portion while it is heated.
- (2) It is requested to avoid any friction by sharp metal nail etc. to the resin portion.
- (3) If the product might to be used under the following conditions, the customer must evaluate its appropriateness them. This product is not designed for use under the following conditions. in places where the product might:
 - get wet due to rain
 - suffer from damage caused by salt.
 - be exposed to corrosive gas such as Cl, H2S, NH3, SO2, Nox and so on.
 - be exposed to dust, fluid or oil.

Symbol	CITILED
Name	CLL600-0101A1-63KL1A1
CITIZEN	ELECTRONICS CO.,LTD. JAPAN

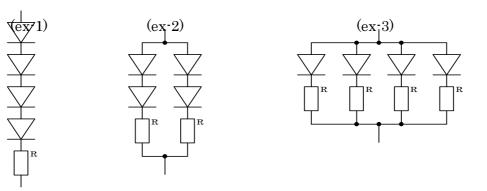
10. Designing precautions

- 1. The current limiting resistor should be placed in the circuit so that is driven within its rating. Also avoid reverse voltage (over-current) applied instantaneously when ON or OFF.
- 2. When pulse driving current is applied, average current consumption should be within the rating. Also avoid reverse voltage applied when put off.
- 3. Recommended soldering pattern
 - < For reflow soldering >



Mountability and solderability need to be optimized with actual conditions such as amount of solder, reflow temperature applied in the process.

- 4. When assembling the circuit board into the finished products, care must be taken to avoid the component parts from touching other parts.
- 5. When using multiple LEDs, it is required to connect a current limiting resistor on each path which the current flows to the LEDs.



6. Other

This product complies with RoHS directives.

Symbol	CITILED
Name	CLL600-0101A1-63KL1A1
CITIZEN ELECTRONICS CO., LTD. JAPAN	

- 11. Precautions with regard to product use
- 1. This document is provided for reference purposes only so that CITIZEN ELECTRONICS' products are used as intended. CITIZEN ELECTRONICS neither makes warranties or representations with respect to the accuracy or completeness of the information contained in this document nor grants any license to any intellectual property rights or any any other rights of CITIZEN ELECTRONICS or any third party with respect to the information in this document.
- 2. All information included in this document such as product data, diagrams, charts, is current as of the date this document is issued. Such information, however, is subject to change without any prior notice. Before purchasing or using any CITIZEN ELECTRONICS' products listed in this document, please confirm the latest product information with a CITIZEN ELECTRONICS' sales office, and formal specifications must be exchanged and signed by both parties prior to mass production.
- 3. CITIZEN ELECTRONICS has used reasonable care in compiling the information included in this document, but CITIZEN ELECTRONICS assumes no liability whatsoever for any damages incurred as a result of errors or omissions in the information included in this document.
- 4. Absent a written signed agreement, except as provided in the relevant terms and conditions of sale for product, and to the maximum extent allowable by law, CITIZEN ELECTRONICS assumes no liability whatsoever, including without limitation, indirect, consequential, special, or incidental damages or loss, including without limitation, loss of profits, loss of opportunities, business interruption and loss of data, and disclaims any and all express or implied warranties and conditions related to sale, use of product, or information, including warranties or conditions of merchantability, fitness for a particular purpose, accuracy of information, or no infringement.
- 5. Though CITIZEN ELECTRONICS works continually to improve products' quality and reliability, products can malfunction or fail. Customers are responsible for complying with safety standards and for providing adequate designs and safeguards to minimize risk and avoid situations in which a malfunction or failure of a product could cause loss of human life, bodily injury or damage to property, including data loss or corruption. In addition, customers are also responsible for determining the appropriateness of use of any information contained in this document such as application cases not only with evaluating by their own but also by the entire system. CITIZEN ELECTRONICS assumes no liability for customers' product design or applications.
- 6. Please contact CITIZEN ELECTRONICS' sales office if you have any questions regarding the information contained in this document, or if you have any other inquiries.

Symbol	CITILED
Name	CLL600-0101A1-63KL1A1
CITIZEN	ELECTRONICS CO.,LTD. JAPAN